

1440818

https://www.phoenixcontact.com/pc/products/1440818

Please be informed that the data shown in this PDF document is generated from our online catalog. Please find the complete data in the user documentation. Our general terms of use for downloads are valid.



Contact carrier, Universal, 5-position, Pin, straight, M12, coding: A, Front mounting, Square flange, Individual wires, cable length: 0.5 m, 0.34 mm<sup>2</sup>, TPE litz wire, Alternative product in accordance with RoHS II without Exemption 6c (Pb < 0.1 %) item no.: 1239712

### Your advantages

- · Convenient field assembly: device connectors for fast on-site mounting
- · Contact carriers that are designed for assembly or available with preassembled litz wires
- · Customer-specific assemblies and litz wire lengths available
- · Standard pin assignments for signal and power transmission with a uniform design-in design

### Commercial data

| Item number                          | 1440818            |
|--------------------------------------|--------------------|
| Packing unit                         | 1 pc               |
| Minimum order quantity               | 1 pc               |
| Product key                          | ABQCED             |
| Catalog page                         | Page 44 (C-2-2019) |
| GTIN                                 | 4046356533621      |
| Weight per piece (including packing) | 24.1 g             |
| Weight per piece (excluding packing) | 13.7 g             |
| Customs tariff number                | 85444290           |
| Country of origin                    | DE                 |



1440818

https://www.phoenixcontact.com/pc/products/1440818

#### Technical data

#### Notes

| _  |     |      |
|----|-----|------|
| Ge | ene | eral |

The electrical and mechanical data specified assume that the connector pair is correctly locked and mounted. If the connector is unlocked and if there is a danger of contamination, the connector must be sealed using a protective cap > IP54. Influences arising from litz wires, cables or PCB assembly must also be taken into consideration.

#### Safety note

#### Safety note

WARNING: The connectors may not be plugged in or disconnected under load. Ignoring the warning or improper use may damage persons and/or property.

- WARNING: Commission properly functioning products only.
   The products must be regularly inspected for damage.
   Decommission defective products immediately. Replace damaged products. Repairs are not possible.
- WARNING: Only electrically qualified personnel may install and operate the product. They must observe the following safety notes. The qualified personnel must be familiar with the basics of electrical engineering. They must be able to recognize and prevent danger. The relevant symbol on the packaging indicates that only personnel familiar with electrical engineering are allowed to install and operate the product.
- The products are suitable for applications in plant, controller, and electrical device engineering.
- When operating the connectors in outdoor applications, they must be separately protected against environmental influences.
- Assembled products may not be manipulated or improperly opened.
- Only use mating connectors that are specified in the technical data of the standards listed (e.g. the ones listed in the product accessories online at phoenixcontact.com/products).
- When using the product in direct connection with third-party manufacturers, the user is responsible.
- For operating voltages > 50 V AC, conductive connector housings must be grounded
- Ensure that when laying the cable, the tensile load on the connectors does not exceed the upper limit specified in the standards.
- Observe the corresponding technical data. You will find information:
- o On the product
- o On the packing label
- o In the supplied documentation
- o Online at phoenixcontact.com/products under the product
- Only use tools recommended by Phoenix Contact
- Use a protective cap to protect connectors that are not in use. The suitable accessories are available online in the accessory section of the product at phoenixcontact.com/products
- Ensure that the protective or functional ground has been properly connected.



1440818

https://www.phoenixcontact.com/pc/products/1440818

|  | <ul> <li>VDE 0100/1.97 § 411.1.3.2 and DIN EN 60 204/11.98 § 14.1.3<br/>are applicable when combining several circuits in a cable and/or<br/>connector</li> </ul>  |
|--|--|
|  | <ul> <li>The connector warms up in normal operation. Depending on the<br/>ambient conditions, the surface of the connector can continue to<br/>warm up. In this case, the user is responsible for posting<br/>warnings (e.g. DIN EN ISO 13732-1:2008-12).</li> </ul> |
| Product properties                     |  |
| Product type                           | Contact insert   |
| Application                            | Signal   |
| Sensor type                            | Universal  |
| Number of positions                    | 5  |
| No. of cable outlets                   | 1  |
| Shielded                               | no   |
| Coding                                 | A  |
| Thread type                            | M12  |
| Insulation characteristics             |  |
| Overvoltage category                   | II II  |
| Degree of pollution                    | 3  |
| Electrical properties                  |  |
| Rated surge voltage                    | 1.5 kV   |
| Contact resistance                     | ≤ 3 mΩ   |
| Insulation resistance                  | ≥ 100 MΩ   |
| Nominal voltage U <sub>N</sub>         | 60 V AC  |
|  | 60 V DC  |
| Nominal current I <sub>N</sub>         | 4 A  |
| Transmission medium                    | Copper   |
| Max. conductor resistance              | 57.6 mΩ/m  |
| Connection data                        |  |
| Connection method                      | Individual wires   |
| nterfaces                              |  |
| Signal type/category                   | Universal  |
| Signaling                              |  |
| Status display                         | No   |
| Status display present                 | No   |
| Material specifications                |  |
| Flammability rating according to UL 94 | V0   |
| Contact material                       | CuZn   |
| Contact surface material               | Au   |
| Contact carrier material               | PA 6.6   |



1440818

https://www.phoenixcontact.com/pc/products/1440818

| Conductor material | Tin-plated Cu litz wires |  |
|--------------------|--------------------------|--|
| Connection 1       |                          |  |
| Connection         |                          |  |
| Head design        | Pin                      |  |
| Head cable outlet  | straight                 |  |
| Head thread type   | M12                      |  |

Α

### Cable/line

Coding

| 0.5   |
|---|
| 0.5 m                                       |
| TPE litz wire                               |
| Universal                                   |
| 1.2 mm ±0.07 mm                             |
| black, brown,blue, white, gray              |
| 0.34 mm²                                    |
| Tin-plated Cu litz wires                    |
| 7x 0.25 mm                                  |
| 22  |
| TPE   |
| 0.21 mm (Core insulation)                   |
| 300 V                                       |
| 3000 V AC                                   |
| ≤ 57.6 mΩ/m                                 |
| ≥ 20 MΩ*km                                  |
| -40 °C 85 °C (cable, fixed installation)    |
| -25 °C 85 °C (Cable, flexible installation) |
|   |

### Environmental and real-life conditions

#### Ambient conditions

| Degree of protection            | IP67  |
|---------------------------------|---|
|                                 | IP67  |
| Ambient temperature (operation) | -25 °C 85 °C (Plug / socket)                |
|                                 | -40 °C 85 °C (without mechanical actuation) |
|                                 | -25 °C 85 °C (Cable, flexible installation) |
|                                 | -40 °C 85 °C (cable, fixed installation)    |

### Standards and regulations

#### M12

| IVITZ                    |                 |
|--------------------------|-----------------|
| Standard designation     | M12 connector   |
| Standards/specifications | IEC 61076-2-101 |

### Mounting



1440818

https://www.phoenixcontact.com/pc/products/1440818

| Mounting type         | Front mounting Square flange 25 mm side length |
|-----------------------|--|
| Assembly instructions | 25 mm side length                              |




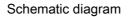
1440818

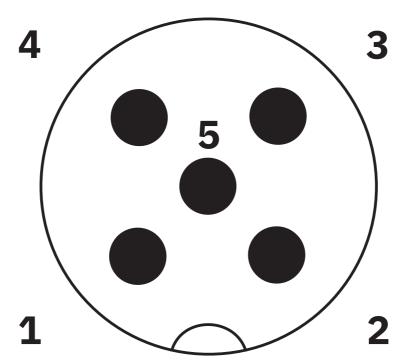
https://www.phoenixcontact.com/pc/products/1440818

## **Drawings**







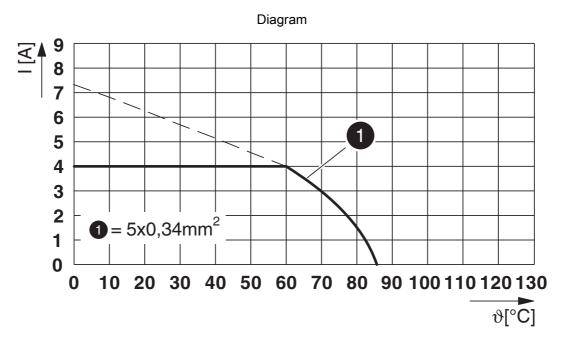


Pin assignment M12 male connector, 5-pos., A-coded, male side



1440818

https://www.phoenixcontact.com/pc/products/1440818



I = current strength, T = ambient temperature



1440818

https://www.phoenixcontact.com/pc/products/1440818

## Classifications

### **ECLASS**

|        | ECLASS-11.0 | 27440223 |  |
|--------|-------------|----------|--|
|        | ECLASS-13.0 | 27440223 |  |
|        |             |          |  |
| ETIM   |             |          |  |
|        | ETIM 9.0    | EC003557 |  |
| UNSPSC |             |          |  |
|        | UNSPSC 21.0 | 39121400 |  |



1440818

https://www.phoenixcontact.com/pc/products/1440818

## Environmental product compliance

| REACh SVHC | Lead 7439-92-1   |
|------------|--|
|            |  |
| China RoHS | Environmentally Friendly Use Period = 50 years   |
|            | For information on hazardous substances, refer to the manufacturer's declaration available under "Downloads" |

Phoenix Contact 2024 © - all rights reserved https://www.phoenixcontact.com

PHOENIX CONTACT GmbH & Co. KG Flachsmarktstraße 8 D-32825 Blomberg +49 (0) 5235-3 00 info@phoenixcontact.com