

1446375

https://www.phoenixcontact.com/us/products/1446375

Please be informed that the data shown in this PDF document is generated from our online catalog. Please find the complete data in the user documentation. Our general terms of use for downloads are valid.



Device connector front mounting, Universal, 5-position, Socket, straight, M12-SPEEDCON, coding: A, on free cable end, Front mounting, M16 x 1.5, Individual wires, cable length: 2 m, 0.34 mm², TPE litz wire, Alternative product in accordance with RoHS II without Exemption 6c (Pb < 0.1 %) item no.: 1239791

Your advantages

- · Preassembled with litz wires for immediate use
- · Customer-specific assemblies and litz wire lengths available
- · Sealed on the litz wire side for optimum leak-tightness
- All standard pin assignments and codings for signal, data, and power transmission with a uniform design-in design
- · For high transmission safety: shield connection to the housing with optional EMC nut
- · SPEEDCON fast locking system reduces cabling times

Commercial data

Item number	1446375
Packing unit	1 pc
Minimum order quantity	1 pc
Sales key	AB24
Product key	ABQCFB
GTIN	4046356628471
Weight per piece (including packing)	69.8 g
Weight per piece (excluding packing)	59.5 g
Customs tariff number	85444290
Country of origin	DE



1446375

https://www.phoenixcontact.com/us/products/1446375

Technical data

Notes

Notes on operation	The electrical and mechanical data specified assume that the connector pair is correctly locked and mounted. If the connector is unlocked and if there is a danger of contamination, the connector must be sealed using a protective cap > IP54. Influences arising from litz wires, cables or PCB assembly must also be taken into consideration.
Order information:	Lock nut is included in the scope of delivery
General	Contact connection method: Crimp connection

Safety note

Safety note

WARNING: The connectors may not be plugged in or disconnected under load. Ignoring the warning or improper use may damage persons and/or property.

- WARNING: Commission properly functioning products only.
 The products must be regularly inspected for damage.
 Decommission defective products immediately. Replace damaged products. Repairs are not possible.
- WARNING: Only electrically qualified personnel may install and operate the product. They must observe the following safety notes. The qualified personnel must be familiar with the basics of electrical engineering. They must be able to recognize and prevent danger. The relevant symbol on the packaging indicates that only personnel familiar with electrical engineering are allowed to install and operate the product.
- The products are suitable for applications in plant, controller, and electrical device engineering.
- When operating the connectors in outdoor applications, they must be separately protected against environmental influences.
- Assembled products may not be manipulated or improperly opened.
- Only use mating connectors that are specified in the technical data of the standards listed (e.g. the ones listed in the product accessories online at phoenixcontact.com/products).
- When using the product in direct connection with third-party manufacturers, the user is responsible.
- For operating voltages > 50 V AC, conductive connector housings must be grounded
- Ensure that when laying the cable, the tensile load on the connectors does not exceed the upper limit specified in the standards.
- Observe the corresponding technical data. You will find information:
- o On the product
- o On the packing label
- o In the supplied documentation
- o Online at phoenixcontact.com/products under the product
- Only use tools recommended by Phoenix Contact
- Use a protective cap to protect connectors that are not in use.



1446375

https://www.phoenixcontact.com/us/products/1446375

	The suitable accessories are available online in the accessory section of the product at phoenixcontact.com/products
	 Ensure that the protective or functional ground has been properly connected.
	 VDE 0100/1.97 § 411.1.3.2 and DIN EN 60 204/11.98 § 14.1.3 are applicable when combining several circuits in a cable and/or connector
	 The connector warms up in normal operation. Depending on the ambient conditions, the surface of the connector can continue to warm up. In this case, the user is responsible for posting warnings (e.g. DIN EN ISO 13732-1:2008-12).
Mounting	
Mounting type	Front mounting M16 x 1.5 With locking nut
Assembly instructions	With locking nut
Draduat proportion	
Product properties	
Product type	Circular connectors (device side)
Application	Signal
Sensor type	Universal
Number of positions	5
No. of cable outlets	1
Shielded	no
Coding	A
Thread type	M12
Insulation characteristics	
Overvoltage category	II
Degree of pollution	3
Material specifications	
Flammability rating according to UL 94	V0
Seal material	NBR
Material of grip body	Zinc die-cast, nickel-plated
Contact material	CuZn
Contact surface material	Ni/Au
Contact carrier material	PA 6.6
Material for screw connection	Zinc die-cast, nickel-plated
Conductor material	Tin-plated Cu litz wires
Electrical properties	
Rated surge voltage	1.5 kV AC
Contact resistance	1.5 kV AC ≤ 3 mΩ
Insulation resistance	
	≥ 100 MΩ 60 V (AC)
Nominal voltage U _N	
	60 V (DC)



1446375

https://www.phoenixcontact.com/us/products/1446375

Nominal current I _N	4 A
Max. conductor resistance	57.6 mΩ/m

Connection data

Conductor connection

Connection method	Individual wires	
Contact connection type	Socket	
Conductor cross section	0.34 mm²	
Tightening torque	3 Nm 4 Nm (Installation-side)	

Mechanical properties

Mechanical data

Insertion/withdrawal cycles	> 100
-----------------------------	-------

Connector

Connection 1

Head design	Socket
Head cable outlet	straight
Head thread type	M12
Head locking type	SPEEDCON
Coding	A

Connection 2

Cable/line

Cable length	2 m	
Cable type	TPE litz wire	
Signal type/category	Universal	
Wire diameter incl. insulation	1.2 mm ±0.07 mm	
Single wire, color	black, brown,blue, white, gray	
Cable cross section	0.34 mm²	
Conductor material	Tin-plated Cu litz wires	
Conductor structure signal line	7x 0.25 mm	
AWG signal line	22	
Material wire insulation	TPE	
Thickness, insulation	0.21 mm	
Nominal voltage, cable	300 V	
Test voltage, cable	2000 V AC	
Cable resistance	≤ 57.6 mΩ/m	
Cable insulation resistance	≥ 20 MΩ*km	
Ambient temperature (operation)	-40 °C 85 °C (cable, fixed installation)	



1446375

https://www.phoenixcontact.com/us/products/1446375

Standards/specifications

	-25 °C 85 °C (Cable, flexible installation)
Environmental and real-life conditions	
Ambient conditions	
Degree of protection	IP67
	IP67
Ambient temperature (operation)	-25 °C 85 °C (Plug / socket)
	-40 °C 85 °C (without mechanical actuation)
	-25 °C 85 °C (Cable, flexible installation)
	-40 °C 85 °C (cable, fixed installation)
Standards and regulations	
M12	
Standard designation	M12 connector

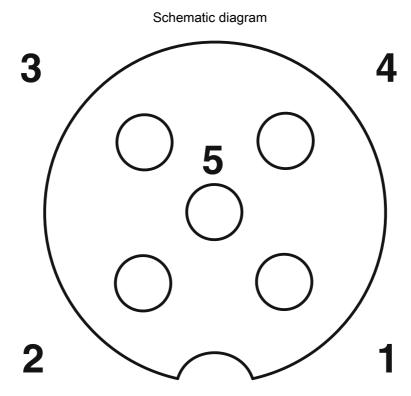
IEC 61076-2-101



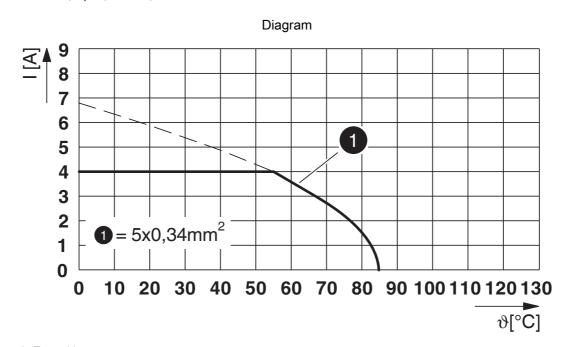
1446375

https://www.phoenixcontact.com/us/products/1446375

Drawings



Pin assignment M12 socket, 5-pos., A-coded, socket side view

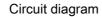


I = current strength, T = ambient temperature



1446375

https://www.phoenixcontact.com/us/products/1446375







1446375

https://www.phoenixcontact.com/us/products/1446375

Approvals

To download certificates, visit the product detail page: https://www.phoenixcontact.com/us/products/1446375

UL Recognized Approval ID: E118976-20100522					
		Nominal voltage U _N	Nominal current I _N	Cross section AWG	Cross section mm ²
		60 V	4 A	22 - 22	-

c 911 us	CULus Recognized Approval ID: E221474-20140616					
		Nominal voltage U_N	Nominal current I _N	Cross section AWG	Cross section mm ²	
		60 V	4 A	22 - 20	-	



1446375

https://www.phoenixcontact.com/us/products/1446375

Classifications

ECLASS

	ECLASS-11.0	27440102			
	ECLASS-12.0	27440116			
	ECLASS-13.0	27440116			
ETIM					
	ETIM 9.0	EC002635			
UNSPSC					
	UNSPSC 21.0	39121400			



1446375

https://www.phoenixcontact.com/us/products/1446375

Environmental product compliance

EU RoHS

Fulfills EU RoHS substance requirements	Yes	
Exemption	6(c)	
China RoHS		
Environment friendly use period (EFUP)	EFUP-50	
	An article-related China RoHS declaration table can be found in the download area for the respective article under "Manufacturer declaration". For all articles with EFUP-E, no China RoHS declaration table issued and required.	
EU REACH SVHC		
REACH candidate substance (CAS No.)	Lead(CAS: 7439-92-1)	
SCIP	8f332ba3-006c-4d3c-85df-52ea01273782	



1446375

https://www.phoenixcontact.com/us/products/1446375

Accessories

SACC-E-MU-M16 - Flat nut

1504097

https://www.phoenixcontact.com/us/products/1504097

Flat nut, Screw mounting, M16 x 1.5, Alternative product in accordance with RoHS II without Exemption 6c (Pb < 0.1 %) item no.: 1239863



SACC-M16-SEAL CLM - Flat gasket

1430394

https://www.phoenixcontact.com/us/products/1430394

M16 flat gasket for M12 flush-type connectors with M16 fastening thread





1446375

https://www.phoenixcontact.com/us/products/1446375

PROT-M12 - Screw plug

1680539

https://www.phoenixcontact.com/us/products/1680539



An M12 screw plug for the unoccupied M12 sockets of the sensor/actuator cable, boxes and flush-type connectors

PROT-M12 SH - Screw plug

1503302

https://www.phoenixcontact.com/us/products/1503302



An M12 screw plug for the unoccupied M12 sockets of the shielded sensor/actuator cable, boxes and flush-type connectors



1446375

https://www.phoenixcontact.com/us/products/1446375

PROT-M12 FB - Screw plug

1555538

https://www.phoenixcontact.com/us/products/1555538



M12 high-grade steel screw plug, for unoccupied M12 sockets of the sensor/actuator cables, boxes and flush-type connectors for the food industry

Phoenix Contact 2024 © - all rights reserved https://www.phoenixcontact.com

Phoenix Contact USA 586 Fulling Mill Road Middletown, PA 17057, United States (+717) 944-1300 info@phoenixcon.com