

1452741

https://www.phoenixcontact.com/sk/products/1452741

Please be informed that the data shown in this PDF document is generated from our online catalog. Please find the complete data in the user documentation. Our general terms of use for downloads are valid.



Distributor box, application: Standard, connection method: M12-SPEEDCON-socket Plastic, number of slots: 4, number of positions: 4, coding: A, slot assignment: single, status display: No, Universal; master cable connection: Pluggable screw connection 180°, shielding: no

## Your advantages

- · Safety in the field, thanks to molded housing and high degree of protection
- · Save time, thanks to installation with SPEEDCON fast locking system
- · Flexible: distributor box with connector hood for on-site assembly

#### Commercial data

Item number	1452741
Packing unit	1 pc
Minimum order quantity	1 pc
Sales key	BF3
Product key	BF3CBD
Catalog page	Page 263 (C-2-2019)
GTIN	4046356553483
Weight per piece (including packing)	161 g
Weight per piece (excluding packing)	161 g
Customs tariff number	85366990
Country of origin	DE



https://www.phoenixcontact.com/sk/products/1452741



## Technical data

#### Notes

General	For details about the PCB connectors used, refer to the technical data for MC 1,5/10-STF-3,5 (1847204)
General	NOTE: Observe the permissible bending radii when laying conductors, since the degree of protection may be put in jeopardy if the bending forces are too high. Alleviate mechanical loads upstream of the connector, e.g. by using cable ties.
General	Unused slots are to be sealed off prior to commissioning. Suitable sealing elements are to be found under "Accessories".

### Product properties

Product type	Distributor box
Application	Standard
Number of positions	4
Number of slots	4
Coding	A
LED	No

## Electrical properties

Nominal voltage U <sub>N</sub>	120 V AC
	120 V DC
Rated current, total	10 A
Max. current carrying capacity per path	2 A
Current carrying capacity per slot	4 A

### Connection data

#### Conductor connection

Sensor/actuator connection system	M12-SPEEDCON-socket
Conductor cross section Flexible signal line	0.14 mm² 1.5 mm²
Conductor cross section Flexible power supply	0.14 mm² 1.5 mm²
Connection cross section AWG Flexible signal line	26 16
Connection cross section AWG Flexible power supply	26 16
Stripping length	7 mm
Stripping length	7 mm
Stripping length of the sheath	50 mm (Master cable)
Tightening torque, cover screw	1 Nm
Tightening torque slot sensor/actuator cable	0.4 Nm
Tightening torque of mounting screw for fixing the housing	0.5 Nm
Tightening torque, union nut	2.5 Nm

#### Pin assignment

i ii assigninent	
Slot/position = Wire color or connection	1 / 4 (A) = WH
	2 / 4 (A) = GN



1452741

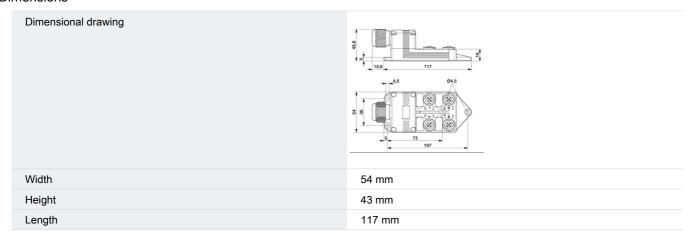
https://www.phoenixcontact.com/sk/products/1452741

	3 / 4 (A) = YE
	4 / 4 (A) = GY
	1-4 / 1 (+ 120 V) = BN
	1-4 / 3 (0 V) = BU
	1-4 / 5 (PE) = GNYE

## Signaling

Status display present	No
------------------------	----

### **Dimensions**



## Material specifications

Material Threaded sleeve	PBT
Material Housing	PBT
Material Molding compound	PUR
Flammability rating according to UL 94	V0
Seal material O-ring	NBR
Contact material	Cu alloy
Contact surface material	gold-plated
Contact carrier material	PA
Material of contact, master cable side	CU alloy
Material of the contact carrier on the master cable side	PA
Material of contact surface, master cable side	Sn

### Cable/line

External cable diameter ()	7 mm 12 mm
Connection method	Pluggable screw connection

#### Environmental and real-life conditions

#### Ambient conditions

Degree of protection	IP65
	IP67
Ambient temperature (operation)	-25 °C 80 °C



1452741

https://www.phoenixcontact.com/sk/products/1452741

## Standards and regulations

#### M12

Standard designation	M12 connector
Standards/specifications	IEC 61076-2-101

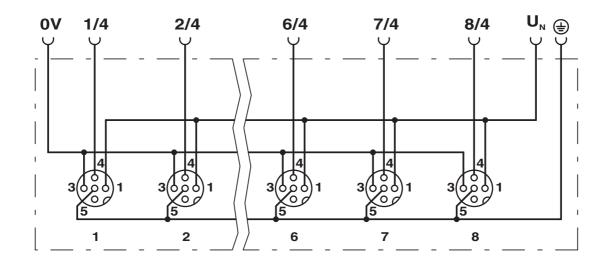


1452741

https://www.phoenixcontact.com/sk/products/1452741

# Drawings

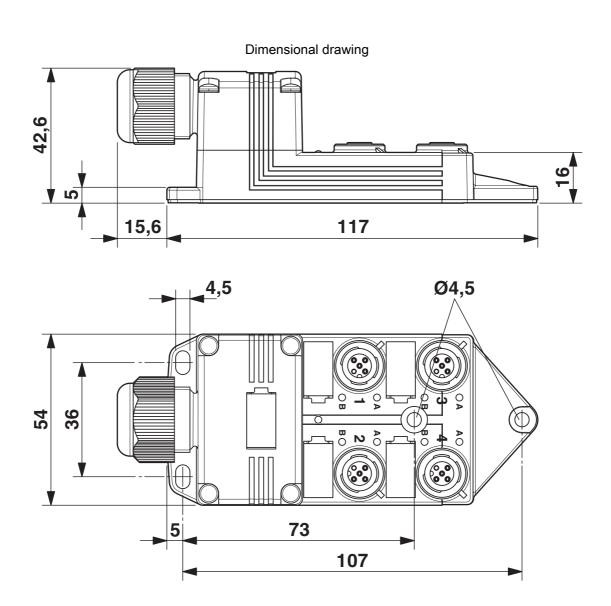
### Circuit diagram





1452741

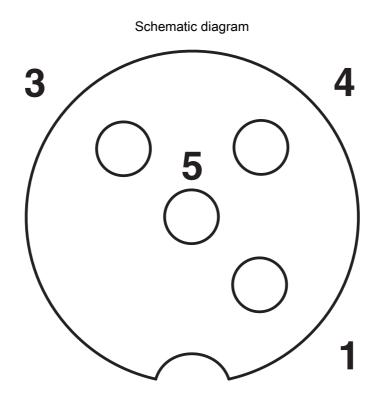
https://www.phoenixcontact.com/sk/products/1452741





1452741

https://www.phoenixcontact.com/sk/products/1452741



M12 slot, socket, 4-pos.



1452741

https://www.phoenixcontact.com/sk/products/1452741

## **Approvals**

To download certificates, visit the product detail page: https://www.phoenixcontact.com/sk/products/1452741

. <b>51</b> 1	<b>cUL Recognized</b> Approval ID: FILE E 118976			
	Nominal voltage $U_N$	Nominal current I <sub>N</sub>	Cross section AWG	Cross section mm <sup>2</sup>
	120 V	-	-	-

<b>71</b>	UL Recognized Approval ID: FILE E 1189	976			
		Nominal voltage U <sub>N</sub>	Nominal current I <sub>N</sub>	Cross section AWG	Cross section mm <sup>2</sup>
		120 V	-	-	-

ERC	EAC
LIIL	Approval ID: RU C-DE.BL08.B.00511

cULus Recognized



1452741

https://www.phoenixcontact.com/sk/products/1452741

## Classifications

UNSPSC 21.0

### **ECLASS**

ECLASS-11.0	27440111	
ECLASS-12.0	27440111	
ECLASS-13.0	27440111	
ETIM		
ETIM 9.0	EC003558	
UNSPSC		

31251500



1452741

https://www.phoenixcontact.com/sk/products/1452741

## Environmental product compliance

REACh SVHC	Lead 7439-92-1
China RoHS	Environmentally Friendly Use Period = 50 years
	For information on hazardous substances, refer to the manufacturer's declaration available under "Downloads"

Phoenix Contact 2024 © - all rights reserved https://www.phoenixcontact.com

PHOENIX CONTACT s.r.o. Námestie Mateja Korvína 1 811 07 Bratislava +421 2 3210 1470 obchod.sk@phoenixcontact.com