

1452990

https://www.phoenixcontact.com/pc/products/1452990

Please be informed that the data shown in this PDF document is generated from our online catalog. Please find the complete data in the user documentation. Our general terms of use for downloads are valid.



Distributor box, application: Standard, connection method: M12-SPEEDCON-socket Plastic, number of slots: 4, number of positions: 5, coding: A, slot assignment: Double, status display: Yes, pnp; master cable connection: Spring-cage connection 180°, shielding: no

Your advantages

- · Safety in the field, thanks to molded housing and high degree of protection
- · Convenient: increased machine availability thanks to quick and easy diagnostics
- · Save space: distributor box with double occupancy for two sensors in one slot
- · Save time, thanks to installation with SPEEDCON fast locking system
- Flexible: distributor box with connector hood for on-site assembly

Commercial data

Item number	1452990
Packing unit	1 pc
Minimum order quantity	1 pc
Product key	BF3CBC
Catalog page	Page 262 (C-2-2019)
GTIN	4046356553612
Weight per piece (including packing)	157.8 g
Weight per piece (excluding packing)	159 g
Customs tariff number	85366990
Country of origin	DE



https://www.phoenixcontact.com/pc/products/1452990



Technical data

Notes

General	When connecting the signal lines to the black PCB terminal blocks, please use a 0.4 x 2.0 mm screwdriver. The black PCB terminal blocks only require a minimal amount of operating force. Screwdriver: SZS 0,4X2,0 - 1205202 Using larger screwdrivers or excessive force may damage the PCB terminal blocks. When using ferrules, the wires can be inserted straight into the PCB terminal blocks without opening the clamping area.
General	NOTE: Observe the permissible bending radii when laying conductors, since the degree of protection may be put in jeopardy if the bending forces are too high. Alleviate mechanical loads upstream of the connector, e.g. by using cable ties.
General	Unused slots are to be sealed off prior to commissioning. Suitable sealing elements are to be found under "Accessories".

Product properties

Product type	Distributor box
Application	Standard
Number of positions	5
Number of slots	4
Coding	A
LED	yes

System properties

Local diagnostics

Monitored function	Supply voltage
Optical representation	Green LED

Electrical properties

Max. operating voltage U _{max}	30 V DC
Local diagnostics	Supply voltage Green LED
	Status display I/O Yellow LED
Nominal voltage U _N	24 V DC
Rated current, total	12 A
Max. current carrying capacity per path	2 A
Current carrying capacity per slot	4 A

Connection data

Conductor connection

Sensor/actuator connection system	M12-SPEEDCON-socket
Conductor cross section Flexible signal line	0.2 mm ² 0.5 mm ²
Conductor cross section Flexible power supply	0.2 mm² 1.5 mm²



1452990

https://www.phoenixcontact.com/pc/products/1452990

Connection cross section AWG Flexible signal line	24 20
Connection cross section AWG Flexible power supply	24 16
Stripping length	6 mm
Stripping length	10 mm
Stripping length of the sheath	50 mm (Master cable)
Tightening torque, cover screw	1 Nm
Tightening torque slot sensor/actuator cable	0.4 Nm
Tightening torque of mounting screw for fixing the housing	0.5 Nm
Tightening torque, union nut	2.5 Nm

Pin assignment

Slot/position = Wire color or connection	1 / 4 (A) = WH
	1 / 2 (B) = GYPK
	2 / 4 (A) = GN
	2 / 2 (B) = RDBU
	3 / 4 (A) = YE
	3 / 2 (B) = WHGN
	4 / 4 (A) = GY
	4 / 2 (B) = BNGN
	1-4 / 1 (+ 24 V) = BN
	1-4 / 3 (0 V) = BU
	1-4 / 5 (PE) = GNYE

Signaling

Status display present	Yes
------------------------	-----

Dimensions

Dimensional drawing	3 8 04.5 3 8 73 107
Width	54 mm
Height	43 mm
Length	117 mm

Material specifications

Material Threaded sleeve	PBT
Material Housing	PBT
Material Molding compound	PUR
Flammability rating according to UL 94	V0
Seal material O-ring	NBR



1452990

https://www.phoenixcontact.com/pc/products/1452990

Standards/specifications

Contact material	Cu alloy
Contact surface material	gold-plated
Contact carrier material	PA
Cable/line	
External cable diameter ()	7 mm 12 mm
Connection method	Spring-cage connection
Environmental and real-life conditions Ambient conditions	
Environmental and real-life conditions	IP65
Environmental and real-life conditions Ambient conditions	IP65 IP67
Environmental and real-life conditions Ambient conditions	
Environmental and real-life conditions Ambient conditions Degree of protection	IP67

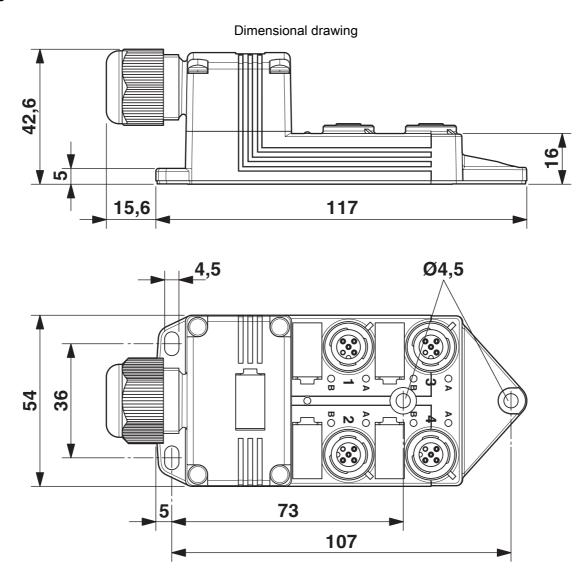
IEC 61076-2-101



1452990

https://www.phoenixcontact.com/pc/products/1452990

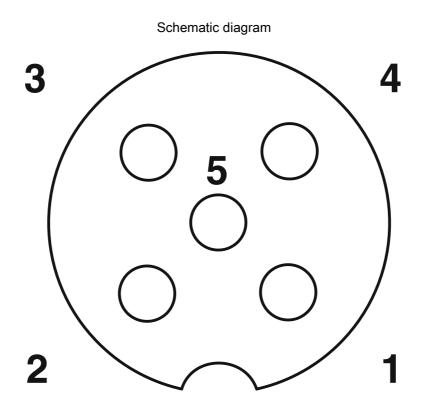
Drawings





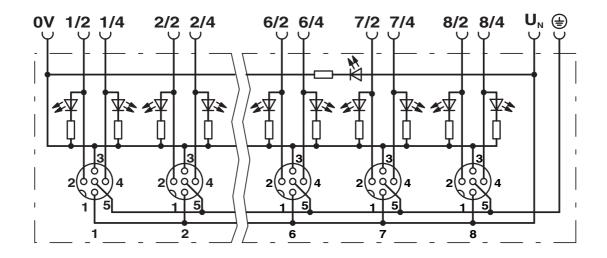
1452990

https://www.phoenixcontact.com/pc/products/1452990



M12 slot, socket, 5-pos.

Circuit diagram





1452990

https://www.phoenixcontact.com/pc/products/1452990

Approvals

To download certificates, visit the product detail page: https://www.phoenixcontact.com/pc/products/1452990

. 51 1	cUL Recognized Approval ID: FILE E 118976				
		Nominal voltage U _N	Nominal current I _N	Cross section AWG	Cross section mm ²
		24 V	-	-	-

UL Recognized Approval ID: FILE E 118	UL Recognized Approval ID: FILE E 118976				
	Nominal voltage U _N	Nominal current I _N	Cross section AWG	Cross section mm ²	
Signal	-	2 A	-	-	
	24 V	4 A	-	-	

cULus Recognized	
------------------	--



1452990

https://www.phoenixcontact.com/pc/products/1452990

Classifications

UNSPSC 21.0

ECLASS

ECLASS-11.0	27440111		
ECLASS-12.0	27440111		
ECLASS-13.0	27440111		
ETIM			
ETIM 9.0	EC003558		
UNSPSC			

31251500



1452990

https://www.phoenixcontact.com/pc/products/1452990

Environmental product compliance

China RoHS	Environmentally friendly use period: unlimited = EFUP-e	
	No hazardous substances above threshold values	

Phoenix Contact 2024 © - all rights reserved https://www.phoenixcontact.com

PHOENIX CONTACT GmbH & Co. KG Flachsmarktstraße 8 D-32825 Blomberg +49 (0) 5235-3 00 info@phoenixcontact.com