

1607755

https://www.phoenixcontact.com/us/products/1607755

Please be informed that the data shown in this PDF document is generated from our online catalog. Please find the complete data in the user documentation. Our general terms of use for downloads are valid.



Cable connector, straight, Screw locking mechanism, M17, number of positions: 7+PE, contact connection type: Socket, shielded: yes, degree of protection: IP67, cable diameter range: 5 mm . .. 8 mm, number of positions: 8, connection method: Crimp connection, series: ST, Alternative product in accordance with RoHS II without Exemption 6c (Pb < 0.1 %) item no.: 1242360

## Your advantages

- Consistent EMC protection for reliable connection solutions in the industrial environment
- · Crimping connection: vibration- and temperature-resistant assembly
- · Flexible use: reliably connect various cable diameters
- · Molded designs with preassembled cables on one or both sides

#### Commercial data

Item number	1607755
Packing unit	1 pc
Minimum order quantity	1 pc
Note	Made to order (non-returnable)
Sales key	AB32
Product key	ABRBEA
Catalog page	Page 136 (C-2-2019)
GTIN	4046356274517
Weight per piece (including packing)	73.5 g
Weight per piece (excluding packing)	29.51 g
Customs tariff number	85366990
Country of origin	DE



https://www.phoenixcontact.com/us/products/1607755



## Technical data

### Notes

Order information:	Order crimp contacts Ø 1 mm separately
afety note	
Safety note	WARNING: The connectors may not be plugged in or disconnected under load. Ignoring the warning or improper use may damage persons and/or property.
	<ul> <li>WARNING: Commission properly functioning products only.</li> <li>The products must be regularly inspected for damage.</li> <li>Decommission defective products immediately. Replace damaged products. Repairs are not possible.</li> </ul>
	<ul> <li>WARNING: Only electrically qualified personnel may install and operate the product. They must observe the following safety notes. The qualified personnel must be familiar with the basics of electrical engineering. They must be able to recognize and prevent danger. The relevant symbol on the packaging indicates that only personnel familiar with electrical engineering are allowed to install and operate the product.</li> </ul>
	<ul> <li>The products are suitable for applications in plant, controller, and electrical device engineering.</li> </ul>
	<ul> <li>When operating the connectors in outdoor applications, they must be separately protected against environmental influences.</li> </ul>
	<ul> <li>Assembled products may not be manipulated or improperly opened.</li> </ul>
	<ul> <li>Only use mating connectors that are specified in the technical data of the standards listed (e.g. the ones listed in the product accessories online at phoenixcontact.com/products).</li> </ul>
	<ul> <li>When using the product in direct connection with third-party manufacturers, the user is responsible.</li> </ul>
	<ul> <li>For operating voltages &gt; 50 V AC, conductive connector housings must be grounded</li> </ul>
	<ul> <li>Ensure that the protective or functional ground has been properly connected.</li> </ul>
	<ul> <li>VDE 0100/1.97 § 411.1.3.2 and DIN EN 60 204/11.98 § 14.1.3 are applicable when combining several circuits in a cable and/or connector</li> </ul>
	Only use tools recommended by Phoenix Contact
	<ul> <li>The installation notes/Design In documents online on the download page at phoenixcontact.com/products must be observed for this product.</li> </ul>
	<ul> <li>Operate the connector only when it is fully plugged in and interlocked.</li> </ul>
	<ul> <li>Ensure that when laying the cable, the tensile load on the connectors does not exceed the upper limit specified in the standards.</li> </ul>
	Observe the minimum bending radius of the cable. Lay the cable without twisting it.
	<ul> <li>The connector warms up in normal operation. Depending on the ambient conditions, the surface of the connector can continue to warm up. In this case, the user is responsible for posting</li> </ul>



1607755

https://www.phoenixcontact.com/us/products/1607755

	DIN EN 100 40700 4 0000 40
	warnings (e.g. DIN EN ISO 13732-1:2008-12).
roduct properties	
Product type	Circular connector (cable-side)
Series	ST
Application	Power
Number of positions	8
Connection profile	7+PE
Shielded	yes
Coding	N
Thread type	M17
Data management status	
Article revision	13
aterial specifications	
Seal material	FPM
Housing material	Metal
Housing material	Turned parts: copper zinc alloy (CuZn), die-cast parts: zinc (GDZn)
Insulator material	PA 6.6
Gasket and O-ring material	PA 6.6 FPM
Gasket and O-ring material  onnection data  Conductor connection	FPM
Gasket and O-ring material	
Gasket and O-ring material  onnection data  Conductor connection	FPM
Gasket and O-ring material  Connection data  Conductor connection  Connection method  ectrical properties	FPM
Gasket and O-ring material  onnection data  Conductor connection  Connection method	FPM
Gasket and O-ring material  connection data  Conductor connection  Connection method  ectrical properties  Contact	FPM  Crimp connection
Gasket and O-ring material  Connection data  Conductor connection  Connection method  ectrical properties  Contact  Contact diameter	FPM  Crimp connection  1 mm
Gasket and O-ring material  Connection data  Conductor connection  Connection method  ectrical properties  Contact  Contact diameter  Max. current	FPM  Crimp connection  1 mm  14 A
Gasket and O-ring material  Connection data  Conductor connection  Connection method  ectrical properties  Contact  Contact diameter  Max. current  Nominal voltage U <sub>N</sub>	Crimp connection  1 mm 14 A 630 V
Gasket and O-ring material  Connection data  Conductor connection  Connection method  ectrical properties  Contact  Contact diameter  Max. current  Nominal voltage U <sub>N</sub> Overvoltage category	Crimp connection  1 mm 14 A 630 V III
Gasket and O-ring material  Connection data  Conductor connection  Connection method  ectrical properties  Contact  Contact diameter  Max. current  Nominal voltage U <sub>N</sub> Overvoltage category  Degree of pollution  Rated surge voltage	Crimp connection  1 mm 14 A 630 V III 3
Gasket and O-ring material  Connection data  Conductor connection  Connection method  ectrical properties  Contact  Contact diameter  Max. current  Nominal voltage U <sub>N</sub> Overvoltage category  Degree of pollution	Crimp connection  1 mm 14 A 630 V III 3
Gasket and O-ring material  Connection data  Conductor connection  Connection method  ectrical properties  Contact  Contact diameter  Max. current  Nominal voltage U <sub>N</sub> Overvoltage category  Degree of pollution  Rated surge voltage  Contact  Contact diameter	Crimp connection  1 mm 14 A 630 V III 3 6 kV
Gasket and O-ring material  Connection data  Conductor connection Connection method  ectrical properties  Contact Contact diameter Max. current Nominal voltage U <sub>N</sub> Overvoltage category Degree of pollution Rated surge voltage  Contact Contact diameter	Crimp connection  1 mm 14 A 630 V III 3 6 kV
Gasket and O-ring material  Connection data  Conductor connection Connection method  ectrical properties  Contact Contact diameter Max. current Nominal voltage U <sub>N</sub> Overvoltage category Degree of pollution Rated surge voltage  Contact Contact diameter	FPM  Crimp connection  1 mm  14 A  630 V  III  3  6 kV
Gasket and O-ring material  Connection data  Conductor connection Connection method  ectrical properties  Contact Contact diameter Max. current Nominal voltage U <sub>N</sub> Overvoltage category Degree of pollution Rated surge voltage  Contact Contact diameter  Onnector Type Direction of rotation	Crimp connection  1 mm 14 A 630 V III 3 6 kV
Gasket and O-ring material  Connection data  Conductor connection Connection method  ectrical properties  Contact Contact diameter Max. current Nominal voltage U <sub>N</sub> Overvoltage category Degree of pollution Rated surge voltage  Contact Contact diameter	Crimp connection  1 mm 14 A 630 V III 3 6 kV  1 mm



1607755

https://www.phoenixcontact.com/us/products/1607755

## Cable/line

External cable diameter	5 mm 8 mm
-------------------------	-----------

### Environmental and real-life conditions

#### Ambient conditions

Degree of protection	IP67
Ambient temperature (operation)	-40 °C 125 °C
Ambient temperature (storage/transport)	15 °C 25 °C
Altitude	2000 m
Permissible humidity (storage/transport)	50 % 65 %

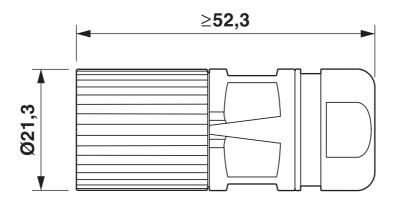
1607755

https://www.phoenixcontact.com/us/products/1607755



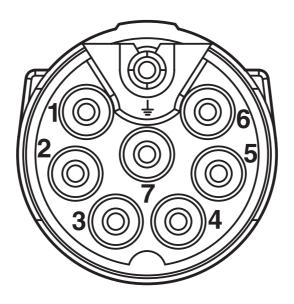
## Drawings

Dimensional drawing



Technical drawings can be found under Downloads

Schematic diagram

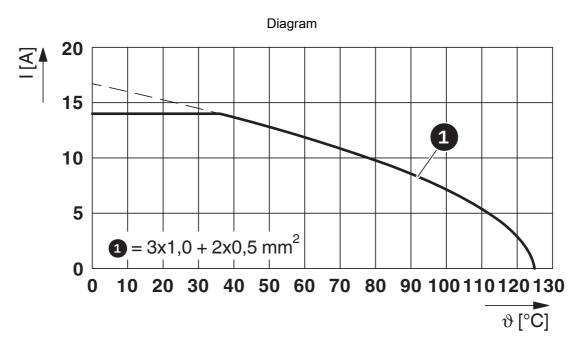


Connector pin assignment



1607755

https://www.phoenixcontact.com/us/products/1607755



I = current strength,  $\vartheta$  = ambient temperature, 3x 14 A + 2x 2 A constant



1607755

https://www.phoenixcontact.com/us/products/1607755

## **Approvals**

To download certificates, visit the product detail page: https://www.phoenixcontact.com/us/products/1607755

UL Recognized Approval ID: E15369	8-20140124			
	Nominal voltage U <sub>N</sub>	Nominal current I <sub>N</sub>	Cross section AWG	Cross section mm <sup>2</sup>
Power	600 V	5 A	-	-
Signal	600 V	4 A	-	-

cUL Recognized Approval ID: E153698-20140124				
	Nominal voltage U <sub>N</sub>	Nominal current I <sub>N</sub>	Cross section AWG	Cross section mm <sup>2</sup>
Power	600 V	5 A	-	-
Signal	600 V	4 A	-	-

CUL Recognized Approval ID: E335019-20111129				
	Nominal voltage $U_N$	Nominal current I <sub>N</sub>	Cross section AWG	Cross section mm <sup>2</sup>
Power	600 V	5 A	-	-
Signal	600 V	4 A	-	-

UL Recognized Approval ID: E335019	9-20111129			
	Nominal voltage U <sub>N</sub>	Nominal current I <sub>N</sub>	Cross section AWG	Cross section mm <sup>2</sup>
Power	600 V	5 A	-	-
Signal	600 V	4 A	-	-



1607755

https://www.phoenixcontact.com/us/products/1607755

## Classifications

UNSPSC 21.0

### **ECLASS**

ECLASS-11.0	27440102
ECLASS-12.0	27440116
ECLASS-13.0	27440116
ETIM	
ETIM 9.0	EC002635
UNSPSC	

39121400



1607755

https://www.phoenixcontact.com/us/products/1607755

# Environmental product compliance

#### EU RoHS

Fulfills EU RoHS substance requirements	Yes
Exemption	6(c)
China RoHS	
Environment friendly use period (EFUP)	EFUP-50
	An article-related China RoHS declaration table can be found in the download area for the respective article under "Manufacturer declaration". For all articles with EFUP-E, no China RoHS declaration table issued and required.
EU REACH SVHC	
REACH candidate substance (CAS No.)	Lead(CAS: 7439-92-1)
SCIP	c9bbb74a-4bbb-4fdb-aaa3-eeeb2120cd60



1607755

https://www.phoenixcontact.com/us/products/1607755

#### Accessories

### ST-10KS010 - Crimp contact

1618239

https://www.phoenixcontact.com/us/products/1618239



Crimp contact, Socket, turned, Single contact, contact diameter: 1 mm, crimp range:  $0.06 \text{ mm}^2 \dots 0.25 \text{ mm}^2$ , Alternative product in accordance with RoHS II without Exemption 6c (Pb < 0.1 %) item no.: 1243216

### ST-10KS035 - Crimp contact

1618464

https://www.phoenixcontact.com/us/products/1618464



Crimp contact, Socket, turned, contact diameter: 1 mm, crimp range:  $0.25~\text{mm}^2$ .. 1 mm², Alternative product in accordance with RoHS II without Exemption 6c (Pb < 0.1 %) item no.: 1243216



1607755

https://www.phoenixcontact.com/us/products/1607755

ST-Z0016 - Color coding

1617993

https://www.phoenixcontact.com/us/products/1617993

Color coding, color: green



ST-Z0017 - Color coding

1618049

https://www.phoenixcontact.com/us/products/1618049

Color coding, color: orange





1607755

https://www.phoenixcontact.com/us/products/1607755

## ST-Z0018 - Color coding

1618050

https://www.phoenixcontact.com/us/products/1618050

Color coding, color: black



## ST-Z0002 - Square mounting flange with O-ring

1607771

https://www.phoenixcontact.com/us/products/1607771

Square mounting flange with O-ring, Axial O-ring, 4x Ø2,7, series: ST





1607755

https://www.phoenixcontact.com/us/products/1607755

## ST-Z0003 - Square mounting flange with O-ring

1607772

https://www.phoenixcontact.com/us/products/1607772



Square mounting flange with O-ring, Axial O-ring, 4xM3, series: ST

### ST-Z0004 - Square mounting flange

1607773

https://www.phoenixcontact.com/us/products/1607773



Square mounting flange, 4x Ø2,7, series: ST



1607755

https://www.phoenixcontact.com/us/products/1607755

### ST-Z0005 - Square mounting flange

1607775

https://www.phoenixcontact.com/us/products/1607775



Square mounting flange, 4xM3, series: ST

### PROT-M17PRO-IT-IP20 - Plastic protective cap

1055709

https://www.phoenixcontact.com/us/products/1055709



Plastic protective cap, M17, degree of protection: IP20, series: M17 PRO

Phoenix Contact 2024 © - all rights reserved https://www.phoenixcontact.com

Phoenix Contact USA 586 Fulling Mill Road Middletown, PA 17057, United States (+717) 944-1300 info@phoenixcon.com