

1619315

https://www.phoenixcontact.com/us/products/1619315

Please be informed that the data shown in this PDF document is generated from our online catalog. Please find the complete data in the user documentation. Our general terms of use for downloads are valid.



Cable plug in molded plastic, series: KST, M17-Socket, Straight, plastic molded, number of positions: 7+PE, type of locking: Screw locking mechanism, cable length: 10 m, shielded: yes, color of outer sheath: orange RAL 2003

Your advantages

- Our standard: robust halogen-free PUR cable
- · Simple and safe: 100% electrically tested and assembled ready for use
- · Designs with preassembled cables on one or both sides
- · High flexibility: customer-specific assemblies and cable lengths can be supplied

Commercial data

Item number	1619315
Packing unit	1 pc
Minimum order quantity	1 pc
Note	Made to order (non-returnable)
Sales key	AB34
Product key	ABRDBA
Catalog page	Page 219 (C-2-2019)
GTIN	4046356828567
Weight per piece (including packing)	2,087 g
Weight per piece (excluding packing)	2,056.422 g
Customs tariff number	85444290
Country of origin	DE



1619315

https://www.phoenixcontact.com/us/products/1619315

Technical data

No	otes
	Notes on operation
	Safety note
	Safety note

	Observe derating curve.
	WARNING: The connectors may not be plugged in or disconnected under load. Ignoring the warning or improper use may damage persons and/or property.
	 WARNING: Commission properly functioning products only. The products must be regularly inspected for damage. Decommission defective products immediately. Replace damaged products. Repairs are not possible.
	• WARNING: Only electrically qualified personnel may install and operate the product. They must observe the following safety notes. The qualified personnel must be familiar with the basics of electrical engineering. They must be able to recognize and prevent danger. The relevant symbol on the packaging indicates that only personnel familiar with electrical engineering are allowed to install and operate the product.
	 The products are suitable for applications in plant, controller, and electrical device engineering.
	 When operating the connectors in outdoor applications, they must be separately protected against environmental influences.
	 Assembled products may not be manipulated or improperly opened.
	 Only use mating connectors that are specified in the technical data of the standards listed (e.g. the ones listed in the product accessories online at phoenixcontact.com/products).
	• When using the product in direct connection with third-party manufacturers, the user is responsible.
	 For operating voltages > 50 V AC, conductive connector housings must be grounded
	 Ensure that the protective or functional ground has been properly connected.
	• VDE 0100/1.97 § 411.1.3.2 and DIN EN 60 204/11.98 § 14.1.3 are applicable when combining several circuits in a cable and/or connector
	Only use tools recommended by Phoenix Contact
	 The installation notes/Design In documents online on the download page at phoenixcontact.com/products must be observed for this product.
	 Operate the connector only when it is fully plugged in and interlocked.
	 Ensure that when laying the cable, the tensile load on the connectors does not exceed the upper limit specified in the standards.
	• Observe the minimum bending radius of the cable. Lay the cable without twisting it.
	• The connector warms up in normal operation. Depending on the ambient conditions, the surface of the connector can continue to warm up. In this case, the user is responsible for posting



1619315

https://www.phoenixcontact.com/us/products/1619315

	Warnings (2 ~ DIN EN ISO 43730 4-0000 40)
	warnings (e.g. DIN EN ISO 13732-1:2008-12).
luct properties	
Product type	Signal and power cable
ta management status	
Article revision	10
AITCH LEVISION	10
nector	
nnector specifications	
Type	Straight, plastic molded
Housing material	Zinc die-cast
Thread type	M17
Type of locking	Screw locking mechanism
Degree of protection	IP67, when in locked state
No. of pos.	7+PE
Direction of rotation	Standard
Contact switching type	Socket
Insertion/withdrawal cycles	50
Contact resistance	< 0.3 mΩ
Max. current	14 A
Voltage	630 V
Overvoltage category	III
Degree of pollution	3
Rated surge voltage	6 kV
Ambient temperature (operation)	-40 °C 105 °C
ble specifications	
Cable type	PSLC11Y-J
Shielded	yes
Cable structure	4 x 1 mm ² + 2 x 2 x 0.75 mm ² StC
Cable structure (AWG)	18 AWG/4c + 19 AWG/2pr
External cable diameter	11.00 mm
Outer sheath, material	PUR
Material wire insulation	ТРМ
External sheath, color	orange RAL 2003
Nominal voltage, cable	1000 V
Test voltage	4 kV (2 kV signal)
Rated current	15 A
Smallest bending radius, movable installation	110 mm

Cable/line

Ambient temperature (operation) for fixed installation

Ambient temperature (operation) for flexible installation

Cable length	10 m
--------------	------

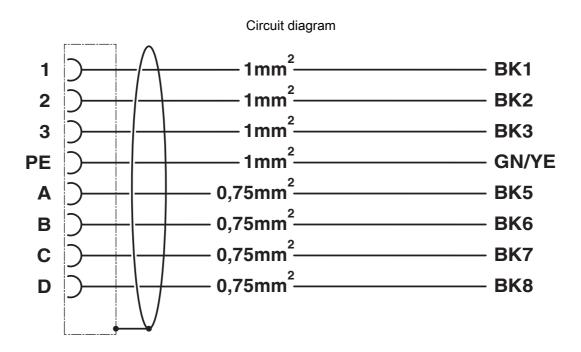
-40 °C ... 80 °C -20 °C ... 60 °C



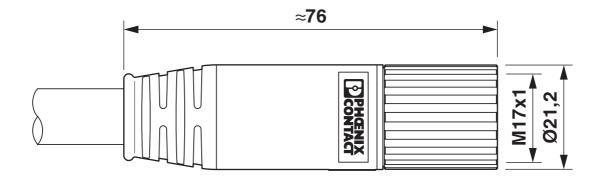
1619315

https://www.phoenixcontact.com/us/products/1619315

Drawings



Dimensional drawing

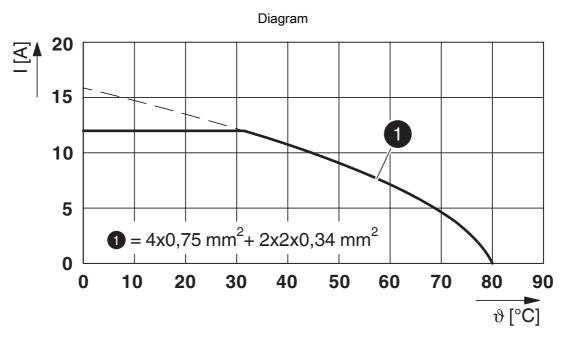


Dimensional drawing



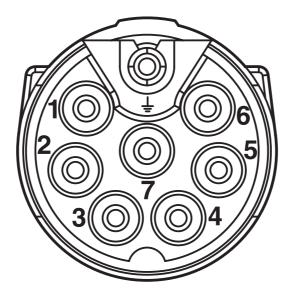
1619315

https://www.phoenixcontact.com/us/products/1619315



I = current strength, T = ambient temperature

Schematic diagram



Connector pin assignment



1619315

https://www.phoenixcontact.com/us/products/1619315

Classifications

ECLASS

ECLASS-12.0 27060106 ECLASS-13.0 27060106	ECLASS-11.0	27060106
ECLASS-13.0 27060106	ECLASS-12.0	27060106
	ECLASS-13.0	27060106

ETIM

	ETIM 9.0	EC003250
U	ISPSC	
	UNSPSC 21.0	26121600



1619315

https://www.phoenixcontact.com/us/products/1619315

Environmental product compliance

EU RoHS

Fulfills EU RoHS substance requirements	Yes
Exemption	6(b), 6(c)
China RoHS	
Environment friendly use period (EFUP)	EFUP-50
	An article-related China RoHS declaration table can be found in the download area for the respective article under "Manufacturer declaration". For all articles with EFUP-E, no China RoHS declaration table issued and required.
EU REACH SVHC	
REACH candidate substance (CAS No.)	Lead(CAS: 7439-92-1)
SCIP	2a0b47ee-11be-4c8c-a677-6bcf5a49a11c

Phoenix Contact 2024 © - all rights reserved https://www.phoenixcontact.com

Phoenix Contact USA 586 Fulling Mill Road Middletown, PA 17057, United States (+717) 944-1300 info@phoenixcon.com