

1689734

https://www.phoenixcontact.com/pc/products/1689734

Please be informed that the data shown in this PDF document is generated from our online catalog. Please find the complete data in the user documentation. Our general terms of use for downloads are valid.

D-SUB panel mounting frame, shell size 3, with 25 signal contacts, socket, gender changer, shielded, IP67 degree of protection



Commercial data

Item number	1689734
Packing unit	5 pc
Minimum order quantity	1 pc
Product key	ABNCBC
Catalog page	Page 221 (C-2-2013)
GTIN	4017918934118
Weight per piece (including packing)	29.6 g
Weight per piece (excluding packing)	29.24 g
Customs tariff number	85366990
Country of origin	DE



1689734

https://www.phoenixcontact.com/pc/products/1689734

Technical data

Notes

Safety note

Safety note

WARNING: The connectors may not be plugged in or disconnected under load. Ignoring the warning or improper use may damage persons and/or property.

- WARNING: Commission properly functioning products only.
 The products must be regularly inspected for damage.
 Decommission defective products immediately. Replace damaged products. Repairs are not possible.
- WARNING: Only electrically qualified personnel may install and operate the product. They must observe the following safety notes. The qualified personnel must be familiar with the basics of electrical engineering. They must be able to recognize and prevent danger. The relevant symbol on the packaging indicates that only personnel familiar with electrical engineering are allowed to install and operate the product.
- The products are suitable for applications in plant, controller, and electrical device engineering.
- When operating the connectors in outdoor applications, they must be separately protected against environmental influences.
- Assembled products may not be manipulated or improperly opened
- Only use mating connectors that are specified in the technical data of the standards listed (e.g. the ones listed in the product accessories online at phoenixcontact.com/products).
- When using the product in direct connection with third-party manufacturers, the user is responsible.
- For operating voltages > 50 V AC, conductive connector housings must be grounded
- Only use tools recommended by Phoenix Contact
- The installation notes/Design In documents online on the download page at phoenixcontact.com/products must be observed for this product.
- Use a protective cap to protect connectors that are not in use. The suitable accessories are available online in the accessory section of the product at phoenixcontact.com/products
- Operate the connector only when it is fully plugged in and interlocked.
- Operate the connector only when it is fully plugged in.
- Ensure that when laying the cable, the tensile load on the connectors does not exceed the upper limit specified in the standards.
- Observe the minimum bending radius of the cable. Lay the cable without twisting it.
- VDE 0100/1.97 § 411.1.3.2 and DIN EN 60 204/11.98 § 14.1.3 are applicable when combining several circuits in a cable and/or connector

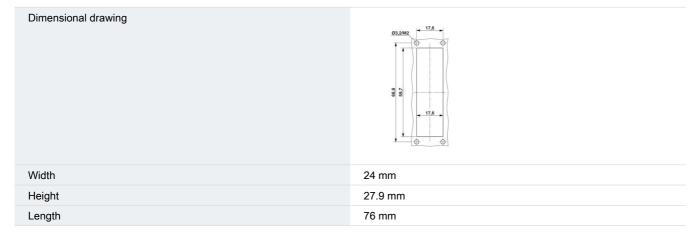


1689734

https://www.phoenixcontact.com/pc/products/1689734

nting frame	
inger	
inger	
inger	
nale	
Electrical properties	

Dimensions



Material specifications

Color	gray
Material	Plastic
Flammability rating according to UL 94	V0
Seal material	Flat gasket: NBR; profile gasket: EPDM
Housing surface material	PA, light gray
Contact material	Copper alloy
Contact surface material	Au/Ni
Contact carrier material	Polyester GF
Housing material	Plastic

Mechanical properties

Maci	hanic	al data

Insertion/withdrawal cycles	≥ 200

Environmental and real-life conditions



1689734

https://www.phoenixcontact.com/pc/products/1689734

Ambient conditions

Degree of protection	IP65/IP67
Ambient temperature (operation)	-40 °C 80 °C

Mounting

Mounting type	Front mounting

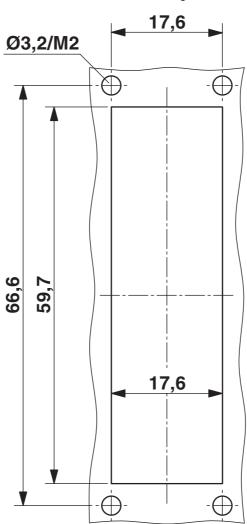


1689734

https://www.phoenixcontact.com/pc/products/1689734

Drawings

Dimensional drawing

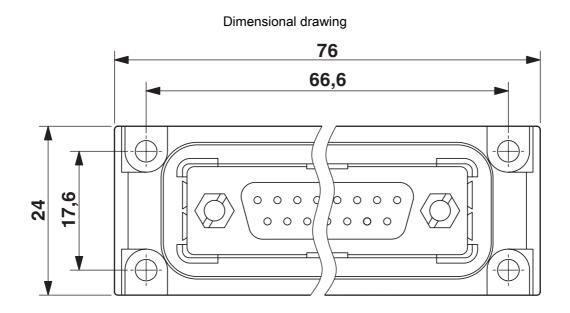


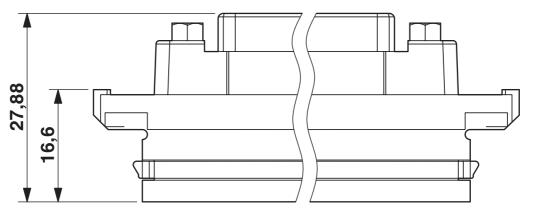
Panel cutout: VS-25-A...



1689734

https://www.phoenixcontact.com/pc/products/1689734





D-SUB panel mounting frame



1689734

https://www.phoenixcontact.com/pc/products/1689734

Classifications

UNSPSC 21.0

ECLASS

ECLASS-11.0	27440210
ECLASS-12.0	27440210
ECLASS-13.0	27440210
ETIM	
ETIM 9.0	EC002310
UNSPSC	

39121400



1689734

https://www.phoenixcontact.com/pc/products/1689734

Environmental product compliance

China RoHS	Environmentally friendly use period: unlimited = EFUP-e
	No hazardous substances above threshold values

Phoenix Contact 2024 © - all rights reserved https://www.phoenixcontact.com

PHOENIX CONTACT GmbH & Co. KG Flachsmarktstraße 8 D-32825 Blomberg +49 (0) 5235-3 00 info@phoenixcontact.com