

1952843

https://www.phoenixcontact.com/us/products/1952843

Please be informed that the data shown in this PDF document is generated from our online catalog. Please find the complete data in the user documentation. Our general terms of use for downloads are valid.



PCB headers, nominal cross section: 1.5 mm², color: black, nominal current: 8 A, rated voltage (III/2): 160 V, contact surface: Tin, contact connection type: Pin, number of potentials: 16, number of rows: 2, number of positions: 8, number of connections: 16, product range: MCDNV 1,5/..-G1-THR, pitch: 3.5 mm, mounting: THR soldering, pin layout: Linear pinning, solder pin [P]: 2.6 mm, number of solder pins per potential: 1, plug-in system: COMBICON MC 1,5, Pin connector pattern alignment: Standard, locking: without, mounting: without, type of packaging: packed in cardboard, The pin length is 26 mm. User information and design recommendations on Through Hole Reflow Technology can be found at: http: "Downloads".

Your advantages

- · Designed for integration into the SMT soldering process
- · Vertical connection enables multi-row arrangement on the PCB
- · Maximum flexibility when it comes to device design one header for connectors with different connection technologies
- · Conductor connection on several levels enables higher contact density

Commercial data

Item number	1952843
Packing unit	40 pc
Minimum order quantity	40 pc
Sales key	AA02
Product key	AABTGD
Catalog page	Page 221 (C-1-2013)
GTIN	4017918920050
Weight per piece (including packing)	6.6 g
Weight per piece (excluding packing)	4.109 g
Customs tariff number	85366930
Country of origin	DE



1952843

https://www.phoenixcontact.com/us/products/1952843

Technical data

Product properties

Product type	PCB headers
Product family	MCDNV 1,5/G1-THR
Product line	COMBICON Connectors S
Туре	Component suitable for through hole reflow
Number of positions	8
Pitch	3.5 mm
Number of connections	16
Number of rows	2
Number of potentials	16
Mounting flange	without
Pin layout	Linear pinning
Solder pins per potential	1

Electrical properties

Nominal current I _N	8 A
Nominal voltage U _N	160 V
Degree of pollution	3
Contact resistance	1.8 mΩ
Rated voltage (III/3)	160 V
Rated surge voltage (III/3)	2.5 kV
Rated voltage (III/2)	160 V
Rated surge voltage (III/2)	2.5 kV
Rated voltage (II/2)	250 V
Rated surge voltage (II/2)	2.5 kV

Mounting

Mounting type	THR soldering
Pin layout	Linear pinning
Processing notes	

Process	Reflow/wave soldering
Moisture Sensitive Level	MSL 1
Classification temperature T _c	260 °C
Solder cycles in the reflow	3

Material specifications

Material data - contact

Note	WEEE/RoHS-compliant, free of whiskers according to IEC 60068-2-82/JEDEC JESD 201
Contact material	Cu alloy
Surface characteristics	Tin-plated



1952843

https://www.phoenixcontact.com/us/products/1952843

Resistance of inscriptions

Metal surface contact area (top layer)	Tin (3 - 5 μm Sn)
Metal surface contact area (middle layer)	Nickel (1.3 - 3 μm Ni)
Metal surface soldering area (top layer)	Tin (3 - 5 μm Sn)
Metal surface soldering area (middle layer)	Nickel (1.3 - 3 µm Ni)
aterial data - housing	
Color (Housing)	black (9005)
Insulating material	LCP
Insulating material group	Illa
CTI according to IEC 60112	175
Flammability rating according to UL 94	V0
es	
Details for soldering processes	Processing using reflow processes in compliance with IEC 60068-2-58 or DIN EN 61760-1 (latest version) Moisture Sensitive Level (MSL) = 1 according to IPC/JEDEC STD-020-C
nensions	
Dimensional drawing	The second secon
Pitch	3.5 mm
Width [w]	29.5 mm
Height [h]	16.1 mm
Length [I]	15.2 mm
Installed height	13.5 mm
Solder pin length [P]	2.6 mm
Pin dimensions	0.8 x 0.8 mm
CB design	
Pin spacing	8.30 mm
Hole diameter	1.4 mm
chanical tests	
sual inspection	
Specification	IEC 60512-1-1:2002-02
Result	Test passed
imension check	
Specification	IEC 60512-1-2:2002-02



1952843

https://www.phoenixcontact.com/us/products/1952843

Specification	IEC 60068-2-70:1995-12	
Result	Test passed	
Polarization and coding		
Specification	IEC 60512-13-5:2006-02	
Result	Test passed	
	. cot passes	
Contact holder in insert		
Specification	IEC 60512-15-1:2008-05	
Contact holder in insert Requirements >20 N	Test passed	
nsertion and withdrawal forces		
Result	Test passed	
No. of cycles	25	
Insertion strength per pos. approx.	8 N	
Withdraw strength per pos. approx.	6 N	
ectrical tests		
Thermal test Test group C	IEC 60512-5-1:2002-02	
Thermal test Test group C Specification	IEC 60512-5-1:2002-02 20	
Thermal test Test group C Specification Tested number of positions		
Thermal test Test group C Specification Tested number of positions Insulation resistance	20	
Thermal test Test group C Specification Tested number of positions Insulation resistance Specification		
Thermal test Test group C Specification Tested number of positions Insulation resistance Specification Insulation resistance, neighboring positions	20 IEC 60512-3-1:2002-02	
Thermal test Test group C Specification Tested number of positions Insulation resistance Specification	20 IEC 60512-3-1:2002-02	
Thermal test Test group C Specification Tested number of positions Insulation resistance Specification Insulation resistance, neighboring positions Air clearances and creepage distances Specification	20 IEC 60512-3-1:2002-02	
Thermal test Test group C Specification Tested number of positions Insulation resistance Specification Insulation resistance, neighboring positions Air clearances and creepage distances Specification Insulating material group	20 IEC 60512-3-1:2002-02 > 5 MΩ IEC 60664-1:2007-04 Illa	
Thermal test Test group C Specification Tested number of positions Insulation resistance Specification Insulation resistance, neighboring positions Air clearances and creepage distances Specification	20 IEC 60512-3-1:2002-02 > 5 MΩ IEC 60664-1:2007-04	
Thermal test Test group C Specification Tested number of positions Insulation resistance Specification Insulation resistance, neighboring positions Air clearances and creepage distances Specification Insulating material group	20 IEC 60512-3-1:2002-02 > 5 MΩ IEC 60664-1:2007-04 Illa	
Thermal test Test group C Specification Tested number of positions Insulation resistance Specification Insulation resistance, neighboring positions Air clearances and creepage distances Specification Insulating material group Comparative tracking index (IEC 60112)	20 IEC 60512-3-1:2002-02 > 5 MΩ IEC 60664-1:2007-04 IIIa CTI 175	
Thermal test Test group C Specification Tested number of positions Insulation resistance Specification Insulation resistance, neighboring positions Air clearances and creepage distances Specification Insulating material group Comparative tracking index (IEC 60112) Rated insulation voltage (III/3)	20 IEC 60512-3-1:2002-02 > 5 MΩ IEC 60664-1:2007-04 IIIa CTI 175 160 V	
Thermal test Test group C Specification Tested number of positions Insulation resistance Specification Insulation resistance, neighboring positions Air clearances and creepage distances Specification Insulating material group Comparative tracking index (IEC 60112) Rated insulation voltage (III/3) Rated surge voltage (III/3)	20 IEC 60512-3-1:2002-02 > 5 MΩ IEC 60664-1:2007-04 IIIa CTI 175 160 V 2.5 kV	

160 V 2.5 kV

1.5 mm

1.6 mm

250 V 2.5 kV

1.5 mm

2.5 mm

Environmental and real-life conditions

minimum creepage distance (II/2)

Rated insulation voltage (III/2)

minimum creepage distance (III/2)

Rated insulation voltage (II/2)

Rated surge voltage (II/2)

minimum clearance value - non-homogenous field (III/2)

minimum clearance value - non-homogenous field (II/2)

Rated surge voltage (III/2)

Vibration test



1952843

https://www.phoenixcontact.com/us/products/1952843

Type of packaging

Specification	IEC 60068-2-6:2007-12
Frequency	10 - 150 - 10 Hz
Sweep speed	1 octave/min
Amplitude	0.35 mm (10 Hz 60.1 Hz)
Acceleration	5g (60.1 Hz 150 Hz)
Test duration per axis	2.5 h
urability test	
Specification	IEC 60512-9-1:2010-03
Impulse withstand voltage at sea level	2.95 kV
Contact resistance R ₁	1.8 mΩ
Contact resistance R ₂	1.9 mΩ
Insertion/withdrawal cycles	25
Insulation resistance, neighboring positions	> 5 MΩ
imatic test	
Specification	ISO 6988:1985-02
Corrosive stress	0.2 dm ³ SO ₂ on 300 dm ³ /40 °C/1 cycle
Thermal stress	100 °C/168 h
Power-frequency withstand voltage	1.39 kV
nbient conditions	
Ambient temperature (operation)	-40 °C 100 °C (dependent on the derating curve)
Ambient temperature (storage/transport)	-40 °C 70 °C
	30 % 70 %
Relative humidity (storage/transport)	

packed in cardboard

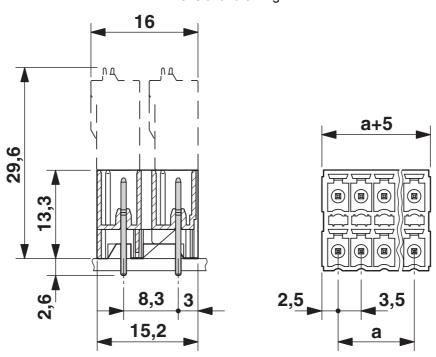


1952843

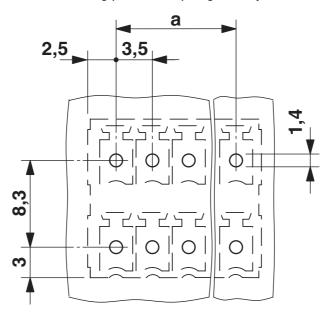
https://www.phoenixcontact.com/us/products/1952843

Drawings

Dimensional drawing



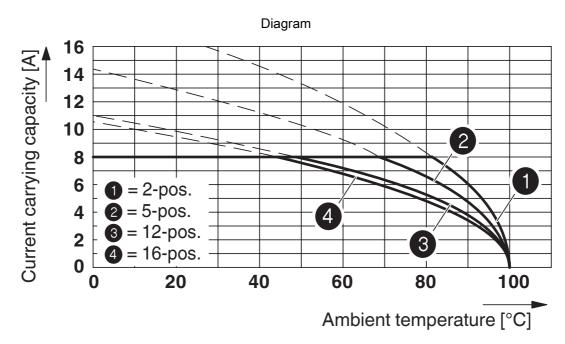
Drilling plan/solder pad geometry



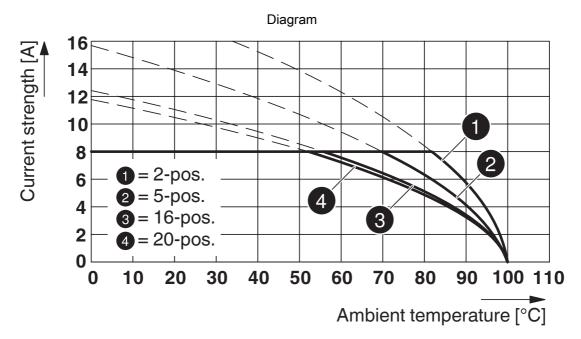


1952843

https://www.phoenixcontact.com/us/products/1952843



Type: FMCD 1,5/...-ST-3,5 with MCDNV 1,5/...-G1-3,5 P...THR



Typ: FMC 1,5/...-ST-3,5 with MCDNV 1,5/...-G1-3,5 P...THR



1952843

https://www.phoenixcontact.com/us/products/1952843

Approvals

To download certificates, visit the product detail page: https://www.phoenixcontact.com/us/products/1952843

CULus Recognized Approval ID: E60425-20110128				
	Nominal voltage $\mathbf{U}_{\mathbf{N}}$	Nominal current I _N	Cross section AWG	Cross section mm ²
Use group B				
	150 V	8 A	-	-
Use group D				
	150 V	8 A	-	-

VDE Zeichengenehmigung Approval ID: 40011723					
		Nominal voltage U _N	Nominal current I _N	Cross section AWG	Cross section mm ²
		160 V	8 A	-	-



1952843

https://www.phoenixcontact.com/us/products/1952843

Classifications

ECLASS

	ECLASS-11.0	27460201			
	ECLASS-12.0	27460201			
	ECLASS-13.0	27460201			
ΕT	ETIM				
	ETIM 9.0	EC002637			
UNSPSC					
	UNSPSC 21.0	39121400			



1952843

https://www.phoenixcontact.com/us/products/1952843

Environmental product compliance

Fulfills EU RoHS substance requirements	Yes, No exemptions
China RoHS	
Environment friendly use period (EFUP)	EFUP-E
	No hazardous substances above the limits
EU REACH SVHC	
REACH candidate substance (CAS No.)	No substance above 0.1 wt%



1952843

https://www.phoenixcontact.com/us/products/1952843

Accessories

CP-MSTB - Coding profile

1734634

https://www.phoenixcontact.com/us/products/1734634

Coding profile, is inserted into the slot on the plug or inverted header, red insulating material



SK 3,81/2,8:FORTL.ZAHLEN - Marker card

0804109

https://www.phoenixcontact.com/us/products/0804109



Marker card, Sheet, white, labeled, horizontal: consecutive numbers 1 ... 10, 11 . .. 20, etc. up to 91 ... (99)100, mounting type: adhesive, for terminal block width: 3.81 mm, lettering field size: 3.81 x 2.8 mm, Number of individual labels: 14



1952843

https://www.phoenixcontact.com/us/products/1952843

FMC 1.5/8-ST-3.5 - PCB connectors

1952322

https://www.phoenixcontact.com/us/products/1952322



PCB connector, nominal cross section: 1.5 mm², color: green, nominal current: 8 A, rated voltage (III/2): 160 V, contact surface: Tin, contact connection type: Socket, number of potentials: 8, number of rows: 1, number of positions: 8, number of connections: 8, product range: FMC 1,5/..-ST, pitch: 3.5 mm, connection method: Push-in spring connection, conductor/PCB connection direction: 0 °, plug-in system: COMBICON MC 1,5, locking: without, mounting: without, type of packaging: packed in cardboard

FMCD 1,5/8-ST-3,5 BK LCBU - PCB connectors

1713445

https://www.phoenixcontact.com/us/products/1713445



PCB connector, nominal cross section: 1.5 mm², color: black, nominal current: 8 A, rated voltage (III/2): 160 V, contact surface: Tin, contact connection type: Socket, number of potentials: 16, number of rows: 2, number of positions: 8, number of connections: 16, product range: FMCD 1,5/..-ST, pitch: 3.5 mm, connection method: Push-in spring connection, conductor/PCB connection direction: 0 °, plug-in system: COMBICON MC 1,5, locking: without, mounting: without, type of packaging: packed in cardboard



1952843

https://www.phoenixcontact.com/us/products/1952843

FMCD 1,5/8-ST-3,5 - PCB connectors

1738869

https://www.phoenixcontact.com/us/products/1738869



PCB connector, nominal cross section: 1.5 mm², color: green, nominal current: 8 A, rated voltage (III/2): 160 V, contact surface: Tin, contact connection type: Socket, number of potentials: 16, number of rows: 2, number of positions: 8, number of connections: 16, product range: FMCD 1,5/..-ST, pitch: 3.5 mm, connection method: Push-in spring connection, conductor/PCB connection direction: 0 °, plug-in system: COMBICON MC 1,5, locking: without, mounting: without, type of packaging: packed in cardboard

FMC 1,5/8-ST-3,5 BK - PCB connectors

1707833

https://www.phoenixcontact.com/us/products/1707833



PCB connector, nominal cross section: 1.5 mm², color: black, nominal current: 8 A, rated voltage (III/2): 160 V, contact surface: Tin, contact connection type: Socket, number of potentials: 8, number of rows: 1, number of positions: 8, number of connections: 8, product range: FMC 1,5/..-ST, pitch: 3.5 mm, connection method: Push-in spring connection, conductor/PCB connection direction: 0 °, plug-in system: COMBICON MC 1,5, locking: without, mounting: without, type of packaging: packed in cardboard



1952843

https://www.phoenixcontact.com/us/products/1952843

FMC 1,5/8-ST-3,5 GY7035 - PCB connectors

1740433

https://www.phoenixcontact.com/us/products/1740433



PCB connector, nominal cross section: 1.5 mm², color: light grey, nominal current: 8 A, rated voltage (III/2): 160 V, contact surface: Tin, contact connection type: Socket, number of potentials: 8, number of rows: 1, number of positions: 8, number of connections: 8, product range: FMC 1,5/..-ST, pitch: 3.5 mm, connection method: Push-in spring connection, conductor/PCB connection direction: 0 °, plug-in system: COMBICON MC 1,5, locking: without, mounting: without, type of packaging: packed in cardboard

FMCD 1,5/8-ST-3,5 GY - PCB connectors

1864901

https://www.phoenixcontact.com/us/products/1864901



PCB connector, nominal cross section: 1.5 mm², color: gray, nominal current: 8 A, rated voltage (III/2): 160 V, contact surface: Tin, contact connection type: Socket, number of potentials: 16, number of rows: 2, number of positions: 8, number of connections: 16, product range: FMCD 1,5/..-ST, pitch: 3.5 mm, connection method: Push-in spring connection, conductor/PCB connection direction: 0 °, plug-in system: COMBICON MC 1,5, locking: without, mounting: without, type of packaging: packed in cardboard

Phoenix Contact 2024 © - all rights reserved https://www.phoenixcontact.com

Phoenix Contact USA 586 Fulling Mill Road Middletown, PA 17057, United States (+717) 944-1300 info@phoenixcon.com