

2203446

https://www.phoenixcontact.com/lt/products/2203446

Please be informed that the data shown in this PDF document is generated from our online catalog. Please find the complete data in the user documentation. Our general terms of use for downloads are valid.



Complete housing for PCBs, fixed to the corner inlays, includes housing half shells, side panels closed, corner inlays with PCB attachment, screws for housing and PCB attachment, black housing with turquoise blue corner inlays

#### Your advantages

- High degree of application flexibility, thanks to the modular housing design
- · Flexible PCB attachment, adapts to virtually all form factors
- · Practical customization options
- Reduced logistics outlay, thanks to components which are compatible with one another

#### Commercial data

Item number	2203446
Packing unit	1 pc
Minimum order quantity	1 pc
Sales key	ACF
Product key	ACFCAA
GTIN	4055626403342
Weight per piece (including packing)	362.6 g
Weight per piece (excluding packing)	170.76 g
Customs tariff number	85389099
Country of origin	DE



2203446

https://www.phoenixcontact.com/lt/products/2203446

### Technical data

#### Notes

General	The housing can be opened a maximum of 10 times.
General	Attach the adhesive pads: Make sure that the surface of the housing is clean, dry, and free of grease. Temperature range: +18°C +30°C / Closing pressure force: 60 N / Closing pressure time: 3 s

### Product properties

Product type	Complete housing
Product family	UCS 125-87
Туре	Tall design (CCD)
Housing type	Universal housings
Ventilation openings present	no
Housing series	UCS

#### **Dimensions**

Dimensional drawing	h h	
Width	125 mm	
Height	87 mm	
Depth	67 mm	
Dimensions	100 mm x 62 mm (Maximum circuit board dimensions)	
PCB design		
PCB thickness	0.8 mm 3 mm	

### Material specifications

Color (Housing)	black (RAL 9005)
Color (Corner inlay)	turquoise green (RAL 5018)
Flammability rating according to UL 94	V0
CTI according to IEC 60112	225
Insulating material	PC
Surface characteristics	untreated
Housing material	PC

#### Environmental and real-life conditions

Power dissipation single housing for 20 °C

Toward allos patient outgoing for 20 o	
Ambient temperature	20 °C
Reduction factor	1



2203446

https://www.phoenixcontact.com/lt/products/2203446

Mechanical strength / tumbling barrel

Mounting position	vertical
Power dissipation	10.7 W
Power dissipation single housing for 30 °C	
Ambient temperature	30 °C
Reduction factor	0.81
Mounting position	vertical
Power dissipation	8.7 W
Power dissipation single housing for 40 °C	
Ambient temperature	40 °C
Reduction factor	0.64
Mounting position	vertical
Power dissipation	6.8 W
Davis dissination single haveing for 50 °C	
Power dissipation single housing for 50 °C	50 °C
Ambient temperature  Reduction factor	50 °C 0.5
	vertical
Mounting position  Power dissipation	5.3 W
rower dissipation	5.5 VV
Power dissipation single housing for 60 °C	
Ambient temperature	60 °C
Reduction factor	0.38
Mounting position	vertical
Power dissipation	4.1 W
Vibration test	
Specification	IEC 60068-2-6:2007-12
Frequency	10 - 150 - 10 Hz
Sweep speed	1 octave/min
Amplitude	0.15 mm (10 Hz 58.1 Hz)
Acceleration	2g (58.1 Hz 150 Hz)
Test duration per axis	2.5 h
Test directions	X-, Y- and Z-axis
Glow-wire test	
Specification	IEC 60695-2-11:2014-02
Temperature	850 °C
Time of exposure	30 s
Thermal stability / ball thrust test	
Specification	IEC 60695-10-2:2014-02
Temperature	125 °C
Test duration	1 h
Force	20 N



2203446

https://www.phoenixcontact.com/lt/products/2203446

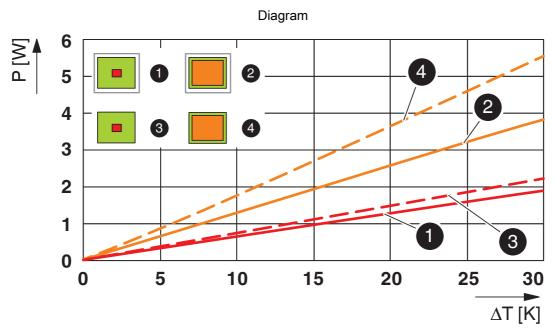
Specification	IEC 60068-2-31:2008-05
Height of fall	50 cm
Frequency	50
Shocks	
Specification	IEC 60068-2-27:2008-02
Pulse shape	Half-sine
Acceleration	15g
Shock duration	11 ms
Number of shocks per direction	3
Test directions	X-, Y- and Z-axis (pos. and neg.)
est for substances that would hinder coating with paint or	r varnish
Specification	VW PV 3.10.7:2005-02
Result	Test passed
Degree of protection (IP code)	
Specification	IEC 60529:1989-11 + AMD 1:1999-11 + AMD 2:2013-08
Result, degree of protection, IP code	IP40
Ambient conditions	
Max. IP code to attain	IP40
Ambient temperature (operation)	-40 °C 105 °C (depending on power dissipation)
Ambient temperature (storage/transport)	-40 °C 55 °C
Ambient temperature (assembly)	-5 °C 100 °C
Relative humidity (storage/transport)	80 %
B data	
Number of PCB holders	1
Type of PCB mount	Bolt mounting
Total PCB surface	6000 mm²
Thickness of the PCB	0.8 mm 3 mm
Note on PCB holders	This product is prepared for a printed-circuit board. Additional printed-circuit boards can be mounted using adhesive pads (accessories).
unting	
Mounting type	Screw mounting
Mounting position	any
Tightening torque / speed	Screw connection between housing halves: 1.2 Nm-1.4 Nm / 50 rpm-1000 rpm
	Mounting of PCB on corner feeder: 0.4 Nm-0.5 Nm / 500 rpm-1000 rpm
ckaging specifications	
Type of packaging	Box packaging
71	F



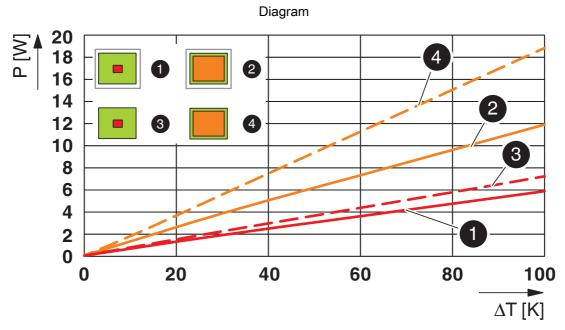
2203446

https://www.phoenixcontact.com/lt/products/2203446

### Drawings



Power dissipation diagram for 0 K  $\dots$  30 K

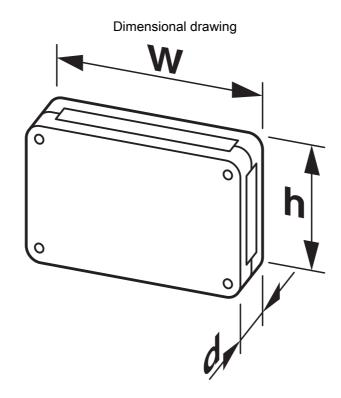


Power dissipation diagram for 0 K ... 100 K



2203446

https://www.phoenixcontact.com/lt/products/2203446



Schematic representation – for additional information, see product range drawing in the Download Center



2203446

https://www.phoenixcontact.com/lt/products/2203446

### **Approvals**

🎨 To download certificates, visit the product detail page: https://www.phoenixcontact.com/lt/products/2203446



**UL Recognized**Approval ID: FILE E 240868



2203446

https://www.phoenixcontact.com/lt/products/2203446

### Classifications

#### **ECLASS**

	ECLASS-11.0	27182702
	ECLASS-13.0	27190603
ETIM		
	ETIM 9.0	EC001031
	Johan	
UNSPSC		
	UNSPSC 21.0	31261500



2203446

https://www.phoenixcontact.com/lt/products/2203446

### Environmental product compliance

China RoHS	Environmentally friendly use period: unlimited = EFUP-e
	No hazardous substances above threshold values

Phoenix Contact 2024 © - all rights reserved https://www.phoenixcontact.com

Phoenix Contact UAB Svitrigailos str. 11B 03228 Vilnius +370 5 2106321 balticinfo@phoenixcontact.com