

2981130

https://www.phoenixcontact.com/in/products/2981130

Please be informed that the data shown in this PDF document is generated from our online catalog. Please find the complete data in the user documentation. Our general terms of use for downloads are valid.



Safety relay for emergency stop and safety door monitoring up to SIL 3 or Cat. 4, PL e in accordance with EN ISO 13849, automatic or manual activation, 3 N/O contacts, 1 N/C contact, 2 N/O contacts with a fixed dropout delay of 0.5, pluggable Push-in terminal block

Your advantages

- · Fixed delay times of 0.5 s
- · 3 undelayed and 2 dropout delay contacts
- 1- and 2-channel control
- · For emergency stop and safety door monitoring, plus evaluation of light grids
- · Manually monitored and automatic activation

Commercial data

Item number	2981130
Packing unit	1 pc
Minimum order quantity	1 pc
Note	Made to order (non-returnable)
Sales key	DNA
Product key	DNA132
Catalog page	Page 230 (C-6-2019)
GTIN	4017918953003
Weight per piece (including packing)	411.1 g
Weight per piece (excluding packing)	408.7 g
Customs tariff number	85371098
Country of origin	DE



https://www.phoenixcontact.com/in/products/2981130

Technical data

Product properties

Product type	Safety relays
Application	Emergency stop
	Safety door
	Light grid
Mechanical service life	10x 10 ⁶ cycles
Relay type	Electromechanical relay with force-guided contacts in accordance with IEC/EN 61810-3

Electrical properties

Maximum power dissipation for nominal condition	3.6 W
Nominal operating mode	100% operating factor
Air clearances and creepage distances between the power circuits	
Rated insulation voltage	250 V AC
Rated surge voltage/insulation	Basic insulation 4 kV: between all current paths and housing Safe isolation, reinforced insulation 6 kV: between 13/14, 23/24, 33/34, and the remaining current paths between 13/14, 23/24, 33/34 among one another

Input data

ated control circuit supply voltage U _S	24 V DC -15 % / +10 %
Power consumption at U _S	typ. 3.6 W
Rated control supply current I _S	typ. 150 mA
Inrush current	200 mA (at U _S)
	< 40 mA (with U _s /I _x to S10)
	< 150 mA (with U_s/I_x to S12)
	> -60 mA (with U_s/I_x to S22)
	< 40 mA (with U _s /I _x to S34)
	< 40 mA (with U_s/I_x to S35)
Current consumption	< 40 mA (with U _s /I _x to S10)
	< 40 mA (with U _s /I _x to S12)
	> -40 mA (with U_s/I_x to S22)
	0 mA (with U _s /I _x to S34)
	< 5 mA (with U _s /I _x to S35)
/oltage at input/start and feedback circuit	24 V DC -15 % / +10 %
Filter time	1 ms (at A1 in the event of voltage dips at $\rm U_{s})$
	max. 1.5 ms (at S10, S12; test pulse width)
	7.5 ms (at S10, S12; test pulse rate)
	Test pulse rate = 5 x Test pulse width
Гурісаl response time	< 600 ms (automatic start)

PHŒNIX ICONTACT



2981130

https://www.phoenixcontact.com/in/products/2981130

	< 70 ms (manual start)
Typ. starting time with U_s	< 600 ms (when controlled via A1)
Typical release time	< 20 ms (when controlled via S11/S12 and S21/S22)
	< 20 ms (when controlled via A1)
Concurrence	ω
Recovery time	<1s
Delay time	K3(t), K4(t) fixed depending on model
Maximum switching frequency	0.5 Hz
Protective circuit	Surge protection; Suppressor diode
Max. permissible overall conductor resistance	approx. 11 Ω (Input and start circuits at ${\rm U}_S)$
Operating voltage display	1 x green LED
Status display	4 x green LEDs

Output data

Contact switching type	5 enabling current paths
	1 signaling current path
Contact material	AgSnO ₂
Maximum switching voltage	250 V AC/DC (Observe the load curve)
Minimum switching voltage	5 V AC/DC
Limiting continuous current	6 A (N/O contact, pay attention to the derating)
	6 A (N/C contact)
Maximum inrush current	20 A ($\Delta t \le 100$ ms, undelayed contacts)
	8 A (delayed contacts)
Inrush current, minimum	10 mA
Sq. Total current	55 A ² (observe derating)
Interrupting rating (ohmic load) max.	144 W (24 V DC, т = 0 ms)
	288 W (48 V DC, τ = 0 ms)
	110 W (110 V DC, τ = 0 ms, delayed contacts: 77 W)
	88 W (220 V DC, τ = 0 ms)
	1500 VA (250 V AC, τ = 0 ms, delayed contacts: 2000 VA)
Maximum interrupting rating (inductive load)	42 W (24 V DC, T = 40 ms, delayed contacts: 48 W)
	42 W (48 V DC, T = 40 ms, delayed contacts: 40 W)
	42 W (110 V DC, τ = 40 ms, delayed contacts: 35 W)
Switching capacity min.	50 mW
Switching capacity (360/h cycles)	4 A (24 V DC)
	4 A (230 V AC)
Switching capacity (3600/h cycles)	2.5 A (24 V (DC13))
	3 A (230 V (AC15))
Output fuse	10 A gL/gG (N/O contact)
	6 A gL/gG (N/C contact)

Connection data

Connection technology



2981130

https://www.phoenixcontact.com/in/products/2981130

pluggable	yes
Conductor connection	
Connection method	Push-in connection
Conductor cross section, rigid	0.2 mm ² 1.5 mm ²
Conductor cross section, flexible	0.2 mm ² 1.5 mm ²
Conductor cross section AWG	24 16
Stripping length	8 mm
Dimensions	
Width	45 mm
Height	112 mm
Depth	114.5 mm
Material specifications	
Color	yellow
Housing material	PBT
Characteristics	
Safety data	2
Stop category	0
	1
Safety data: EN ISO 13849	
Category	4 (Undelayed contacts)
	3 (delayed contacts)
Performance level (PL)	e (for delayed contacts PL d)
Safety data: IEC 61508 - High demand	
Safety Integrity Level (SIL)	3 (for delayed contacts SIL 2)
Safety data: IEC 61508 - Low demand	
Safety Integrity Level (SIL)	3 (for delayed contacts SIL 2)
Safety data: EN IEC 62061	
Safety Integrity Level (SIL)	3 (for delayed contacts SIL 2)
Environmental and real-life conditions	
Ambient conditions	
Degree of protection	IP20
Min. degree of protection of inst. location	IP54
Ambient temperature (operation)	-20 °C 55 °C (observe derating)
Ambient temperature (storage/transport)	-40 °C 70 °C
Maximum altitude	≤ 2000 m (Above sea level)
Max. permissible humidity (storage/transport)	75 % (on average, 85% infrequently, non-condensing)
Max. permissible relative humidity (operation)	75 % (on average, 85% infrequently, non-condensing)



2981130

https://www.phoenixcontact.com/in/products/2981130

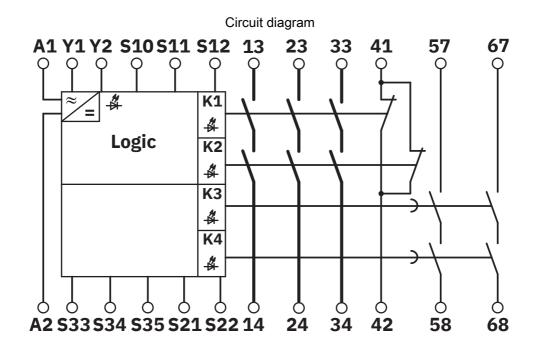
Shock	15g	
Vibration (operation)	10 Hz 150 Hz, 2g	
pprovals		
CE		
Certificate	CE-compliant	
tandards and regulations Air clearances and creepage distances between the pow	vor eizevite	
All clearances and creepage distances between the pow		
Standards/regulations	DIN EN 50178/VDE 0160	
Standards/regulations		
Standards/regulations	DIN EN 50178/VDE 0160	

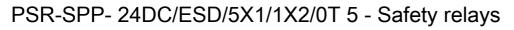


2981130

https://www.phoenixcontact.com/in/products/2981130

Drawings





2981130

https://www.phoenixcontact.com/in/products/2981130

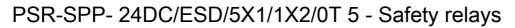


Classifications

UNSPSC

UNSPSC 21.0

39122205



2981130

https://www.phoenixcontact.com/in/products/2981130

Environmental product compliance

China RoHS

Environmentally Friendly Use Period = 50 years For information on hazardous substances, refer to the manufacturer's declaration available under "Downloads"

Phoenix Contact 2024 © - all rights reserved https://www.phoenixcontact.com

PHOENIX CONTACT (I) Pvt. Ltd. A-58/2, Okhla Industrial Area, Phase - II, New Delhi-110 020

+91.1275.71420 info@phoenixcontact.co.in