3045334

https://www.phoenixcontact.com/us/products/3045334



Please be informed that the data shown in this PDF document is generated from our online catalog. Please find the complete data in the user documentation. Our general terms of use for downloads are valid.



Plug, nom. voltage: 500 V, nominal current: 24 A, number of positions: 1, connection method: Screw connection, Rated cross section: 2.5 mm², cross section: 0.14 mm²- 4 mm², color: green-vellow

Product description

Connector element left, left housing without engagement pin, right opened without cover

Your advantages

- · Can be bridged with FBS ... standard bridges
- · The screw plugs can be combined with COMBI terminal blocks with all forms of connection technology and are available in two versions
- The COMBI plugs for self-assembly provide solutions that users can implement themselves
- The plugs are assembled directly on site by snapping together 1-position plug elements
- The connected conductors can be led directly into the cable duct to save space

Commercial data

Item number	3045334
Packing unit	50 pc
Minimum order quantity	50 pc
Sales key	BE01
Product key	BE1144
Catalog page	Page 307 (C-1-2019)
GTIN	4046356055543
Weight per piece (including packing)	5.14 g
Weight per piece (excluding packing)	4 g
Customs tariff number	85366990
Country of origin	TR



https://www.phoenixcontact.com/us/products/3045334



Technical data

Product properties

Torminal plus
Terminal plug
1
5.2 mm
1
08
III
3

Electrical properties

B. C. L. W.	0.177
Rated surge voltage	6 KV

Connection data

Nominal cross section	2.5 mm²
Screw thread	M3
Tightening torque	0.5 0.6 Nm
Stripping length	9 mm
Internal cylindrical gage	A3
Connection in acc. with standard	IEC 61984
Conductor cross section rigid	0.14 mm² 4 mm²
Cross section AWG	26 12 (converted acc. to IEC)
Conductor cross section flexible	0.14 mm² 4 mm²
Conductor cross section, flexible [AWG]	26 12 (converted acc. to IEC)
Conductor cross-section flexible (ferrule without plastic sleeve)	0.14 mm² 2.5 mm²
Flexible conductor cross section (ferrule with plastic sleeve)	0.14 mm² 2.5 mm²
2 conductors with same cross section, solid	0.14 mm² 1.5 mm²
2 conductors with same cross section, flexible	0.14 mm² 1.5 mm²
2 conductors with same cross section, flexible, with ferrule without plastic sleeve	0.14 mm² 1.5 mm²
2 conductors with the same cross section, flexible, with TWIN ferrule with plastic sleeve	0.5 mm² 1 mm²
Nominal current	24 A
Maximum load current	24 A (with 4 mm² conductor cross section)
Nominal voltage	500 V
Nominal cross section	2.5 mm²

Dimensions

Width	5.2 mm
Height	20.5 mm



https://www.phoenixcontact.com/us/products/3045334



Depth	47 mm
Length	20.5 mm
Pitch	5.2 mm

Material specifications

Color	green-yellow
Flammability rating according to UL 94	V0
Insulating material group	1
Insulating material	PA
Static insulating material application in cold	-60 °C
Temperature index of insulation material (DIN EN 60216-1 (VDE 0304-21))	130 °C
Relative insulation material temperature index (Elec., UL 746 B)	130 °C
Fire protection for rail vehicles (DIN EN 45545-2) R22	HL 1 - HL 3
Fire protection for rail vehicles (DIN EN 45545-2) R23	HL 1 - HL 3
Fire protection for rail vehicles (DIN EN 45545-2) R24	HL 1 - HL 3
Fire protection for rail vehicles (DIN EN 45545-2) R26	HL 1 - HL 3
Calorimetric heat release NFPA 130 (ASTM E 1354)	28 MJ/kg
Surface flammability NFPA 130 (ASTM E 162)	passed
Specific optical density of smoke NFPA 130 (ASTM E 662)	passed
Smoke gas toxicity NFPA 130 (SMP 800C)	passed

Environmental and real-life conditions

Ambient conditions

Ambient temperature (operation)	-60 °C (max. operating temperature see derating curve)
Ambient temperature (storage/transport)	-25 °C 60 °C (for a short time, no longer than 24 h, -60 °C to +70 °C)
Ambient temperature (assembly)	-5 °C 70 °C
Ambient temperature (actuation)	-5 °C 70 °C
Permissible humidity (operation)	20 % 90 %
Permissible humidity (storage/transport)	30 % 70 %

Standards and regulations

Connection in acc. with standard	IEC 61984




https://www.phoenixcontact.com/us/products/3045334



Drawings

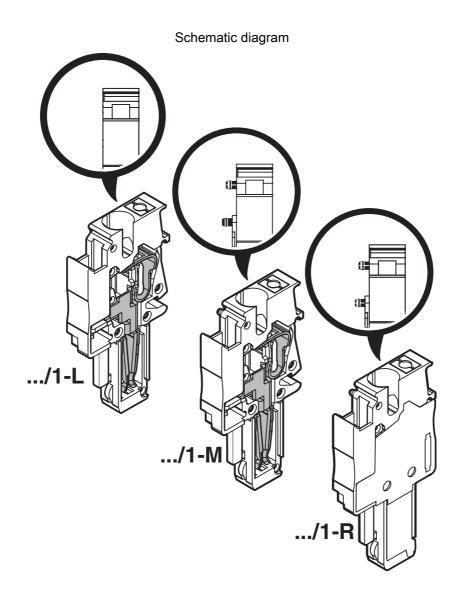
Circuit diagram





https://www.phoenixcontact.com/us/products/3045334

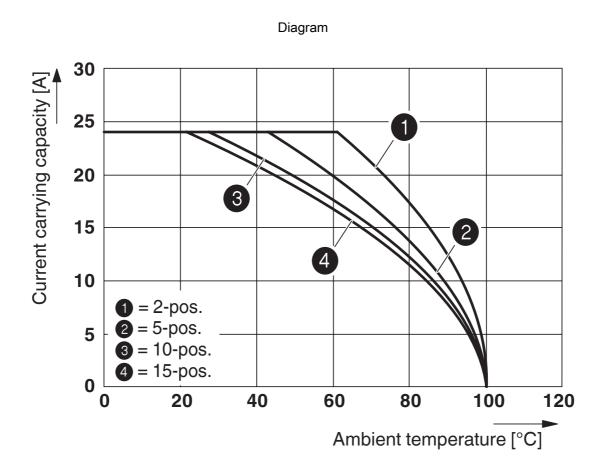






https://www.phoenixcontact.com/us/products/3045334





The figure shows the derating curve of the UT 2,5/1P... terminal block in connection with the UPBV 2,5 plug



https://www.phoenixcontact.com/us/products/3045334



Approvals

To download certificates, visit the product detail page: https://www.phoenixcontact.com/us/products/3045334



EAC

Approval ID: RU C-DE.BL08.B.00511

cULus Recog Approval ID: E604				
	Nominal voltage U _N	Nominal current I _N	Cross section AWG	Cross section mm ²
Jse group B				
	600 V	20 A	26 - 12	-
Multi-conductor connection	600 V	20 A	26 - 16	-
Jse group C				
	600 V	20 A	26 - 12	-
Multi-conductor connection	600 V	20 A	26 - 16	-
Use group D				
	600 V	5 A	26 - 12	-
Multi-conductor connection	600 V	5 A	26 - 16	-



https://www.phoenixcontact.com/us/products/3045334



Classifications

UNSPSC 21.0

ECLASS

ECLASS	-11.0	27141151
ECLASS	-12.0	27141151
ECLASS	-13.0	27250306
ETIM		
ETIM 9.0		EC002021
UNSPSC		

39121400



https://www.phoenixcontact.com/us/products/3045334



Environmental product compliance

EU RoHS

20 1.0.10	
Fulfills EU RoHS substance requirements	Yes
Exemption	6(c)
China RoHS	
Environment friendly use period (EFUP)	EFUP-50
	An article-related China RoHS declaration table can be found in the download area for the respective article under "Manufacturer declaration". For all articles with EFUP-E, no China RoHS declaration table issued and required.
EU REACH SVHC	
REACH candidate substance (CAS No.)	Lead(CAS: 7439-92-1)
SCIP	0f1a9da6-322d-4c69-a479-a662462ba812

Phoenix Contact 2024 © - all rights reserved https://www.phoenixcontact.com

Phoenix Contact USA 586 Fulling Mill Road Middletown, PA 17057, United States (+717) 944-1300 info@phoenixcon.com