Data sheet 3RA2110-1AE15-1AP0

0101110



Load feeder fuseless, Direct-on-line starting 400 V AC, Size S00 1.10...1.60 A 230 V AC Spring-type terminal for installation on standard mounting rail (also fulfills type of coordination 1) Type of coordination 2, Iq = 150 kA 1 NO (contactor)

product brand name	SIRIUS	
product designation	Direct (on-line) starter	
design of the product	for standard rail or screw mounting	
product type designation	3RA21	
manufacturer's article number		
 of the supplied contactor 	3RT2015-2AP01	
 of the supplied circuit-breakers 	3RV2011-1AA20	
 of the supplied link module 	3RA2911-2AA00	
General technical data		
size of the circuit-breaker	S00	
size of load feeder	S00	
power loss [W] for rated value of the current		
 at AC in hot operating state per pole 	2.6 W	
without load current share typical	4.2 W	
insulation voltage with degree of pollution 3 at AC rated value	690 V	
surge voltage resistance rated value	6 kV	
degree of protection NEMA rating	other	
shock resistance according to IEC 60068-2-27	6g / 11 ms	
mechanical service life (operating cycles) of contactor typical	30 000 000	
type of assignment	2	
type of protection according to ATEX directive 2014/34/EU	Ex II (2) GD	
certificate of suitability according to ATEX directive 2014/34/EU	DMT 02 ATEX F 001	
reference code according to IEC 81346-2:2019	Q	
Substance Prohibitance (Date)	10/01/2009	
Ambient conditions		
ambient temperature		
 during operation 	-20 +60 °C	
during storage	-50 +80 °C	
during transport	-50 +80 °C	
temperature compensation	-20 +60 °C	
relative humidity during operation	10 95 %	
Main circuit		
number of poles for main current circuit	3	
design of the switching contact	electromechanical	
adjustable current response value current of the current- dependent overload release	1.1 1.6 A	
operating voltage		
• rated value	690 V	
 at AC-3 rated value maximum 	690 V	
 at AC-3e rated value maximum 	690 V	

anagating funguianous rated scales	E0 60 Hz
operating frequency rated value	50 60 Hz
operational current	16 A
at AC-3 at 400 V rated value at AC-3 at 400 V rated value	1.6 A
at AC-3e at 400 V rated value	1.6 A
operating power	
• at AC-3	550 W
— at 400 V rated value	550 W
• at AC-3e	550 kW
— at 400 V rated value Control circuit/ Control	OOU KVV
	AC
type of voltage of the control supply voltage control supply voltage at AC	
at 50 Hz rated value	230 V
at 50 Hz rated value at 50 Hz rated value	230 V 230 230 V
at 50 Hz rated value at 60 Hz rated value	230 V
at 60 Hz rated value at 60 Hz rated value	230 v 230 230 V
	4.2 VA
apparent holding power of magnet coil at AC • at 50 Hz	4.2 VA 4.2 VA
• at 50 Hz	4.2 VA 3.3 VA
inductive power factor with the holding power of the coil	0.25
at 50 Hz	0.25
• at 50 Hz	0.25
at 60 Hz Auxiliary circuit	
product extension auxiliary switch	Yes
Protective and monitoring functions	
trip class	CLASS 10
design of the overload release	thermal (bimetallic)
response value current of instantaneous short-circuit trip unit	21 A
response value current of instantaneous short-circuit trip unit UL/CSA ratings	2.17
full-load current (FLA) for 3-phase AC motor	
at 480 V rated value	1.6 A
at 480 V rated valueat 600 V rated value	1.6 A
at 600 V rated value yielded mechanical performance [hp]	
for single-phase AC motor	
tor single-phase AC motor — at 230 V rated value	0.1 hp
at 230 v rated value for 3-phase AC motor	np
tor 3-pnase AC motor — at 220/230 V rated value	0.5 hp
— at 460/480 V rated value	1 hp
— at 460/480 V rated value — at 575/600 V rated value	1 hp
— at 575/600 V rated value Short-circuit protection	····
product function short circuit protection	Yes
design of the short-circuit trip	
conditional short-circuit current (Iq)	magnetic
at 400 V according to IEC 60947-4-1 rated value	150 000 A
at 400 V according to IEC 60947-4-1 rated value Installation/ mounting/ dimensions	
	vertical
mounting position	vertical screw and span-on mounting onto 35 mm DIN rail
fastening method	screw and snap-on mounting onto 35 mm DIN rail
height width	198 mm 45 mm
	97 mm
depth required spacing	Or Hilli
required spacing	
for grounded parts — forwards	20 mm
— backwards	0 mm
— upwards	50 mm
— at the side	20 mm
— downwards	10 mm
• for live parts	20 mm
— forwards — backwards	20 mm
	0 mm

— upwards	50 mm
— downwards	10 mm
— at the side	20 mm
Connections/ Terminals	
type of electrical connection	
 for main current circuit 	spring-loaded terminals
 for auxiliary and control circuit 	spring-loaded terminals
Safety related data	
B10 value with high demand rate according to SN 31920	1 000 000
proportion of dangerous failures	
 with high demand rate according to SN 31920 	73 %
touch protection on the front according to IEC 60529	finger-safe, for vertical contact from the front
Communication/ Protocol	
protocol is supported	
 PROFINET IO protocol 	No
PROFIsafe protocol	No
protocol is supported AS-Interface protocol	No
Certificates/ approvals	
General Product Approval	For use in hazard-

Confirmation











Test Certificates

Marine / Shipping

Type Test Certificates/Test Report

Special Test Certificate









Marine / Shipping other Railway







Confirmation

Vibration and Shock

Further information

Siemens has decided to exit the Russian market (see here).

https://press.siemens.com/global/en/pressrelease/siemens-wind-down-russian-business

Siemens is working on the renewal of the current EAC certificates.

Please contact your local Siemens office on the status of validity of the EAC certification if you intend to import or offer to supply these products to an EAC relevant market (other than the sanctioned EAEU member states Russia or Belarus).

Information on the packaging

https://support.industry.siemens.com/cs/ww/en/view/109813875

Information- and Downloadcenter (Catalogs, Brochures,...)

https://www.siemens.com/ic10

Industry Mall (Online ordering system)

https://mall.industry.siemens.com/mall/en/en/Catalog/product?mlfb=3RA2110-1AE15-1AP0

Cax online generator

http://support.automation.siemens.com/WW/CAXorder/default.aspx?lang=en&mlfb=3RA2110-1AE15-1AP0

Service&Support (Manuals, Certificates, Characteristics, FAQs,...)

https://support.industry.siemens.com/cs/ww/en/ps/3RA2110-1AE15-1AP0

 $Image\ database\ (product\ images,\ 2D\ dimension\ drawings,\ 3D\ models,\ device\ circuit\ diagrams,\ EPLAN\ macros,\ ...)$

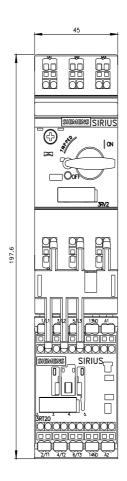
http://www.automation.siemens.com/bilddb/cax_de.aspx?mlfb=3RA2110-1AE15-1AP0&lang=en

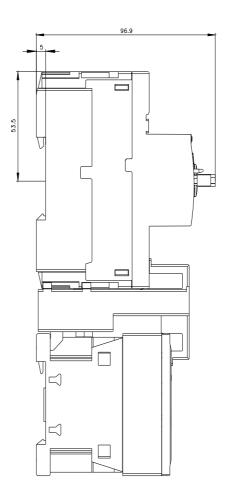
Characteristic: Tripping characteristics, I²t, Let-through current

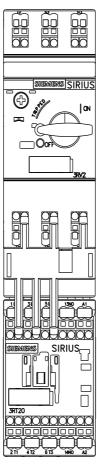
https://support.industry.siemens.com/cs/ww/en/ps/3RA2110-1AE15-1AP0/char

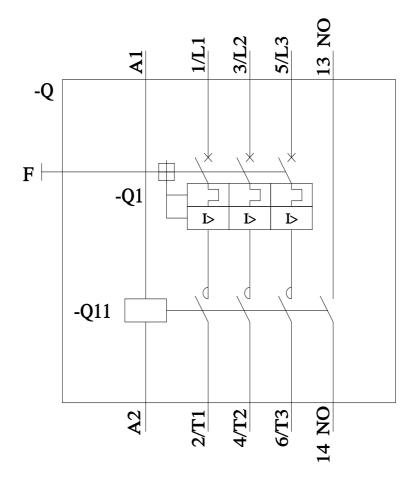
Further characteristics (e.g. electrical endurance, switching frequency)

http://www.automation.siemens.com/bilddb/index.aspx?view=Search&mlfb=3RA2110-1AE15-1AP0&objecttype=14&gridview=view1









last modified: 4/17/2023 🖸