3RA2125-0GA23-0AK6

Data sheet



Fuseless motor starter Direct start 600VAC Size S0 0.45-0.63A 110/120VAC 50/60HZ screw connection For screw mounting Or 35 mm rail-mounting Type of coordination 2 IQ = 150 KA Also full fills type Of coordination 1 1NO+1NC (MSP) 1NO+1NC (contactor)

product brand name	SIRIUS		
product designation	non-fused motor starter 3RA2		
design of the product	direct starter		
manufacturer's article number			
 of the supplied contactor 	3RT2023-1AK60		
 of the supplied circuit-breakers 	3RV2011-0GA15		
 of the supplied link module 	3RA2921-1AA00		
General technical data			
size of the circuit-breaker	S00		
size of load feeder	S0		
product extension auxiliary switch	Yes		
insulation voltage with degree of pollution 3 at AC rated value	690 V		
degree of pollution	3		
surge voltage resistance rated value	6 kV		
shock resistance according to IEC 60068-2-27	6g / 11 ms		
mechanical service life (operating cycles) of contactor typical	10 000 000		
type of assignment	2		
Ambient conditions			
ambient temperature			
 during operation 	-20 +60 °C		
during storage	-50 +80 °C		
 during transport 	-55 +80 °C		
Main circuit			
number of poles for main current circuit	3		
design of the switching contact	electromechanical		
adjustable current response value current of the current- dependent overload release	0.45 0.63 A		
operating voltage			
• rated value	690 V		
 at AC-3 rated value maximum 	690 V		
operating frequency rated value	50 60 Hz		
operational current at AC-3 at 400 V rated value	0.6 A		
operating power at AC-3			
• at 400 V rated value	180 W		
• at 500 V rated value	180 W		
• at 690 V rated value	250 W		
Control circuit/ Control			
control supply voltage at AC			
• at 50 Hz rated value	110 V		
• at 50 Hz rated value	88 121 V		

at 60 Hz rated value		120 V				
at 60 Hz rated value at 60 Hz rated value		96				
apparent holding power of magnet coil at AC		7.2 V				
inductive power factor with the holding power	of the soil	0.28				
Auxiliary circuit	or the con	0.20		_		
· · · · · · · · · · · · · · · · · · ·		2				
number of NC contacts for auxiliary contacts		2				
number of NO contacts for auxiliary contacts				_		
Protective and monitoring functions		01.40	0.40			
trip class		CLASS 10				
design of the overload release		thermal (bimetallic)				
response value current of instantaneous short-circ	cuit trip unit	8.19 /	A			
Short-circuit protection						
product function short circuit protection		Yes	Yes			
design of the short-circuit trip		magnetic				
conditional short-circuit current (Iq)						
• at 400 V according to IEC 60947-4-1 rated	value	153 000 A				
Installation/ mounting/ dimensions						
mounting position		vertic	al			
fastening method		Snap-	mounted to DIN rail or screw-mounted with addition	nal push-in lug		
height		193.1	mm			
width		45 mr	n			
depth		97.1 mm				
required spacing						
 for grounded parts 						
— forwards		10 mr	n			
— backwards		0 mm				
— upwards		30 mr	n			
— at the side		9 mm				
— downwards		10 mr	n			
for live parts						
— forwards		10 mm				
— backwards		0 mm				
— upwards		30 mm				
— downwards		10 mm				
— at the side		9 mm				
Connections/ Terminals		O IIIIII				
		ecrev	type terminals			
type of electrical connection for main current circuit type of connectable conductor cross-sections for main contacts			screw-type terminals			
stranded	main contacts	1 1	1 10 mm², 2x (2.5 6 mm²)			
connectable conductor cross-section for main contacts finely stranded with core end processing			1 6 mm²			
Safety related data						
B10 value with high demand rate according to SN 31920		1 000	1 000 000			
proportion of dangerous failures with high demand rate according to SN 31920		73 %				
protection class IP on the front according to IEC 60529		IP20	IP20			
-			finger-safe, for vertical contact from the front			
Certificates/ approvals						
General Product Approval For use in hazard- ous locations Declaration of Conformity other						

Confirmation









Confirmation

Further information

Siemens has decided to exit the Russian market (see here).

https://press.siemens.com/global/en/pressrelease/siemens-wind-down-russian-business

Siemens is working on the renewal of the current EAC certificates.

Please contact your local Siemens office on the status of validity of the EAC certification if you intend to import or offer to supply these products to an EAC relevant market (other than the sanctioned EAEU member states Russia or Belarus).

Information on the packaging

https://support.industry.siemens.com/cs/ww/en/view/109813875

Information- and Downloadcenter (Catalogs, Brochures,...)

https://www.siemens.com/ic10

Industry Mall (Online ordering system)

https://mall.industry.siemens.com/mall/en/en/Catalog/product?mlfb=3RA2125-0GA23-0AK6

Cax online generator

http://support.automation.siemens.com/WW/CAXorder/default.aspx?lang=en&mlfb=3RA2125-0GA23-0AK6

Service&Support (Manuals, Certificates, Characteristics, FAQs,...)

https://support.industry.siemens.com/cs/ww/en/ps/3RA2125-0GA23-0AK6

 $Image\ database\ (product\ images,\ 2D\ dimension\ drawings,\ 3D\ models,\ device\ circuit\ diagrams,\ EPLAN\ macros,\ ...)$

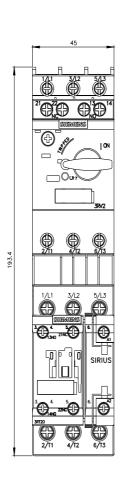
http://www.automation.siemens.com/bilddb/cax_de.aspx?mlfb=3RA2125-0GA23-0AK6&lang=en

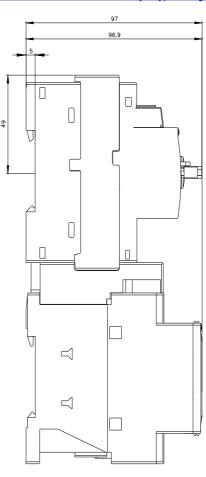
Characteristic: Tripping characteristics, I2t, Let-through current

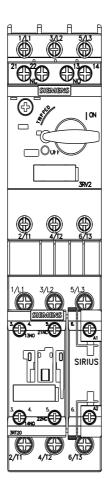
https://support.industry.siemens.com/cs/ww/en/ps/3RA2125-0GA23-0AK6/char

Further characteristics (e.g. electrical endurance, switching frequency)

http://www.automation.siemens.com/bilddb/index.aspx?view=Search&mlfb=3RA2125-0GA23-0AK6&objecttype=14&gridview=view1







last modified: 12/15/2020 🖸