3RA2125-1DA23-0AP6

Data sheet



Fuseless motor starter Direct start 600VAC Size S0 2.2-3.2A 220/240VAC 50/60HZ screw connection For screw mounting Or 35 mm rail-mounting Type of coordination 2 IQ = 150 KA Also full fills type Of coordination 1 1NO+1NC (MSP) 1NO+1NC (contactor)

product brand name	SIRIUS		
product designation	non-fused motor starter 3RA2		
design of the product	direct starter		
manufacturer's article number			
 of the supplied contactor 	3RT2023-1AP60		
 of the supplied circuit-breakers 	3RV2011-1DA15		
 of the supplied link module 	3RA2921-1AA00		
General technical data			
size of the circuit-breaker	S00		
size of load feeder	S0		
product extension auxiliary switch	Yes		
insulation voltage with degree of pollution 3 at AC rated value	690 V		
degree of pollution	3		
surge voltage resistance rated value	6 kV		
shock resistance according to IEC 60068-2-27	6g / 11 ms		
mechanical service life (operating cycles) of contactor typical	10 000 000		
type of assignment	2		
Ambient conditions			
ambient temperature			
 during operation 	-20 +60 °C		
during storage	-50 +80 °C		
during transport	-55 +80 °C		
Main circuit			
number of poles for main current circuit	3		
design of the switching contact	electromechanical		
adjustable current response value current of the current- dependent overload release	2.2 3.2 A		
operating voltage			
rated value	690 V		
at AC-3 rated value maximum	690 V		
operating frequency rated value	50 60 Hz		
operational current at AC-3 at 400 V rated value	2.7 A		
operating power at AC-3			
• at 400 V rated value	1 100 W		
• at 500 V rated value	1 500 W		
Control circuit/ Control			
control supply voltage at AC			
at 50 Hz rated value	220 V		
• at 50 Hz rated value	176 242 V		
at 60 Hz rated value	240 V		

at 60 Hz rated value		192 264 V				
apparent holding power of magnet coil at AC		7.2 VA				
inductive power factor with the holding power	of the coil	0.28				
Auxiliary circuit						
number of NC contacts for auxiliary contacts	:	2				
number of NO contacts for auxiliary contacts	:	2				
Protective and monitoring functions						
trip class		CLASS 10				
design of the overload release	1	thermal (bimetallic)				
response value current of instantaneous short-cir	cuit trip unit	41.6 A				
UL/CSA ratings						
full-load current (FLA) for 3-phase AC motor						
• at 480 V rated value	:	2.8 A				
at 600 V rated value	:	3.16 A				
yielded mechanical performance [hp]						
• for single-phase AC motor						
— at 110/120 V rated value		0.1 hp				
— at 230 V rated value		0.25 hp				
• for 3-phase AC motor		0.5.bs				
— at 220/238 V rated value		0.5 hp 0.75 hp				
— at 220/230 V rated value — at 460/480 V rated value		0.75 hp				
— at 460/480 V rated value — at 575/600 V rated value		1.5 hp 2 hp				
Short-circuit protection		- 11P				
product function short circuit protection		Yes				
design of the short-circuit trip		magnetic				
conditional short-circuit current (Iq)						
 at 400 V according to IEC 60947-4-1 rated 	value	153 000 A				
Installation/ mounting/ dimensions						
mounting position	,	vertical				
fastening method	;	Snap-mounted to DIN rail or screw-mounted with additional push-in lug				
height		193.1 mm				
width		45 mm				
depth		97.1 mm				
required spacing						
for grounded parts						
— forwards		10 mm				
— backwards		0 mm				
— upwards		30 mm				
— at the side — downwards		9 mm				
for live parts		10 mm				
— forwards		10 mm				
— backwards		0 mm				
— upwards		30 mm				
— downwards		10 mm				
— at the side		9 mm				
Connections/ Terminals						
type of electrical connection for main current circu	uit	screw-type terminals				
type of connectable conductor cross-sections for stranded		1 10 mm², 2x (2.5 6 mm²)				
connectable conductor cross-section for main corstranded with core end processing	ntacts finely	1 6 mm²				
Safety related data						
B10 value with high demand rate according to SN	l 31920	1 000 000				
proportion of dangerous failures with high deman according to SN 31920	d rate	73 %				
protection class IP on the front according to I	EC 60529	IP20				
touch protection on the front according to IEC	60529	finger-safe, f	or vertical contact from the front			
Certificates/ approvals						
General Product Approval	For use in hazard	d- Decl	aration of Conformity	other		

Confirmation

EAC







Confirmation

Further information

Siemens has decided to exit the Russian market (see here).

https://press.siemens.com/global/en/pressrelease/siemens-wind-down-russian-business

Siemens is working on the renewal of the current EAC certificates.

Please contact your local Siemens office on the status of validity of the EAC certification if you intend to import or offer to supply these products to an EAC relevant market (other than the sanctioned EAEU member states Russia or Belarus).

Information on the packaging

https://support.industry.siemens.com/cs/ww/en/view/109813875

Information- and Downloadcenter (Catalogs, Brochures,...)

https://www.siemens.com/ic10

Industry Mall (Online ordering system)

https://mall.industry.siemens.com/mall/en/en/Catalog/product?mlfb=3RA2125-1DA23-0AP6

Cax online generator

 $\underline{\text{http://support.automation.siemens.com/WW/CAXorder/default.aspx?lang=en\&mlfb=3RA2125-1DA23-0AP6}$

Service&Support (Manuals, Certificates, Characteristics, FAQs,...)

https://support.industry.siemens.com/cs/ww/en/ps/3RA2125-1DA23-0AP6

Image database (product images, 2D dimension drawings, 3D models, device circuit diagrams, EPLAN macros, ...)

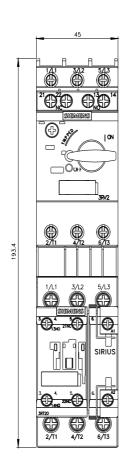
http://www.automation.siemens.com/bilddb/cax_de.aspx?mlfb=3RA2125-1DA23-0AP6&lang=en

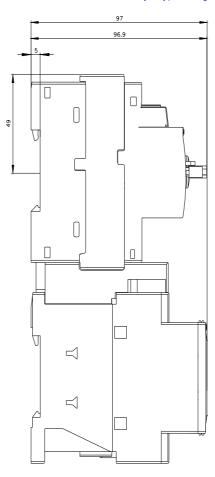
Characteristic: Tripping characteristics, I2t, Let-through current

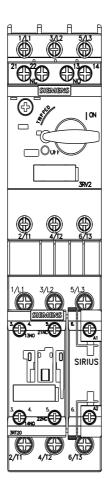
https://support.industry.siemens.com/cs/ww/en/ps/3RA2125-1DA23-0AP6/char

Further characteristics (e.g. electrical endurance, switching frequency)

http://www.automation.siemens.com/bilddb/index.aspx?view=Search&mlfb=3RA2125-1DA23-0AP6&objecttype=14&gridview=view1







last modified: 12/15/2020 🖸