SIEMENS

Data sheet



Load feeder fuseless, Reversing duty 400 V AC, Size S00 0.18...0.25 A 230 V AC screw terminal for installation on standard mounting rail (also fulfills type of coordination 1) Type of coordination 2, Iq = 150 kA 1 NC (contactor)

product brand name	SIRIUS		
product designation	Reversing starter		
design of the product	for standard rail or screw mounting		
product type designation	3RA22		
manufacturer's article number			
 of the supplied contactor 	3RT2015-1AP02		
 of the supplied circuit-breakers 	3RV2011-0CA10		
 of the supplied link module 	3RA1921-1DA00		
General technical data			
size of the circuit-breaker	S00		
size of load feeder	S00		
power loss [W] for rated value of the current			
 at AC in hot operating state per pole 	2 W		
without load current share typical	4.2 W		
insulation voltage with degree of pollution 3 at AC rated value	690 V		
surge voltage resistance rated value	6 kV		
degree of protection NEMA rating	other		
shock resistance according to IEC 60068-2-27	6g / 11 ms		
mechanical service life (operating cycles) of contactor typical	30 000 000		
type of assignment	2		
type of protection according to ATEX directive 2014/34/EU	Ex II (2) GD		
certificate of suitability according to ATEX directive 2014/34/EU	DMT 02 ATEX F 001		
reference code according to IEC 81346-2:2019	Q		
Substance Prohibitance (Date)	10/01/2009		
Ambient conditions			
ambient temperature			
 during operation 	-20 +60 °C		
 during storage 	-50 +80 °C		
during transport	-50 +80 °C		
temperature compensation	-20 +60 °C		
relative humidity during operation	10 95 %		
Main circuit			
number of poles for main current circuit	3		
design of the switching contact	electromechanical		
adjustable current response value current of the current- dependent overload release	0.18 0.25 A		
operating voltage			
• rated value	690 V		
 at AC-3 rated value maximum 	690 V		
• at AC-3e rated value maximum	690 V		

operating frequency rated value	50 60 Hz		
operating frequency rated value	30 00 ΠZ		
operational current	0.25 A		
at AC-3 at 400 V rated value at AC-3 at 400 V rated value	0.25 A		
at AC-3e at 400 V rated value	0.25 A		
operating power			
• at AC-3	20.14		
— at 400 V rated value	60 W		
• at AC-3e	20.111/		
— at 400 V rated value	60 kW		
Control circuit/ Control			
type of voltage of the control supply voltage	AC		
control supply voltage at AC	2001		
• at 50 Hz rated value	230 V		
at 50 Hz rated value	230 230 V		
• at 60 Hz rated value	230 V		
at 60 Hz rated value	230 230 V		
apparent holding power of magnet coil at AC	4.2 VA		
• at 50 Hz	4.2 VA		
• at 60 Hz	3.3 VA		
inductive power factor with the holding power of the coil	0.25		
• at 50 Hz	0.25		
• at 60 Hz	0.25		
Auxiliary circuit			
product extension auxiliary switch	Yes		
Protective and monitoring functions			
trip class	CLASS 10		
design of the overload release	thermal (bimetallic)		
response value current of instantaneous short-circuit trip unit	3.3 A		
UL/CSA ratings			
full-load current (FLA) for 3-phase AC motor			
 at 480 V rated value 	0.25 A		
at too virated value	0.2071		
• at 600 V rated value	0.25 A		
at 600 V rated value Short-circuit protection product function short circuit protection			
at 600 V rated value Short-circuit protection product function short circuit protection design of the short-circuit trip	0.25 A		
at 600 V rated value Short-circuit protection product function short circuit protection design of the short-circuit trip conditional short-circuit current (Iq)	0.25 A Yes		
at 600 V rated value Short-circuit protection product function short circuit protection design of the short-circuit trip conditional short-circuit current (Iq) at 400 V according to IEC 60947-4-1 rated value	0.25 A Yes		
at 600 V rated value Short-circuit protection product function short circuit protection design of the short-circuit trip conditional short-circuit current (Iq)	0.25 A Yes magnetic		
at 600 V rated value Short-circuit protection product function short circuit protection design of the short-circuit trip conditional short-circuit current (Iq) at 400 V according to IEC 60947-4-1 rated value Installation/ mounting/ dimensions mounting position	O.25 A Yes magnetic 150 000 A vertical		
at 600 V rated value Short-circuit protection product function short circuit protection design of the short-circuit trip conditional short-circuit current (Iq) at 400 V according to IEC 60947-4-1 rated value Installation/ mounting/ dimensions mounting position fastening method	Ves magnetic 150 000 A vertical screw and snap-on mounting onto 35 mm DIN rail		
at 600 V rated value Short-circuit protection product function short circuit protection design of the short-circuit trip conditional short-circuit current (Iq) at 400 V according to IEC 60947-4-1 rated value Installation/ mounting/ dimensions mounting position fastening method height	Yes magnetic 150 000 A vertical screw and snap-on mounting onto 35 mm DIN rail 170 mm		
at 600 V rated value Short-circuit protection product function short circuit protection design of the short-circuit trip conditional short-circuit current (Iq) at 400 V according to IEC 60947-4-1 rated value Installation/ mounting/ dimensions mounting position fastening method height width	Yes magnetic 150 000 A vertical screw and snap-on mounting onto 35 mm DIN rail 170 mm 90 mm		
at 600 V rated value Short-circuit protection product function short circuit protection design of the short-circuit trip conditional short-circuit current (Iq) at 400 V according to IEC 60947-4-1 rated value Installation/ mounting/ dimensions mounting position fastening method height width depth	Yes magnetic 150 000 A vertical screw and snap-on mounting onto 35 mm DIN rail 170 mm		
at 600 V rated value Short-circuit protection product function short circuit protection design of the short-circuit trip conditional short-circuit current (Iq) at 400 V according to IEC 60947-4-1 rated value Installation/ mounting/ dimensions mounting position fastening method height width depth required spacing	Yes magnetic 150 000 A vertical screw and snap-on mounting onto 35 mm DIN rail 170 mm 90 mm		
at 600 V rated value Short-circuit protection product function short circuit protection design of the short-circuit trip conditional short-circuit current (Iq) at 400 V according to IEC 60947-4-1 rated value Installation/ mounting/ dimensions mounting position fastening method height width depth required spacing for grounded parts	Yes magnetic 150 000 A vertical screw and snap-on mounting onto 35 mm DIN rail 170 mm 90 mm 97 mm		
at 600 V rated value Short-circuit protection product function short circuit protection design of the short-circuit trip conditional short-circuit current (Iq) at 400 V according to IEC 60947-4-1 rated value Installation/ mounting/ dimensions mounting position fastening method height width depth required spacing for grounded parts — forwards	Yes magnetic 150 000 A vertical screw and snap-on mounting onto 35 mm DIN rail 170 mm 90 mm 97 mm		
at 600 V rated value Short-circuit protection product function short circuit protection design of the short-circuit trip conditional short-circuit current (Iq) at 400 V according to IEC 60947-4-1 rated value Installation/ mounting/ dimensions mounting position fastening method height width depth required spacing for grounded parts — forwards — backwards	Yes magnetic 150 000 A vertical screw and snap-on mounting onto 35 mm DIN rail 170 mm 90 mm 97 mm 32 mm 0 mm		
at 600 V rated value Short-circuit protection product function short circuit protection design of the short-circuit trip conditional short-circuit current (Iq) at 400 V according to IEC 60947-4-1 rated value Installation/ mounting/ dimensions mounting position fastening method height width depth required spacing for grounded parts — forwards — backwards — upwards	Yes magnetic 150 000 A vertical screw and snap-on mounting onto 35 mm DIN rail 170 mm 90 mm 97 mm 32 mm 0 mm 50 mm		
at 600 V rated value Short-circuit protection product function short circuit protection design of the short-circuit trip conditional short-circuit current (Iq) at 400 V according to IEC 60947-4-1 rated value Installation/ mounting/ dimensions mounting position fastening method height width depth required spacing for grounded parts — forwards — backwards — upwards — at the side	Yes magnetic 150 000 A vertical screw and snap-on mounting onto 35 mm DIN rail 170 mm 90 mm 97 mm 32 mm 0 mm 50 mm 10 mm		
at 600 V rated value Short-circuit protection product function short circuit protection design of the short-circuit trip conditional short-circuit current (Iq) at 400 V according to IEC 60947-4-1 rated value Installation/ mounting/ dimensions mounting position fastening method height width depth required spacing for grounded parts forwards backwards upwards at the side downwards	Yes magnetic 150 000 A vertical screw and snap-on mounting onto 35 mm DIN rail 170 mm 90 mm 97 mm 32 mm 0 mm 50 mm		
at 600 V rated value Short-circuit protection product function short circuit protection design of the short-circuit trip conditional short-circuit current (Iq) at 400 V according to IEC 60947-4-1 rated value Installation/ mounting/ dimensions mounting position fastening method height width depth required spacing afor grounded parts forwards backwards upwards at the side downwards for live parts	Yes magnetic 150 000 A vertical screw and snap-on mounting onto 35 mm DIN rail 170 mm 90 mm 97 mm 32 mm 0 mm 50 mm 10 mm 10 mm		
at 600 V rated value Short-circuit protection product function short circuit protection design of the short-circuit trip conditional short-circuit current (Iq) at 400 V according to IEC 60947-4-1 rated value Installation/ mounting/ dimensions mounting position fastening method height width depth required spacing afor grounded parts — forwards — backwards — upwards — at the side — downwards for live parts — forwards — forwards	Yes magnetic 150 000 A vertical screw and snap-on mounting onto 35 mm DIN rail 170 mm 90 mm 97 mm 32 mm 0 mm 10 mm 10 mm 10 mm 10 mm		
at 600 V rated value Short-circuit protection product function short circuit protection design of the short-circuit trip conditional short-circuit current (Iq) at 400 V according to IEC 60947-4-1 rated value Installation/ mounting/ dimensions mounting position fastening method height width depth required spacing for grounded parts forwards backwards upwards at the side downwards for live parts forwards backwards backwards forwards forwards forwards backwards backwards backwards backwards	Yes magnetic 150 000 A vertical screw and snap-on mounting onto 35 mm DIN rail 170 mm 90 mm 97 mm 32 mm 0 mm 10 mm 10 mm 10 mm 10 mm 0 mm		
at 600 V rated value Short-circuit protection product function short circuit protection design of the short-circuit trip conditional short-circuit current (Iq) at 400 V according to IEC 60947-4-1 rated value Installation/ mounting/ dimensions mounting position fastening method height width depth required spacing afor grounded parts — forwards — backwards — upwards — at the side — downwards for live parts — forwards — forwards	Yes magnetic 150 000 A vertical screw and snap-on mounting onto 35 mm DIN rail 170 mm 90 mm 97 mm 32 mm 0 mm 10 mm 10 mm 10 mm 10 mm		
at 600 V rated value Short-circuit protection product function short circuit protection design of the short-circuit trip conditional short-circuit current (Iq) at 400 V according to IEC 60947-4-1 rated value Installation/ mounting/ dimensions mounting position fastening method height width depth required spacing at for grounded parts forwards backwards upwards at the side downwards for live parts forwards backwards upwards upwards backwards upwards downwards at downwards	Yes magnetic 150 000 A vertical screw and snap-on mounting onto 35 mm DIN rail 170 mm 90 mm 97 mm 32 mm 0 mm 10 mm 10 mm 10 mm 10 mm 0 mm		
at 600 V rated value Short-circuit protection product function short circuit protection design of the short-circuit trip conditional short-circuit current (Iq) at 400 V according to IEC 60947-4-1 rated value Installation/ mounting/ dimensions mounting position fastening method height width depth required spacing afor grounded parts forwards backwards upwards at the side downwards for live parts forwards backwards upwards backwards downwards downwards downwards at the side downwards downwards at the side downwards at the side downwards at the side downwards at the side	Yes magnetic 150 000 A vertical screw and snap-on mounting onto 35 mm DIN rail 170 mm 90 mm 97 mm 32 mm 0 mm 10 mm 10 mm 10 mm 10 mm 50 mm 50 mm		
at 600 V rated value Short-circuit protection product function short circuit protection design of the short-circuit trip conditional short-circuit current (Iq) at 400 V according to IEC 60947-4-1 rated value Installation/ mounting/ dimensions mounting position fastening method height width depth required spacing at for grounded parts forwards backwards upwards at the side downwards for live parts forwards backwards upwards upwards backwards upwards downwards at downwards	Yes magnetic 150 000 A vertical screw and snap-on mounting onto 35 mm DIN rail 170 mm 90 mm 97 mm 32 mm 0 mm 10 mm 10 mm 10 mm 50 mm 10 mm 50 mm		
at 600 V rated value Short-circuit protection product function short circuit protection design of the short-circuit trip conditional short-circuit current (Iq) at 400 V according to IEC 60947-4-1 rated value Installation/ mounting/ dimensions mounting position fastening method height width depth required spacing afor grounded parts forwards backwards upwards at the side downwards for live parts forwards backwards upwards backwards downwards downwards downwards at the side downwards downwards at the side downwards at the side downwards at the side downwards at the side	Yes magnetic 150 000 A vertical screw and snap-on mounting onto 35 mm DIN rail 170 mm 90 mm 97 mm 32 mm 0 mm 10 mm 10 mm 10 mm 50 mm 50 mm 10 mm		
at 600 V rated value Short-circuit protection product function short circuit protection design of the short-circuit turip conditional short-circuit current (Iq) at 400 V according to IEC 60947-4-1 rated value Installation/ mounting/ dimensions mounting position fastening method height width depth required spacing for grounded parts	Yes magnetic 150 000 A vertical screw and snap-on mounting onto 35 mm DIN rail 170 mm 90 mm 97 mm 32 mm 0 mm 10 mm 10 mm 10 mm 50 mm 10 mm 50 mm		
at 600 V rated value Short-circuit protection product function short circuit protection design of the short-circuit current (Iq) at 400 V according to IEC 60947-4-1 rated value Installation/ mounting/ dimensions mounting position fastening method height width depth required spacing for grounded parts forwards backwards upwards at the side downwards for live parts forwards backwards upwards at the side downwards at the side downwards at the side downwards at the side connections/ Terminals type of electrical connection	Yes magnetic 150 000 A vertical screw and snap-on mounting onto 35 mm DIN rail 170 mm 90 mm 97 mm 32 mm 0 mm 10 mm 10 mm 10 mm 50 mm 10 mm 10 mm 10 mm		

Safety related data					
B10 value with high demand rate according to SN 31920	1 000	1 000 000			
proportion of dangerous failures					
 with high demand rate according to SN 31920 	73 %	73 %			
touch protection on the front according to IEC 60529	finge	finger-safe, for vertical contact from the front			
Communication/ Protocol					
protocol is supported					
 PROFINET IO protocol 	No	No			
PROFIsafe protocol	No	No			
protocol is supported AS-Interface protocol	No	No			
Certificates/ approvals					
General Product Approval		For use in hazard-	Doclaration of Conformity		

Confirmation

General Product Approval







ous locations



Declaration of Conformity



Test Certificates

Marine / Shipping

Type Test Certificates/Test Report

Special Test Certificate









Marine / Shipping







Confirmation

other

Vibration and Shock

Railway

Further information

Siemens has decided to exit the Russian market (see here).

https://press.siemens.com/global/en/pressrelease/siemens-wind-down-russian-business

Siemens is working on the renewal of the current EAC certificates.

Please contact your local Siemens office on the status of validity of the EAC certification if you intend to import or offer to supply these products to an EAC relevant market (other than the sanctioned EAEU member states Russia or Belarus).

Information on the packaging

https://support.industry.siemens.com/cs/ww/en/view/109813875

Information- and Downloadcenter (Catalogs, Brochures,...)

https://www.siemens.com/ic10

Industry Mall (Online ordering system)

https://mall.industry.siemens.com/mall/en/en/Catalog/product?mlfb=3RA2210-0CA15-2AP0

Cax online generator

http://support.automation.siemens.com/WW/CAXorder/default.aspx?lang=en&mlfb=3RA2210-0CA15-2AP0

 $Service \& Support \ (Manuals, \ Certificates, \ Characteristics, \ FAQs, ...)$

https://support.industry.siemens.com/cs/ww/en/ps/3RA2210-0CA15-2AP0

Image database (product images, 2D dimension drawings, 3D models, device circuit diagrams, EPLAN macros, ...)

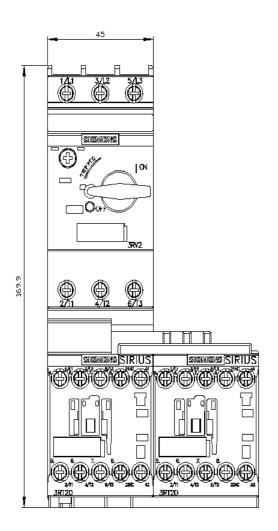
http://www.automation.siemens.com/bilddb/cax_de.aspx?mlfb=3RA2210-0CA15-2AP0&lang=en

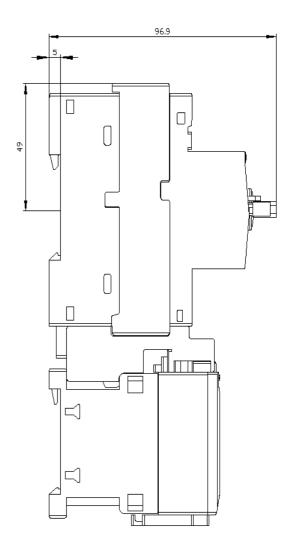
Characteristic: Tripping characteristics, I2t, Let-through current

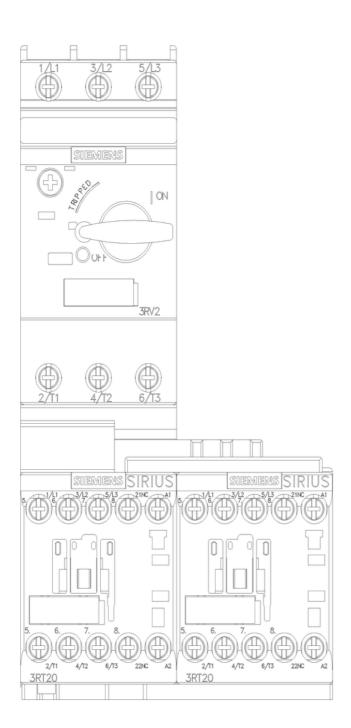
https://support.industry.siemens.com/cs/ww/en/ps/3RA2210-0CA15-2AP0/char

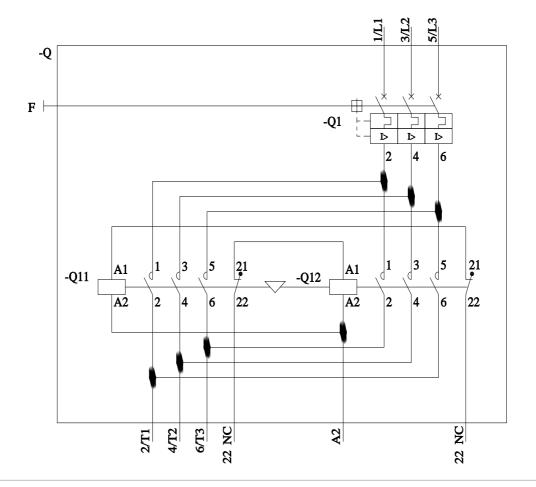
Further characteristics (e.g. electrical endurance, switching frequency)

http://www.automation.siemens.com/bilddb/index.aspx?view=Search&mlfb=3RA2210-0CA15-2AP0&objecttype=14&gridview=view1









last modified: 4/18/2023 🖸