SIEMENS

Data sheet

3RA2210-0DH15-2AP0



Load feeder fuseless, Reversing duty 400 V AC, Size S00 0.22...0.32 A 230 V AC Spring-type terminal for 60 mm busbar systems (also fulfills type of coordination 1) Type of coordination 2, Iq = 150 kA 1 NC (contactor)

product brand name	SIRIUS
product designation	Reversing starter
design of the product	for 60 mm busbars
product type designation	3RA22
manufacturer's article number	
 of the supplied contactor 	<u>3RT2015-2AP02</u>
 of the supplied circuit-breakers 	<u>3RV2011-0DA20</u>
 of the supplied RS assembly kit 	<u>3RA2913-1DB2</u>
 of the supplied link module 	<u>3RA2911-2AA00</u>
General technical data	
size of the circuit-breaker	S00
size of load feeder	S00
power loss [W] for rated value of the current	
 at AC in hot operating state per pole 	2 W
 without load current share typical 	4.2 W
insulation voltage with degree of pollution 3 at AC rated value	690 V
surge voltage resistance rated value	6 kV
degree of protection NEMA rating	other
shock resistance according to IEC 60068-2-27	6g / 11 ms
mechanical service life (operating cycles) of contactor typical	30 000 000
type of assignment	2
type of protection according to ATEX directive 2014/34/EU	Ex II (2) GD
certificate of suitability according to ATEX directive 2014/34/EU	DMT 02 ATEX F 001
reference code according to IEC 81346-2:2019	Q
Substance Prohibitance (Date)	10/01/2009
Ambient conditions	
ambient temperature	
during operation	-20 +60 °C
during storage	-50 +80 °C
during transport	-50 +80 °C
temperature compensation	-20 +60 °C
relative humidity during operation	10 95 %
Main circuit	
number of poles for main current circuit	3
design of the switching contact	electromechanical
adjustable current response value current of the current- dependent overload release	0.22 0.32 A
operating voltage	
rated value	690 V
 at AC-3 rated value maximum 	690 V

	200 M		
at AC-3e rated value maximum	690 V		
operating frequency rated value	50 60 Hz		
operational current			
• at AC-3 at 400 V rated value	0.32 A		
at AC-3e at 400 V rated value	0.32 A		
operating power			
• at AC-3			
— at 400 V rated value	90 W		
• at AC-3e			
— at 400 V rated value	90 kW		
Control circuit/ Control			
type of voltage of the control supply voltage	AC		
control supply voltage at AC			
 at 50 Hz rated value 	230 V		
• at 50 Hz rated value	230 230 V		
• at 60 Hz rated value	230 V		
• at 60 Hz rated value	230 230 V		
apparent holding power of magnet coil at AC	4.2 VA		
• at 50 Hz	4.2 VA		
• at 60 Hz	3.3 VA		
inductive power factor with the holding power of the coil	0.25		
• at 50 Hz	0.25		
• at 60 Hz	0.25		
Auxiliary circuit			
product extension auxiliary switch	Yes		
Protective and monitoring functions	103		
	01.400.40		
trip class	CLASS 10		
design of the overload release	thermal (bimetallic)		
response value current of instantaneous short-circuit trip unit	4.2 A		
UL/CSA ratings			
full-load current (FLA) for 3-phase AC motor			
 full-load current (FLA) for 3-phase AC motor at 480 V rated value 	0.32 A		
at 480 V rated valueat 600 V rated value	0.32 A 0.32 A		
• at 480 V rated value			
at 480 V rated valueat 600 V rated value			
at 480 V rated value at 600 V rated value Short-circuit protection	0.32 A		
at 480 V rated value at 600 V rated value Short-circuit protection product function short circuit protection	0.32 A Yes		
at 480 V rated value at 600 V rated value Short-circuit protection product function short circuit protection design of the short-circuit trip	0.32 A Yes		
at 480 V rated value at 600 V rated value Short-circuit protection product function short circuit protection design of the short-circuit trip conditional short-circuit current (Iq)	0.32 A Yes magnetic		
at 480 V rated value at 600 V rated value Short-circuit protection product function short circuit protection design of the short-circuit trip conditional short-circuit current (lq) e at 400 V according to IEC 60947-4-1 rated value	0.32 A Yes magnetic		
at 480 V rated value at 600 V rated value Short-circuit protection product function short circuit protection design of the short-circuit trip conditional short-circuit current (lq) at 400 V according to IEC 60947-4-1 rated value Installation/ mounting/ dimensions	0.32 A Yes magnetic 150 000 A		
at 480 V rated value at 600 V rated value Short-circuit protection product function short circuit protection design of the short-circuit trip conditional short-circuit current (lq) at 400 V according to IEC 60947-4-1 rated value Installation/ mounting/ dimensions mounting position	0.32 A Yes magnetic 150 000 A vertical		
at 480 V rated value at 600 V rated value Short-circuit protection product function short circuit protection design of the short-circuit trip conditional short-circuit current (lq) e at 400 V according to IEC 60947-4-1 rated value Installation/ mounting/ dimensions mounting position fastening method	0.32 A Yes magnetic 150 000 A vertical for snapping onto 60 mm busbar systems		
 at 480 V rated value at 600 V rated value Short-circuit protection product function short circuit protection design of the short-circuit trip conditional short-circuit current (lq) 	0.32 A Yes magnetic 150 000 A vertical for snapping onto 60 mm busbar systems 260 mm		
at 480 V rated value at 600 V rated value Short-circuit protection product function short circuit protection design of the short-circuit trip conditional short-circuit current (lq) at 400 V according to IEC 60947-4-1 rated value Installation/ mounting/ dimensions mounting position fastening method height width	0.32 A Yes magnetic 150 000 A vertical for snapping onto 60 mm busbar systems 260 mm 90 mm		
ter 480 V rated value at 600 V rated value Short-circuit protection product function short circuit protection design of the short-circuit trip conditional short-circuit current (lq) • at 400 V according to IEC 60947-4-1 rated value Installation/ mounting/ dimensions mounting position fastening method height width depth	0.32 A Yes magnetic 150 000 A vertical for snapping onto 60 mm busbar systems 260 mm 90 mm		
at 480 V rated value at 600 V rated value Short-circuit protection product function short circuit protection design of the short-circuit trip conditional short-circuit current (lq) • at 400 V according to IEC 60947-4-1 rated value Installation/ mounting/ dimensions mounting position fastening method height width depth required spacing	0.32 A Yes magnetic 150 000 A vertical for snapping onto 60 mm busbar systems 260 mm 90 mm		
 at 480 V rated value at 600 V rated value Short-circuit protection product function short circuit protection design of the short-circuit trip conditional short-circuit current (lq) at 400 V according to IEC 60947-4-1 rated value Installation/ mounting/ dimensions mounting position fastening method height width depth required spacing for grounded parts	0.32 A Yes magnetic 150 000 A vertical for snapping onto 60 mm busbar systems 260 mm 90 mm 155 mm		
 at 480 V rated value at 600 V rated value Short-circuit protection product function short circuit protection design of the short-circuit trip conditional short-circuit current (Iq) at 400 V according to IEC 60947-4-1 rated value Installation/ mounting/ dimensions mounting position fastening method height width depth required spacing for grounded parts forwards backwards 	0.32 A Yes magnetic 150 000 A vertical for snapping onto 60 mm busbar systems 260 mm 90 mm 155 mm 32 mm 0 mm		
 at 480 V rated value at 600 V rated value Short-circuit protection product function short circuit protection design of the short-circuit trip conditional short-circuit current (Iq) at 400 V according to IEC 60947-4-1 rated value Installation/ mounting/ dimensions mounting position fastening method height width depth required spacing for grounded parts forwards backwards upwards 	0.32 A Yes magnetic 150 000 A vertical for snapping onto 60 mm busbar systems 260 mm 90 mm 155 mm 32 mm 0 mm 50 mm		
 at 480 V rated value at 600 V rated value Short-circuit protection product function short circuit protection design of the short-circuit trip conditional short-circuit current (lq) at 400 V according to IEC 60947-4-1 rated value Installation/ mounting/ dimensions mounting position fastening method height width depth required spacing for grounded parts for grounded parts backwards upwards at the side A standard state in the side	0.32 A Yes magnetic 150 000 A vertical for snapping onto 60 mm busbar systems 260 mm 90 mm 155 mm 32 mm 0 mm 50 mm 10 mm		
 at 480 V rated value at 600 V rated value Short-circuit protection product function short circuit protection design of the short-circuit trip conditional short-circuit current (lq) at 400 V according to IEC 60947-4-1 rated value Installation/ mounting/ dimensions mounting position fastening method height width depth required spacing for grounded parts provards backwards upwards at the side downwards 	0.32 A Yes magnetic 150 000 A vertical for snapping onto 60 mm busbar systems 260 mm 90 mm 155 mm 32 mm 0 mm 50 mm		
 at 480 V rated value at 600 V rated value Short-circuit protection product function short circuit protection design of the short-circuit trip conditional short-circuit current (lq) at 400 V according to IEC 60947-4-1 rated value Installation/ mounting/ dimensions mounting position fastening method height width depth required spacing for grounded parts forwards backwards upwards at the side downwards for live parts 	0.32 A Yes magnetic 150 000 A vertical for snapping onto 60 mm busbar systems 260 mm 90 mm 155 mm 32 mm 0 mm 50 mm 10 mm 10 mm		
 at 480 V rated value at 600 V rated value Short-circuit protection product function short circuit protection design of the short-circuit trip conditional short-circuit current (lq) at 400 V according to IEC 60947-4-1 rated value Installation/ mounting/ dimensions mounting position fastening method height width depth required spacing for grounded parts porcurds at the side downwards for live parts for live parts for wards 	0.32 A Yes magnetic 150 000 A vertical for snapping onto 60 mm busbar systems 260 mm 90 mm 155 mm 32 mm 0 mm 50 mm 10 mm 32 mm 32 mm		
 at 480 V rated value at 600 V rated value Short-circuit protection product function short circuit protection design of the short-circuit trip conditional short-circuit current (Iq) at 400 V according to IEC 60947-4-1 rated value Installation/ mounting/ dimensions mounting position fastening method height width depth required spacing for grounded parts for grounded parts backwards upwards at the side downwards for live parts forwards backwards backwards backwards backwards Installation	0.32 A Yes magnetic 150 000 A vertical for snapping onto 60 mm busbar systems 260 mm 90 mm 155 mm 32 mm 0 mm 50 mm 10 mm 10 mm 10 mm		
 at 480 V rated value at 600 V rated value Short-circuit protection product function short circuit protection design of the short-circuit trip conditional short-circuit current (lq) at 400 V according to IEC 60947-4-1 rated value Installation/ mounting/ dimensions mounting position fastening method height width depth required spacing for grounded parts forwards backwards qupwards for live parts forwards backwards upwards for live parts backwards upwards upwards upwards upwards upwards motive parts upwards 	0.32 A Yes magnetic 150 000 A vertical for snapping onto 60 mm busbar systems 260 mm 90 mm 155 mm 32 mm 0 mm 50 mm 10 mm 10 mm 32 mm 0 mm		
 at 480 V rated value at 600 V rated value Short-circuit protection product function short circuit protection design of the short-circuit trip conditional short-circuit current (lq) at 400 V according to IEC 60947-4-1 rated value Installation/ mounting/ dimensions mounting position fastening method height width depth required spacing for grounded parts forwards backwards quywards for live parts for live parts forwards backwards upwards downwards downwards downwards downwards downwards Mathematical data and the state of the stat	0.32 A Yes magnetic 150 000 A vertical for snapping onto 60 mm busbar systems 260 mm 90 mm 155 mm 32 mm 0 mm 50 mm 10 mm 10 mm 10 mm 50 mm 10 mm 50 mm 10 mm		
 at 480 V rated value at 600 V rated value Short-circuit protection product function short circuit protection design of the short-circuit trip conditional short-circuit current (lq) at 400 V according to IEC 60947-4-1 rated value Installation/ mounting/ dimensions mounting position fastening method height width depth required spacing for grounded parts forwards backwards upwards for live parts forwards backwards upwards for live parts forwards backwards upwards at the side downwards at the side at the side at the side at the side 	0.32 A Yes magnetic 150 000 A vertical for snapping onto 60 mm busbar systems 260 mm 90 mm 155 mm 32 mm 0 mm 50 mm 10 mm 10 mm 32 mm 0 mm		
 at 480 V rated value at 600 V rated value Short-circuit protection product function short circuit protection design of the short-circuit trip conditional short-circuit current (Iq) at 400 V according to IEC 60947-4-1 rated value Installation/ mounting/ dimensions mounting position fastening method height width depth for grounded parts for grounded parts forwards backwards upwards for live parts forwards backwards upwards for live parts forwards backwards upwards at the side downwards at the side at the side at the side at the side 	0.32 A Yes magnetic 150 000 A vertical for snapping onto 60 mm busbar systems 260 mm 90 mm 155 mm 32 mm 0 mm 50 mm 10 mm 10 mm 10 mm 50 mm 10 mm 50 mm 10 mm		
 at 480 V rated value at 600 V rated value Short-circuit protection product function short circuit protection design of the short-circuit trip conditional short-circuit current (lq) at 400 V according to IEC 60947-4-1 rated value Installation/ mounting/ dimensions mounting position fastening method height width depth required spacing for grounded parts forwards backwards upwards for live parts forwards backwards upwards for live parts forwards backwards upwards at the side downwards at the side at the side at the side at the side 	0.32 A Yes magnetic 150 000 A vertical for snapping onto 60 mm busbar systems 260 mm 90 mm 155 mm 32 mm 0 mm 50 mm 10 mm 10 mm 10 mm 50 mm 10 mm 50 mm 10 mm		
 at 480 V rated value at 600 V rated value Short-circuit protection product function short circuit protection design of the short-circuit trip conditional short-circuit current (Iq) at 400 V according to IEC 60947-4-1 rated value Installation/ mounting/ dimensions mounting position fastening method height width depth required spacing for grounded parts for grounded parts forwards backwards upwards for live parts forwards backwards upwards at the side downwards backwards upwards at the side downwards at the side at the side downwards at the side Advands for live parts at the side at the side at the side at the side Advands at the side at the side Advands at the side at the side Advands at the side Connections/ Terminals 	0.32 A Yes magnetic 150 000 A vertical for snapping onto 60 mm busbar systems 260 mm 90 mm 155 mm 32 mm 0 mm 50 mm 10 mm 10 mm 10 mm 50 mm 10 mm 50 mm 10 mm		

 for auxiliary and control circuit 			spring-loaded terminals			
Safety related data						
B10 value with high der	mand rate according to SN	N 31920	1 000 000			
proportion of dangerous failures						
 with high demand 	d rate according to SN 319	920	73 %			
touch protection on th	ne front according to IEC	60529	finger-safe, for vertical contact from the front			
Communication/ Protoc	ol					
protocol is supported						
PROFINET IO protocol			No			
PROFIsafe protocol			No			
protocol is supported AS-Interface protocol			No			
Certificates/ approvals						
General Product App	roval		For use in hazard- ous locations	Declaration of Confo	rmity	
<u>Confirmation</u>		EHC	K ATEX	CE EG-Konf.	UK CA	
Test Certificates		Marine / Shipping	9			
Type Test Certific- ates/Test Report	Special Test Certific- ate	ABS	BUREAU VERITAS	Llovds Register uis	PRS	
Marine / Shipping			other	Railway		
RINA	KMRS	DNV-GL DNV-GL	Confirmation	Vibration and Shock		

Further information

Siemens has decided to exit the Russian market (see here).

https://press.siemens.com/global/en/pressrelease/siemens-wind-down-russian-business

Siemens is working on the renewal of the current EAC certificates.

Please contact your local Siemens office on the status of validity of the EAC certification if you intend to import or offer to supply these products to an EAC relevant market (other than the sanctioned EAEU member states Russia or Belarus).

Information on the packaging

https://support.industry.siemens.com/cs/ww/en/view/109813875

Information- and Downloadcenter (Catalogs, Brochures,...)

https://www.siemens.com/ic10

Industry Mall (Online ordering system)

https://mall.industry.siemens.com/mall/en/en/Catalog/product?mlfb=3RA2210-0DH15-2AP0

Cax online generator

http://support.automation.siemens.com/WW/CAXorder/default.aspx?lang=en&mlfb=3RA2210-0DH15-2AP0

Service&Support (Manuals, Certificates, Characteristics, FAQs,...)

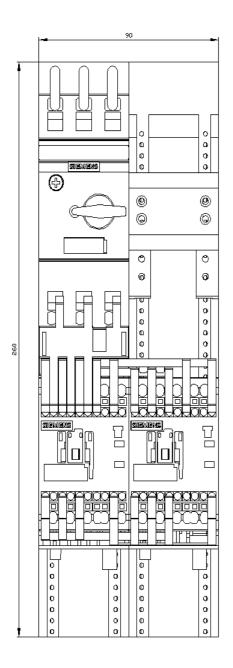
https://support.industry.siemens.com/cs/ww/en/ps/3RA2210-0DH15-2AP0

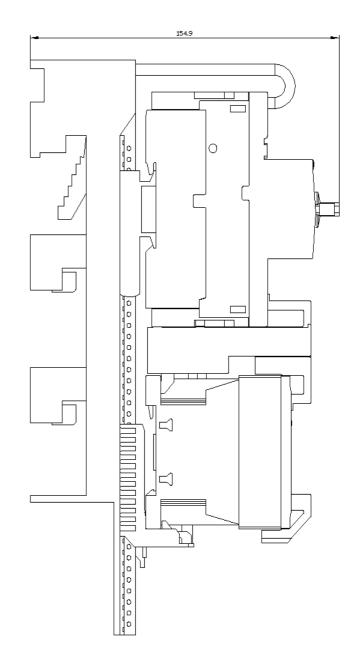
Image database (product images, 2D dimension drawings, 3D models, device circuit diagrams, EPLAN macros, ...) http://www.automation.siemens.com/bilddb/cax_de.aspx?mlfb=3RA2210-0DH15-2AP0&lang=en

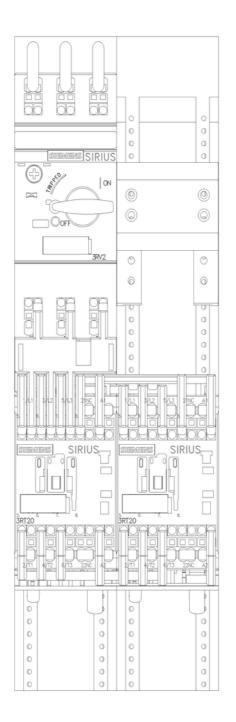
Characteristic: Tripping characteristics, I2t, Let-through current

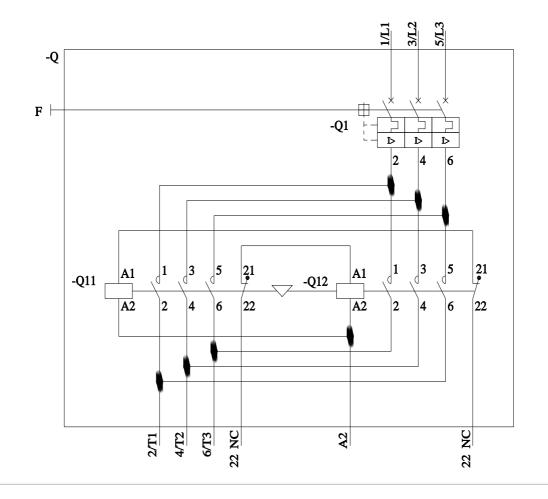
https://support.industry.siemens.com/cs/ww/en/ps/3RA2210-0DH15-2AP0/char

Further characteristics (e.g. electrical endurance, switching frequency) http://www.automation.siemens.com/bilddb/index.aspx?view=Search&mlfb=3RA2210-0DH15-2AP0&objecttype=14&gridview=view1









last modified:

5/1/2023 🖸