3RA2210-0ED15-2AP0

Data sheet



Load feeder fuseless, Reversing duty 400 V AC, Size S00 0.28...0.40 A 230 V AC screw terminal for 60 mm busbar systems (also fulfills type of coordination 1) Type of coordination 2, Iq = 150 kA 1 NC (contactor)

product brand name	SIRIUS		
product designation	Reversing starter		
design of the product	for 60 mm busbars		
product type designation	3RA22		
manufacturer's article number			
 of the supplied contactor 	3RT2015-1AP02		
 of the supplied circuit-breakers 	3RV2011-0EA10		
 of the supplied RS assembly kit 	3RA2913-1DB1		
 of the supplied link module 	3RA1921-1DA00		
General technical data			
size of the circuit-breaker	S00		
size of load feeder	S00		
power loss [W] for rated value of the current			
 at AC in hot operating state per pole 	2 W		
without load current share typical	4.2 W		
insulation voltage with degree of pollution 3 at AC rated value	690 V		
surge voltage resistance rated value	6 kV		
degree of protection NEMA rating	other		
shock resistance according to IEC 60068-2-27	6g / 11 ms		
mechanical service life (operating cycles) of contactor typical	30 000 000		
type of assignment	2		
type of protection according to ATEX directive 2014/34/EU	Ex II (2) GD		
certificate of suitability according to ATEX directive 2014/34/EU	DMT 02 ATEX F 001		
reference code according to IEC 81346-2:2019	Q		
Substance Prohibitance (Date)	10/01/2009		
Ambient conditions			
ambient temperature			
 during operation 	-20 +60 °C		
during storage	-50 +80 °C		
during transport	-50 +80 °C		
temperature compensation	-20 +60 °C		
relative humidity during operation	10 95 %		
Main circuit			
number of poles for main current circuit	3		
design of the switching contact	electromechanical		
adjustable current response value current of the current- dependent overload release	0.28 0.4 A		
operating voltage			
rated value	690 V		
• at AC-3 rated value maximum	690 V		

at AC-3e rated value maximum	690 V			
operating frequency rated value	690 V 50 60 Hz			
operating requesty rated value	I II-			
at AC-3 at 400 V rated value	0.4 A			
at AC-3e at 400 V rated value	0.4 A			
operating power				
• at AC-3				
— at 400 V rated value	90 W			
• at AC-3e				
— at 400 V rated value	90 kW			
Control circuit/ Control				
type of voltage of the control supply voltage	AC			
control supply voltage at AC				
• at 50 Hz rated value	230 V			
• at 50 Hz rated value	230 230 V			
• at 60 Hz rated value	230 V			
at 60 Hz rated value	230 230 V			
apparent holding power of magnet coil at AC	4.2 VA			
• at 50 Hz	4.2 VA			
● at 60 Hz	3.3 VA			
inductive power factor with the holding power of the coil	0.25			
• at 50 Hz	0.25			
• at 60 Hz	0.25			
Auxiliary circuit				
product extension auxiliary switch	Yes			
Protective and monitoring functions				
trip class	CLASS 10			
design of the overload release	thermal (bimetallic)			
response value current of instantaneous short-circuit trip unit	5.2 A			
UL/CSA ratings				
full-load current (FLA) for 3-phase AC motor				
• at 480 V rated value	0.4 A			
at 600 V rated value	0.4 A			
Short-circuit protection				
product function short circuit protection	Yes			
design of the short-circuit trip	magnetic			
conditional short-circuit current (Iq)				
at 400 V according to IEC 60947-4-1 rated value	150 000 A			
Installation/ mounting/ dimensions				
mounting position	vertical			
fastening method	for snapping onto 60 mm busbar systems			
height	204 mm			
width	90 mm			
depth	155 mm			
required spacing				
• for grounged parte				
• for grounded parts	22			
— forwards	32 mm			
— forwards — backwards	0 mm			
forwardsbackwardsupwards	0 mm 50 mm			
forwardsbackwardsupwardsat the side	0 mm 50 mm 10 mm			
forwardsbackwardsupwardsat the sidedownwards	0 mm 50 mm			
 — forwards — backwards — upwards — at the side — downwards ● for live parts 	0 mm 50 mm 10 mm 10 mm			
 forwards backwards upwards at the side downwards for live parts forwards 	0 mm 50 mm 10 mm 10 mm			
 — forwards — backwards — upwards — at the side — downwards ● for live parts — forwards — backwards 	0 mm 50 mm 10 mm 10 mm 0 mm			
 — forwards — backwards — upwards — at the side — downwards ● for live parts — forwards — backwards — upwards 	0 mm 50 mm 10 mm 10 mm 0 mm 50 mm			
 — forwards — backwards — upwards — at the side — downwards • for live parts — forwards — backwards — upwards — downwards 	0 mm 50 mm 10 mm 10 mm 0 mm 50 mm 0 mm 50 mm			
 — forwards — backwards — upwards — at the side — downwards • for live parts — forwards — backwards — upwards — downwards — at the side 	0 mm 50 mm 10 mm 10 mm 0 mm 50 mm			
— forwards — backwards — upwards — at the side — downwards • for live parts — forwards — backwards — upwards — upwards — downwards — at the side Connections/ Terminals	0 mm 50 mm 10 mm 10 mm 0 mm 50 mm 0 mm 50 mm			
 forwards backwards upwards at the side downwards for live parts forwards backwards upwards downwards at the side 	0 mm 50 mm 10 mm 10 mm 0 mm 50 mm 0 mm 50 mm 10 mm			

for auxiliary and control circuit	screw-type terminals				
Safety related data					
B10 value with high demand rate according to SN 31920	1 000 000				
proportion of dangerous failures					
with high demand rate according to SN 31920	73 %				
touch protection on the front according to IEC 60529	finger-safe, for vertical contact from the front				
Communication/ Protocol					
protocol is supported					
 PROFINET IO protocol 	No				
PROFIsafe protocol	No				
protocol is supported AS-Interface protocol	No				
Certificates/ approvals					
General Product Approval		For use in hazard- ous locations	Declaration of Conformity		

Confirmation











Test Certificates

Marine / Shipping

Special Test Certificate Type Test Certificates/Test Report









Marine / Shipping





Confirmation

other

Vibration and Shock

Railway

Further information

Siemens has decided to exit the Russian market (see here).

https://press.siemens.com/global/en/pressrelease/siemens-wind-down-russian-business

Siemens is working on the renewal of the current EAC certificates.

Please contact your local Siemens office on the status of validity of the EAC certification if you intend to import or offer to supply these products to an EAC relevant market (other than the sanctioned EAEU member states Russia or Belarus).

Information on the packaging

https://support.industry.siemens.com/cs/ww/en/view/109813875

Information- and Downloadcenter (Catalogs, Brochures,...)

https://www.siemens.com/ic10

Industry Mall (Online ordering system)

https://mall.industry.siemens.com/mall/en/en/Catalog/product?mlfb=3RA2210-0ED15-2AP0

Cax online generator

http://support.automation.siemens.com/WW/CAXorder/default.aspx?lang=en&mlfb=3RA2210-0ED15-2AP0

Service&Support (Manuals, Certificates, Characteristics, FAQs,...)

https://support.industry.siemens.com/cs/ww/en/ps/3RA2210-0ED15-2AP0

Image database (product images, 2D dimension drawings, 3D models, device circuit diagrams, EPLAN macros, ...)

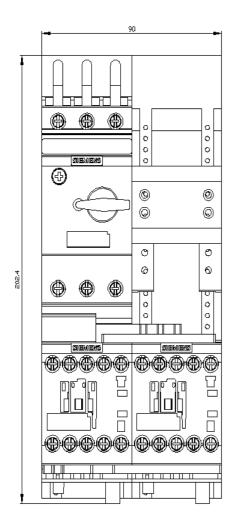
http://www.automation.siemens.com/bilddb/cax_de.aspx?mlfb=3RA2210-0ED15-2AP0&lang=en

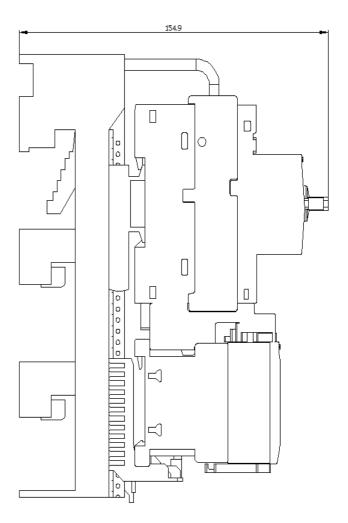
Characteristic: Tripping characteristics, I²t, Let-through current

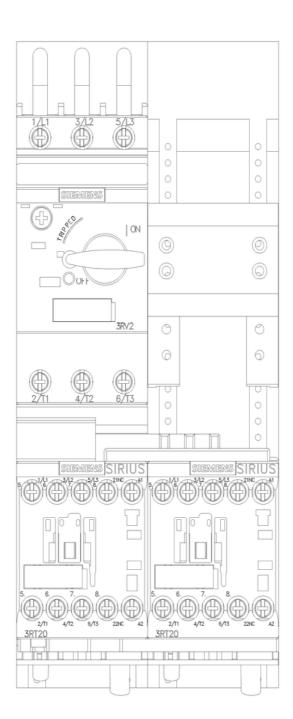
https://support.industry.siemens.com/cs/ww/en/ps/3RA2210-0ED15-2AP0/char

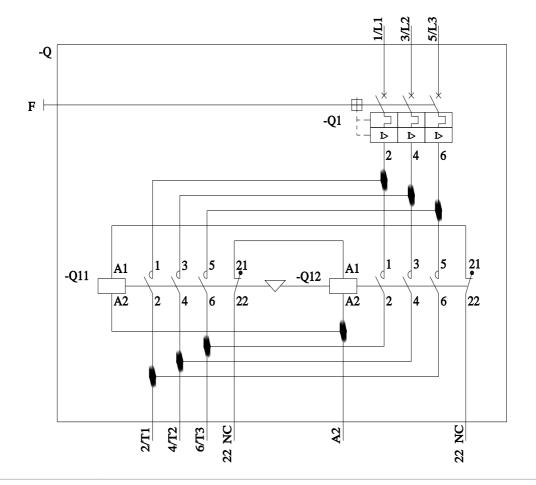
Further characteristics (e.g. electrical endurance, switching frequency)

http://www.automation.siemens.com/bilddb/index.aspx?view=Search&mlfb=3RA2210-0ED15-2AP0&objecttype=14&gridview=view1









last modified: 5/1/2023 🖸