SIEMENS

Data sheet



Load feeder fuseless, Reversing duty 400 V AC, Size S00 2.20...3.20 A 230 V AC screw terminal for installation on standard mounting rail (also fulfills type of coordination 1) Type of coordination 2, Iq = 150 kA 1 NC (contactor)

product brand name	SIRIUS
product designation	Reversing starter
design of the product	for standard rail or screw mounting
product type designation	3RA22
manufacturer's article number	
 of the supplied contactor 	3RT2015-1AP02
 of the supplied circuit-breakers 	3RV2011-1DA10
 of the supplied link module 	3RA1921-1DA00
General technical data	
size of the circuit-breaker	S00
size of load feeder	S00
power loss [W] for rated value of the current	
 at AC in hot operating state per pole 	2.6 W
without load current share typical	4.2 W
insulation voltage with degree of pollution 3 at AC rated value	690 V
surge voltage resistance rated value	6 kV
degree of protection NEMA rating	other
shock resistance according to IEC 60068-2-27	6g / 11 ms
mechanical service life (operating cycles) of contactor typical	30 000 000
type of assignment	2
type of protection according to ATEX directive 2014/34/EU	Ex II (2) GD
certificate of suitability according to ATEX directive 2014/34/EU	DMT 02 ATEX F 001
reference code according to IEC 81346-2:2019	Q
Substance Prohibitance (Date)	10/01/2009
Ambient conditions	
ambient temperature	
 during operation 	-20 +60 °C
during storage	-50 +80 °C
during transport	-50 +80 °C
temperature compensation	-20 +60 °C
relative humidity during operation	10 95 %
Main circuit	
number of poles for main current circuit	3
design of the switching contact	electromechanical
adjustable current response value current of the current- dependent overload release	2.2 3.2 A
operating voltage	
• rated value	690 V
 at AC-3 rated value maximum 	690 V
 at AC-3e rated value maximum 	690 V

operating frequency rated value	50 60 Hz	
operating frequency rated value operational current	ου ου Π2	
at AC-3 at 400 V rated value	3.2 A	
	3.2 A	
at AC-3e at 400 V rated value	V.2 A	
operating power • at AC-3		
at AC-3 — at 400 V rated value	1 100 W	
— at 400 v rated value • at AC-3e	1 100 W	
at AC-3e — at 400 V rated value	1 100 kW	
Control circuit/ Control	1 TOO NAA	
type of voltage of the control supply voltage	AC	
control supply voltage at AC		
at 50 Hz rated value	230 V	
at 50 Hz rated value at 50 Hz rated value	230 230 V	
at 60 Hz rated value at 60 Hz rated value	230 V	
at 60 Hz rated value at 60 Hz rated value	230 v 230 230 V	
apparent holding power of magnet coil at AC	4.2 VA	
• at 50 Hz	4.2 VA	
• at 60 Hz	3.3 VA	
inductive power factor with the holding power of the coil	0.25	
at 50 Hz	0.25	
• at 60 Hz	0.25	
Auxiliary circuit		
product extension auxiliary switch	Yes	
Protective and monitoring functions		
trip class	CLASS 10	
design of the overload release	thermal (bimetallic)	
response value current of instantaneous short-circuit trip unit	42 A	
UL/CSA ratings		
full-load current (FLA) for 3-phase AC motor		
at 480 V rated value	3.2 A	
at 600 V rated value	3.2 A	
yielded mechanical performance [hp]		
• for single-phase AC motor		
— at 110/120 V rated value	0.12 hp	
— at 230 V rated value	0.33 hp	
• for 3-phase AC motor		
— at 200/208 V rated value	0.75 hp	
— at 220/230 V rated value	1 hp	
— at 460/480 V rated value	2 hp	
— at 575/600 V rated value	3 hp	
Short-circuit protection		
product function short circuit protection	Yes	
design of the short-circuit trip	magnetic	
conditional short-circuit current (Iq)		
• at 400 V according to IEC 60947-4-1 rated value	150 000 A	
Installation/ mounting/ dimensions		
mounting position	vertical	
fastening method	screw and snap-on mounting onto 35 mm DIN rail	
height	170 mm	
width	90 mm	
depth	97 mm	
required spacing		
• for grounded parts		
— forwards	32 mm	
— backwards	0 mm	
— upwards	50 mm	
— at the side	10 mm	
— downwards	10 mm	
• for live parts		
·		

General Product Approval	For use in hazard-	Declaration of Conformity		
Certificates/ approvals				
protocol is supported AS-Interface protocol	No			
PROFIsafe protocol	No			
PROFINET IO protocol	No			
protocol is supported				
Communication/ Protocol				
touch protection on the front according to IEC 60529	finger-safe, for vertical contact from the front			
 with high demand rate according to SN 31920 	73 %			
proportion of dangerous failures				
B10 value with high demand rate according to SN 31920	1 000 000			
Safety related data				
 for auxiliary and control circuit 	screw-type terminals			
• for main current circuit	screw-type terminals			
type of electrical connection				
Connections/ Terminals				
— at the side	10 mm			
— downwards	10 mm			
— upwards	50 mm			
— backwards	0 mm			
— forwards	32 mm			

Confirmation

General Product Approval







ous locations



Declaration of Conformity



Test Certificates

Marine / Shipping

Special Test Certificate Type Test Certificates/Test Report









Marine / Shipping







Confirmation

other

Vibration and Shock

Railway

Further information

Siemens has decided to exit the Russian market (see here).

https://press.siemens.com/global/en/pressrelease/siemens-wind-down-russian-business

Siemens is working on the renewal of the current EAC certificates.

Please contact your local Siemens office on the status of validity of the EAC certification if you intend to import or offer to supply these products to an EAC relevant market (other than the sanctioned EAEU member states Russia or Belarus).

Information on the packaging

https://support.industry.siemens.com/cs/ww/en/view/109813875

Information- and Downloadcenter (Catalogs, Brochures,...)

https://www.siemens.com/ic10

Industry Mall (Online ordering system)

https://mall.industry.siemens.com/mall/en/en/Catalog/product?mlfb=3RA2210-1DA15-2AP0

Cax online generator

http://support.automation.siemens.com/WW/CAXorder/default.aspx?lang=en&mlfb=3RA2210-1DA15-2AP0

 $Service \& Support \ (Manuals, \ Certificates, \ Characteristics, \ FAQs, ...)$

https://support.industry.siemens.com/cs/ww/en/ps/3RA2210-1DA15-2AP0

Image database (product images, 2D dimension drawings, 3D models, device circuit diagrams, EPLAN macros, ...)

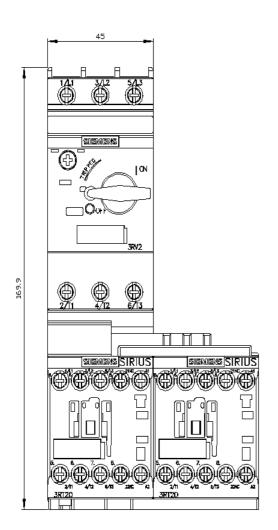
http://www.automation.siemens.com/bilddb/cax_de.aspx?mlfb=3RA2210-1DA15-2AP0&lang=en

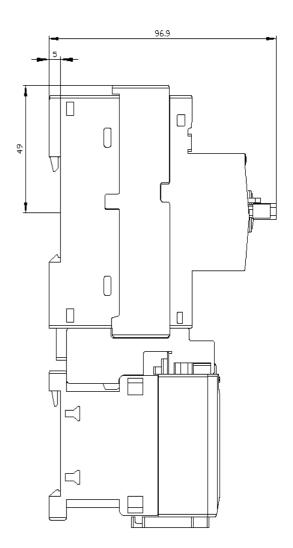
Characteristic: Tripping characteristics, I²t, Let-through current

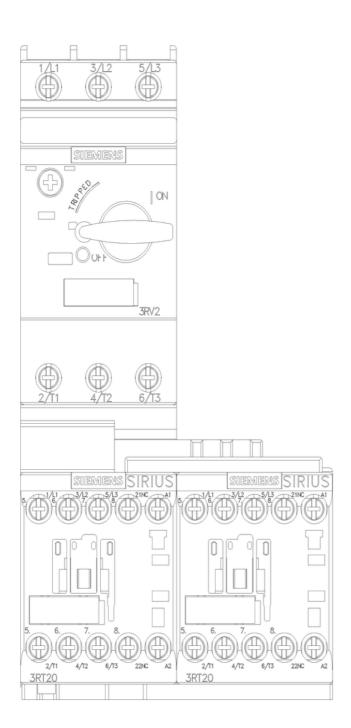
https://support.industry.siemens.com/cs/ww/en/ps/3RA2210-1DA15-2AP0/char

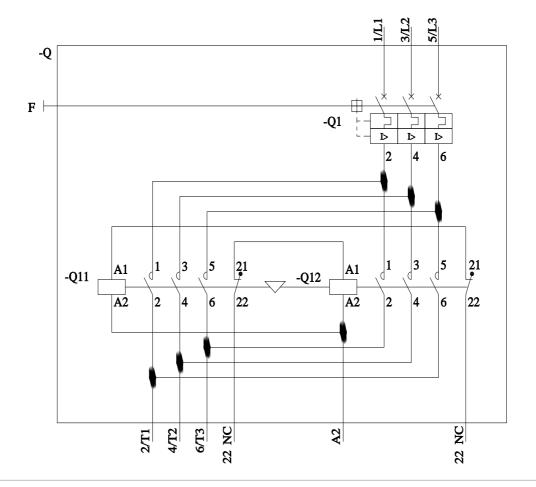
Further characteristics (e.g. electrical endurance, switching frequency)

http://www.automation.siemens.com/bilddb/index.aspx?view=Search&mlfb=3RA2210-1DA15-2AP0&objecttype=14&gridview=view1









last modified: 4/18/2023 🖸