## 3RA2220-1KF24-0AP0

**Data sheet** 



Load feeder fuseless, Reversing duty 400 V AC, Size S0 9.00...12.5 A 230 V AC Spring-type terminal for installation on standard mounting rail with standard mounting rail adapter (also fulfills type of coordination 1) Type of coordination 2, Iq = 150 kA 1 NO+1 NC (contactor)

product designation Reversing starter  design of the product for standard rail or screw mounting  product type designation 3RA22  manufacturer's article number  of the supplied contactor 3RT2024-2AP00 of the supplied circuit-breakers 3RV2021-1KA20 of the supplied RH assembly kit 3RA2923-1BB2 of the supplied link module 3RA2921-2AA00 of the supplied standard mounting rail adapter 3RA2922-1AA00  for the supplied standard mounting rail adapter 3RA2922-1AA00  graph of the circuit-breaker S0  size of the circuit-breaker S0  size of load feeder S0  power loss [W] for rated value of the current of the current share typical 7.6 W  insulation voltage with degree of pollution 3 at AC rated value 690 V  surge voltage resistance rated value degree of protection NEMA rating other
design of the product product type designation 3RA22  manufacturer's article number of the supplied contactor of the supplied circuit-breakers of the supplied RH assembly kit of the supplied link module of the supplied standard mounting rail adapter  Size of the circuit-breaker size of load feeder power loss [W] for rated value of the current of the AC in hot operating state per pole without load current share typical insulation voltage with degree of pollution 3 at AC rated value surge voltage resistance rated value  of the standard rail or screw mounting 3RA22  for standard rail or screw mounting 3RA22  state of the supplied standard state of the supplied circuit-breaker so saray22-1AA00 supplied standard mounting rail adapter saray22-1AA00 supplied standard mounting rail adapter saray22-1AA00 saray22
manufacturer's article number  of the supplied contactor of the supplied circuit-breakers of the supplied RH assembly kit 3RA2923-1BB2 of the supplied link module of the supplied standard mounting rail adapter 3RA2921-2AA00 of the supplied standard mounting rail adapter 3RA2922-1AA00  General technical data  size of the circuit-breaker size of load feeder so power loss [W] for rated value of the current of at AC in hot operating state per pole without load current share typical insulation voltage with degree of pollution 3 at AC rated value surge voltage resistance rated value  6 kV
of the supplied contactor     of the supplied circuit-breakers     of the supplied RH assembly kit     of the supplied link module     of the supplied standard mounting rail adapter  General technical data  size of the circuit-breaker  size of load feeder  so  power loss [W] for rated value of the current     oth AC in hot operating state per pole     without load current share typical  insulation voltage with degree of pollution 3 at AC rated value  surge voltage resistance rated value  3RT2024-2AP00 3RV2021-1KA20 3RA2923-1BB2 3RA2921-2AA00 3RA2922-1AA00 3RA292-1AA00 3RA29
of the supplied circuit-breakers of the supplied RH assembly kit and the supplied link module of the supplied standard mounting rail adapter  Size of the circuit-breaker size of load feeder so power loss [W] for rated value of the current at AC in hot operating state per pole without load current share typical insulation voltage with degree of pollution 3 at AC rated value  surge voltage resistance rated value  3RA2923-1BB2 3RA2921-2AA00 3RA2922-1AA00  SO  SO  SO  SO  SO  SO  SO  SO  SO
of the supplied RH assembly kit     of the supplied link module     of the supplied standard mounting rail adapter     of the supplied standard mounting rail adapter     3RA2921-2AA00  General technical data  size of the circuit-breaker      size of load feeder     so  power loss [W] for rated value of the current      oat AC in hot operating state per pole     without load current share typical     insulation voltage with degree of pollution 3 at AC rated value  surge voltage resistance rated value      of the supplied link module  3RA2923-1BB2  3RA2921-2AA00  3RA2922-1AA00  SO  SO  SO  SO  SO  SO  SO  SO  SO
of the supplied link module     of the supplied standard mounting rail adapter     3RA2921-2AA00  General technical data  size of the circuit-breaker      size of load feeder      power loss [W] for rated value of the current           at AC in hot operating state per pole          without load current share typical  insulation voltage with degree of pollution 3 at AC rated value  surge voltage resistance rated value  3RA2921-2AA00  3RA2922-1AA00  SO  SO  SO  SO  SO  SO  SO  SO  SO
of the supplied standard mounting rail adapter    Solution   Size of the circuit-breaker   Solution   Sol
size of the circuit-breaker  size of load feeder  so  power loss [W] for rated value of the current  • at AC in hot operating state per pole • without load current share typical  insulation voltage with degree of pollution 3 at AC rated value  surge voltage resistance rated value  So  3.4 W  7.6 W  690 V  6 kV
size of the circuit-breaker  size of load feeder  so  power loss [W] for rated value of the current  • at AC in hot operating state per pole • without load current share typical  insulation voltage with degree of pollution 3 at AC rated value  surge voltage resistance rated value  So  So  So  So  So  So  So  So  So  S
size of load feeder  power loss [W] for rated value of the current  • at AC in hot operating state per pole • without load current share typical insulation voltage with degree of pollution 3 at AC rated value  surge voltage resistance rated value  S0  3.4 W  7.6 W  690 V  6 kV
power loss [W] for rated value of the current  • at AC in hot operating state per pole  • without load current share typical  insulation voltage with degree of pollution 3 at AC rated value  surge voltage resistance rated value  6 kV
<ul> <li>at AC in hot operating state per pole</li> <li>without load current share typical</li> <li>insulation voltage with degree of pollution 3 at AC rated value</li> <li>surge voltage resistance rated value</li> <li>6 kV</li> </ul>
<ul> <li>without load current share typical</li> <li>insulation voltage with degree of pollution 3 at AC rated value</li> <li>surge voltage resistance rated value</li> <li>6 kV</li> </ul>
insulation voltage with degree of pollution 3 at AC rated value 690 V surge voltage resistance rated value 6 kV
surge voltage resistance rated value 6 kV
degree of protection NEMA rating other
shock resistance according to IEC 60068-2-27 6g / 11 ms
mechanical service life (operating cycles) of contactor typical 10 000 000
type of assignment 2
type of protection according to ATEX directive 2014/34/EU Ex II (2) GD
certificate of suitability according to ATEX directive 2014/34/EU DMT 02 ATEX F 001
reference code according to IEC 81346-2:2019 Q
Substance Prohibitance (Date) 03/01/2017
Ambient conditions
ambient temperature
• during operation -20 +60 °C
• during storage -50 +80 °C
• during transport -50 +80 °C
temperature compensation -20 +60 °C
relative humidity during operation 10 95 %
Main circuit
number of poles for main current circuit 3
design of the switching contact electromechanical
adjustable current response value current of the current- dependent overload release  9 12.5 A
operating voltage
• rated value 690 V

a at AC 2 rated value maximum	600 \		
at AC 3a rated value maximum     at AC 3a rated value maximum	690 V		
at AC-3e rated value maximum	690 V		
operating frequency rated value	50 60 Hz		
operational current  • at AC-3 at 400 V rated value	12 A		
at AC-3e at 400 V rated value	12 A		
operating power			
• at AC-3	E 500 M		
<ul><li>— at 400 V rated value</li><li>◆ at AC-3e</li></ul>	5 500 W		
— at 400 V rated value	5 500 kW		
Control circuit/ Control	3 300 KW		
type of voltage of the control supply voltage	AC		
control supply voltage at AC	AC		
• at 50 Hz rated value	230 V		
at 50 Hz rated value      at 50 Hz rated value	230 230 V		
apparent holding power of magnet coil at AC	7.6 VA		
at 50 Hz	7.6 VA		
inductive power factor with the holding power of the coil	0.25		
at 50 Hz	0.25		
Auxiliary circuit	0.20		
product extension auxiliary switch	Yes		
Protective and monitoring functions	res		
-	CLASS 10		
trip class  design of the overload release	thermal (bimetallic)		
response value current of instantaneous short-circuit trip unit	163 A		
UL/CSA ratings	103 A		
full-load current (FLA) for 3-phase AC motor			
at 480 V rated value	11 A		
at 400 V rated value     at 600 V rated value	10 A		
yielded mechanical performance [hp]	10 A		
• for single-phase AC motor			
— at 110/120 V rated value	0.75 hp		
— at 230 V rated value	2 hp		
• for 3-phase AC motor	2 119		
— at 200/208 V rated value	3 hp		
— at 220/230 V rated value	3 hp		
— at 460/480 V rated value	7.5 hp		
— at 575/600 V rated value	10 hp		
Short-circuit protection	10 Hp		
product function short circuit protection	Yes		
design of the short-circuit trip	magnetic		
conditional short-circuit current (Iq)	magnotio		
at 400 V according to IEC 60947-4-1 rated value	150 000 A		
Installation/ mounting/ dimensions			
mounting position	vertical		
fastening method	On adapter for screw and snap-on mounting on 35 mm DIN rail		
height	269 mm		
width	90 mm		
depth	130 mm		
required spacing			
for grounded parts			
— forwards	32 mm		
— backwards	0 mm		
— upwards	50 mm		
— at the side	10 mm		
— downwards	10 mm		
for live parts			
for live parts     — forwards	32 mm		
for live parts     — forwards     — backwards	32 mm 0 mm		

— upwards	50 mm			
— downwards	10 mm			
— at the side	10 mm			
Connections/ Terminals				
type of electrical connection				
for main current circuit	spring-loaded terminals			
<ul> <li>for auxiliary and control circuit</li> </ul>	spring-loaded terminals			
Safety related data				
B10 value with high demand rate according to SN 31920	1 000 000			
proportion of dangerous failures				
with high demand rate according to SN 31920	73 %			
touch protection on the front according to IEC 60529	finger-safe, for vertical contact from the front			
Communication/ Protocol				
protocol is supported				
PROFINET IO protocol	No			
PROFIsafe protocol	No			
protocol is supported AS-Interface protocol	No			
Certificates/ approvals				
General Product Approval		For use in hazard- ous locations	Declaration of Conformity	

Confirmation











**Test Certificates** 

Marine / Shipping

Special Test Certificate

Type Test Certificates/Test Report









Marine / Shipping

(I)



Confirmation

other

Vibration and Shock

Railway

## Further information

Siemens has decided to exit the Russian market (see here).

https://press.siemens.com/global/en/pressrelease/siemens-wind-down-russian-business

Siemens is working on the renewal of the current EAC certificates.

Please contact your local Siemens office on the status of validity of the EAC certification if you intend to import or offer to supply these products to an EAC relevant market (other than the sanctioned EAEU member states Russia or Belarus).

Information on the packaging

https://support.industry.siemens.com/cs/ww/en/view/109813875

Information- and Downloadcenter (Catalogs, Brochures,...)

https://www.siemens.com/ic10

Industry Mall (Online ordering system)

https://mall.industry.siemens.com/mall/en/en/Catalog/product?mlfb=3RA2220-1KF24-0AP0

Cax online generator

http://support.automation.siemens.com/WW/CAXorder/default.aspx?lang=en&mlfb=3RA2220-1KF24-0AP0

Service&Support (Manuals, Certificates, Characteristics, FAQs,...)

https://support.industry.siemens.com/cs/ww/en/ps/3RA2220-1KF24-0AP0

 $Image\ database\ (product\ images,\ 2D\ dimension\ drawings,\ 3D\ models,\ device\ circuit\ diagrams,\ EPLAN\ macros,\ ...)$ 

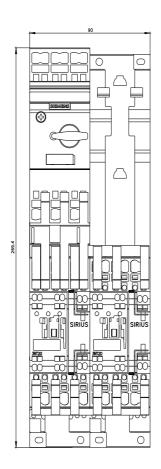
http://www.automation.siemens.com/bilddb/cax\_de.aspx?mlfb=3RA2220-1KF24-0AP0&lang=en

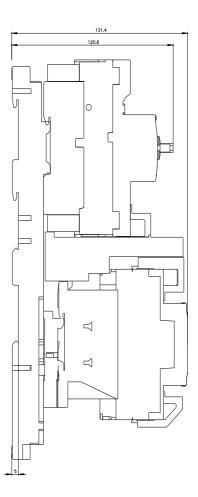
 $\textbf{Characteristic: Tripping characteristics, I}^{2}\textbf{t, Let-through current}$ 

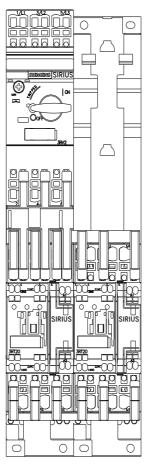
https://support.industry.siemens.com/cs/ww/en/ps/3RA2220-1KF24-0AP0/char

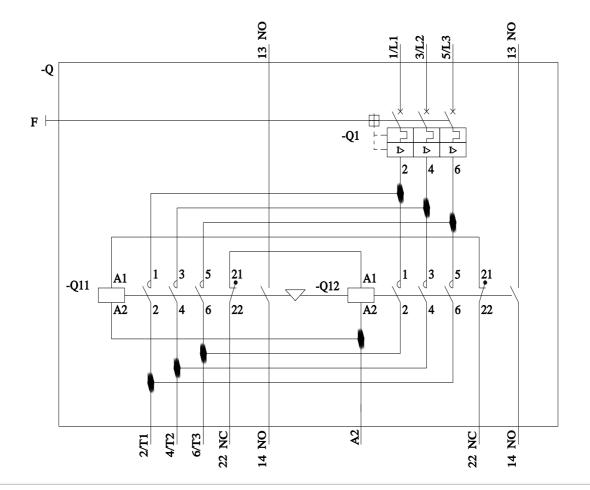
Further characteristics (e.g. electrical endurance, switching frequency)

http://www.automation.siemens.com/bilddb/index.aspx?view=Search&mlfb=3RA2220-1KF24-0AP0&objecttype=14&gridview=view1









last modified: 4/18/2023 🖸