## **SIEMENS**

Data sheet 3RH1921-1CD10



front-side auxiliary switch, 1 NO, leading, screw terminal, for contactors  $3\mathsf{RT}1$ 

General technical data		
product brand name	SIRIUS	
suitability for use	Contactor relay and power contactor	
protection class IP on the front	IP20	
ambient temperature		
during storage	-55 +80 °C	
<ul> <li>during operation</li> </ul>	-25 +60 °C	
mechanical service life (switching cycles) typical	10 000 000	
electrical endurance (switching cycles) at AC-15 at 230 V typical	200 000	
contact reliability of auxiliary contacts	1 faulty switching per 100 million (17 V, 1 mA)	
insulation voltage with degree of pollution 3 at AC rated value	690 V	
surge voltage resistance rated value	6 kV	
Auxiliary circuit		
number of NC contacts for auxiliary contacts		
<ul><li>instantaneous contact</li></ul>	0	
number of NO contacts for auxiliary contacts		
• instantaneous contact	0	
operational current of auxiliary contacts at AC-12		
• at 24 V	10 A	
• at 230 V	10 A	
• maximum	10 A	
operational current		
of auxiliary contacts		
— at AC-14		
— at 125 V	6 A	
— at 250 V	6 A	
— at AC-15	6.4	
— at 24 V	6 A	
— at 230 V	6 A 3 A	
<ul><li>— at 400 V</li><li>● at AC-15 at 690 V rated value</li></ul>	1 A	
at AC-15 at 690 V rated value     operational current	TA .	
of auxiliary contacts at DC-12		
of auxiliary contacts at DC-12     — at 24 V	10 A	
— at 110 V	3 A	
— at 110 V — at 220 V	1 A	
<ul> <li>with 2 current paths in series at DC-12</li> </ul>		
— at 24 V rated value	10 A	
— at 60 V rated value	10 A	
— at 110 V rated value	4 A	
at 110 v lated value		

-t 000 \/tdl	0.4	
— at 220 V rated value — at 440 V rated value	2 A 1.3 A	
— at 600 V rated value	0.65 A	
<ul> <li>with 3 current paths in series at DC-12</li> </ul>	0.03 A	
— at 24 V rated value	10 A	
— at 60 V rated value	10 A	
— at 110 V rated value	10 A	
— at 220 V rated value	3.6 A	
— at 440 V rated value	2.5 A	
— at 600 V rated value	1.8 A	
operational current	1.0 A	
of auxiliary contacts at DC-13		
— at 24 V	6 A	
— at 60 V	2 A	
— at 110 V	1 A	
— at 220 V	0.3 A	
<ul> <li>with 2 current paths in series at DC-13</li> </ul>	0.071	
— at 24 V rated value	10 A	
— at 60 V rated value	3.5 A	
— at 110 V rated value	1.3 A	
— at 220 V rated value	0.9 A	
— at 440 V rated value	0.2 A	
— at 600 V rated value	0.1 A	
<ul> <li>with 3 current paths in series at DC-13</li> </ul>	0.171	
— at 24 V rated value	10 A	
— at 60 V rated value	4.7 A	
— at 110 V rated value	3 A	
— at 220 V rated value	1.2 A	
— at 440 V rated value	0.5 A	
— at 600 V rated value	0.26 A	
Installation/ mounting/ dimensions		
fastening method	snap-on mounting	
width	10 mm	
height	38 mm	
depth	51 mm	
Connections/ Terminals		
type of electrical connection for auxiliary and control	screw-type terminals	
circuit		
type of connectable conductor cross-sections		
<ul> <li>for auxiliary contacts</li> </ul>		
— finely stranded		
<ul> <li>— with core end processing</li> </ul>	2x (0.5 1.5 mm²), 2x (0.75 2.5 mm²)	
<ul> <li>at AWG cables for auxiliary contacts</li> </ul>	2x (20 16), 2x (18 14)	
Safety related data		
product function mirror contact according to IEC 60947-4-1	Yes	
• note	with 3RT1	
product function positively driven operation according to IEC 60947-5-1	No	
Certificates/ approvals		
General Product Approval		Functional Safety/Safety of Machinery
Confirmation	on KC	Type Examination Certificate

**Declaration of Conformity** 

Marine / Shipping

**Test Certificates** 





Special Test Certificate







other	Railway
-------	---------

<u>Confirmation</u> <u>Vibration and Shock</u> <u>Special Test Certificate</u>

## **Further information**

Information- and Downloadcenter (Catalogs, Brochures,...)

https://www.siemens.com/ic10

Industry Mall (Online ordering system)

https://mall.industry.siemens.com/mall/en/en/Catalog/product?mlfb=3RH1921-1CD10

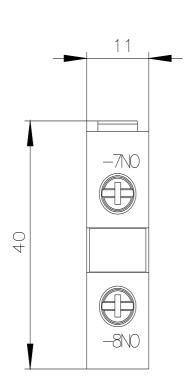
Cax online generator

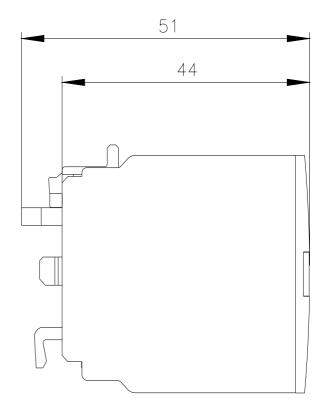
http://support.automation.siemens.com/WW/CAXorder/default.aspx?lang=en&mlfb=3RH1921-1CD10

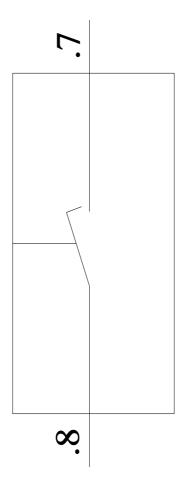
 ${\bf Service \& Support \ (Manuals, \ Certificates, \ Characteristics, \ FAQs, ...)}$ 

https://support.industry.siemens.com/cs/ww/en/ps/3RH1921-1CD10

Image database (product images, 2D dimension drawings, 3D models, device circuit diagrams, EPLAN macros, ...) <a href="http://www.automation.siemens.com/bilddb/cax\_de.aspx?mlfb=3RH1921-1CD10&lang=en">http://www.automation.siemens.com/bilddb/cax\_de.aspx?mlfb=3RH1921-1CD10&lang=en</a>







last modified: 1/18/2021 🖸