3RT1024-1AP60 Page 1

SIEMENS

Product data sheet 3RT1024-1AP60

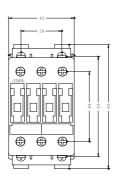


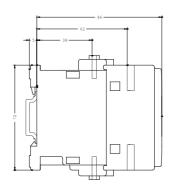
CONTACTOR, AC-3 5,5 KW/400 V, AC 220V 50HZ/240V 60HZ, 3-POLE, SIZE S0, SCREW CONNECTION

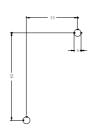
General details:	
Size of the contactor	S0
Number of poles	3
Control circuit:	
Design of activation of the operating mechanism	conventional
Type of voltage	AC
Control supply voltage	
• at 50 Hz / for AC / rated value / minimum	220 V
 at 50 Hz / for AC / rated value / maximum 	220 V
• at 60 Hz / for AC / rated value / minimum	240 V
• at 60 Hz / for AC / rated value / maximum	240 V
Supply voltage frequency / for auxiliary and control current circuit / rated value	
• minimum	50 Hz
• maximum	60 Hz
Main circuit:	
Number of NC contacts / for main contacts	0
Number of NO contacts / for main contacts	3
Operating current	

3RT1024-1AP60 Page 2

• at AC-3 / at 400 V / rated value	12 A
• at AC-1 / at 400 V / rated value	40 A
Service power	
• at AC-3 / at 400 V / rated value	5.5 kW
• at AC-1 / at 400 V / rated value	23 kW
Auxiliary circuit:	
Number of NO contacts / for auxiliary contact	0
Number of NC contacts / for auxiliary contact	0
Connection type:	
Connection type.	
Design of the electrical connection / for main current circuit	screw-type terminals
Design of the electrical connection / for main current	screw-type terminals screw-type terminals
Design of the electrical connection / for main current circuit Design of the electrical connection / for auxiliary and	
Design of the electrical connection / for main current circuit Design of the electrical connection / for auxiliary and control current circuit	







3RT1024-1AP60 Page 3

last change: 10/31/2006

Technical Assistance: +49 (0) 911-895-5900 (8°° - 17°° CET)

Fax: +49 (0) 911-895-5907

E-Mail: technical-assistance@siemens.com

Internet: www.siemens.de/lowvoltage/technical-assistance