

Product data sheet 3RT2026-2BB40

CONTACTOR, AC-3, 11KW/400V, 1NO+1NC, DC 24V, 3-POLE, SZ SO SPRING-LOADED TERMINAL

General technical data:		
Product brand name		SIRIUS
Product designation		3RT2 contactor
Size of the contactor		SO
Protection class IP / frontal/front side		IP20
Degree of pollution		3
Altitude of installation site / at a height over sea level / maximum	m	2,000
Ambient temperature		
during storage	°C	-55 80
during the operating phase	°C	-25 60
during transport	°C	-55 80
Resistance against shock		12.5g / 5 ms and 7.8g / 10 ms
Impulse voltage resistance / rated value	kV	6
Insulation voltage / rated value	V	690
Resistive loss		
per conductor / typical	W	1.6
of the magnet coil / at DC / typical	W	5.9
Item designation		
 according to DIN 40719 extendable after IEC 204-2 / according to IEC 750 		К
according to DIN EN 61346-2		Q
Mechanical operating cycles as operating time		
of the contactor / typical		10,000,000
of the contactor with added auxiliary switch block / typical		10,000,000
 of the contactor with added electronics-compatible auxiliary switch block / typical 		10,000,000

Main circuit:		
Number of poles / for main current circuit	3	
Number of NC contacts / for main contacts	0	
Number of NO contacts / for main contacts	3	
Operating voltage / at 3 AC / rated value		

• maximum	V	690
Operating current / at AC-1 / at 400 V		
• at 40 °C ambient temperature / rated value	Α	40
• at 60 °C ambient temperature / rated value	Α	35
Operating current		
• at AC-2 / at 400 V / rated value	Α	25
• at AC-3 / at 400 V / rated value	Α	25
• at AC-4 / at 400 V / rated value	А	15.5
• with 1 current path / at DC-1		
• at 24 V / rated value	А	35
• at 110 V / rated value	А	4.5
• with 2 current paths in series / at DC-1		
• at 24 V / rated value	Α	35
• at 110 V / rated value	А	35
• with 3 current paths in series / at DC-1		
• at 24 V / rated value	А	35
• at 110 V / rated value	А	35
• with 1 current path / at DC-3 / at DC-5		
• at 24 V / rated value	Α	20
• at 110 V / rated value	Α	2.5
• with 2 current paths in series / at DC-3 / at DC-5		
• at 24 V / rated value	А	35
• at 110 V / rated value	А	15
• with 3 current paths in series / at DC-3 / at DC-5		
• at 24 V / rated value	А	35
• at 110 V / rated value	Α	35
Service power		
• at AC-2 / at 400 V / rated value	kW	11
• at AC-3		
• at 400 V / rated value	kW	11
• at 500 V / rated value	kW	11
• at 690 V / rated value	kW	11
• at AC-4 / at 400 V / rated value	kW	7.5
Operating reactive power / at AC-6b		
• at 230 V / rated value	var	0
• at 400 V / rated value	var	0
• at 690 V / rated value	var	0
Off-load operating frequency	1/h	1,500
Switching frequency		
• at AC-1 / according to IEC 60947-6-2 / maximum	1/h	1,000

• at AC-2 / according to IEC 60947-6-2 / maximum	1/h	750
• at AC-3 / according to IEC 60947-6-2 / maximum	1/h	750
at AC-4 / according to IEC 60947-6-2 / maximum	1/h	250

Control circuit:		
Design of activation of the operating mechanism		conventional
Type of voltage / of the controlled supply voltage		DC
Control supply voltage / 1		
• for DC		
rated value	V	24
Operating range factor control supply voltage rated value / of solenoid		
• for DC		0.8 1.1
Pull-in power / of the solenoid / with DC	W	5.9
Holding power / of solenoid / with DC	W	5.9

Auxiliary circuit:		
Product extension / auxiliary switch		Yes
Contact reliability / of the auxiliary contacts		1 faulty switching per 100 million (17 V, 1 mA)
Number of NC contacts / for auxiliary contacts		
• instantaneous switching		1
lagging switching		0
Number of NO contacts / for auxiliary contacts		
instantaneous switching		1
leading switching		0
Operating current / of the auxiliary contacts		
• at AC-12 / maximum	Α	10
• at AC-15		
• at 230 V	Α	10
• at 400 V	Α	3
• at DC-12		
• at 48 V	Α	6
• at 60 V	Α	6
• at 110 V	А	3
• at 220 V	Α	1
• at DC-13		
• at 24 V	Α	6
• at 48 V	Α	2
• at 60 V	Α	2
• at 110 V	Α	1
• at 220 V	Α	0.3

Short-circuit:	
Design of the fuse link	
• for short-circuit protection of the auxiliary switch / required	fuse gL/gG: 10 A
• for short-circuit protection of the main circuit	
at type of coordination 1 / required	gL/gG LV HRC 3NA, DIAZED 5SB, NEOZED 5SE: 100 A
• at type of coordination 2 / required	gL/gG LV HRC 3NA, DIAZED 5SB, NEOZED 5SE:

35A

Installation/mounting/dimensions:		
built in orientation		vertical
Type of fixing/fixation		screw and snap-on mounting onto 35 mm standard mounting rail according to DIN EN 50022
Type of fixing/fixation / Series installation		Yes
Width	mm	45
Height	mm	102
Depth	mm	102
distance, to be maintained, to the ranks assembly		
• forwards	mm	0
• backwards	mm	0
• upwards	mm	6
• downwards	mm	6
• sidewards	mm	0
distance, to be maintained, to earthed part		
• forwards	mm	6
• backwards	mm	0
• upwards	mm	6
• downwards	mm	6
• sidewards	mm	6
distance, to be maintained, conductive elements		
• forwards	mm	6
• backwards	mm	6
• upwards	mm	6
• downwards	mm	10
• sidewards	mm	6

Connections:		
design of the electrical connection		
for main current circuit		spring-loaded terminals
 for auxiliary and control current circuit 		spring-loaded terminals
Type of the connectable conductor cross-section		

• for main contacts	
• unifilar	2x (1 10 mm2)
• stranded wire	2x (1 10 mm2)
• stranded wire	
 with conductor end processing 	2x (1 6 mm2)
without conductor final cutting	2x (1 6 mm2)
at AWG-conductors / for main contacts	1x (18 8)
for auxiliary contact	
• solid	2x (0.5 2.5 mm2)
stranded wire	
with wire end processing	2x (0.5 1.5 mm2)
without conductor final cutting	2 x (0.5 1.5 mm2)
• for AWG conductors / for auxiliary contacts	2x (20 14)

Certificates/approvals:			
verification of suitability		CE/UL/CSA/CCC	
Safety:			
B10 value / with high demand rate			
according to SN 31920		1,000,000	
T1 value / for proof test interval or service life			
according to IEC 61508	а	20	
Proportion of dangerous failures			
• with low demand rate / according to SN 31920	%	75	
• with high demand rate / according to SN 31920	%	75	
Failure rate (FIT value) / with low demand rate			
according to SN 31920	FIT	50	

finger-safe

Further information:

Protection against electrical shock

Information- and Downloadcenter (Catalogs, Brochures,...)

http://www.siemens.com/industrial-controls/catalogs

Global Industry Mall (Online ordering system)

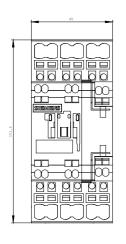
 $\underline{\text{http://www.siemens.com/industrial-controls/mall}}$

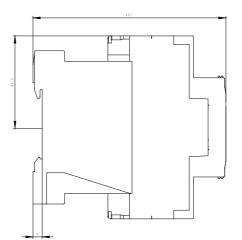
Service&Support (Manuals, Certificates, Characteristics, FAQs,...)

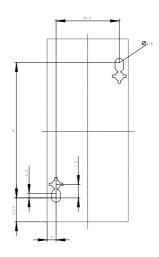
http://support.automation.siemens.com/WW/view/en/3RT2026-2BB40/all

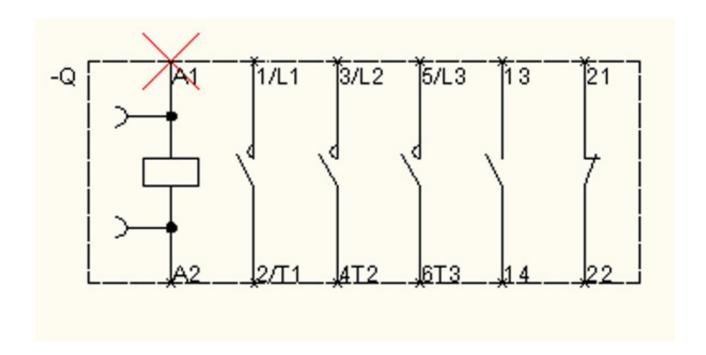
Image database (product images, 2D dimension drawings, 3D models, device circuit diagrams, ...)

 $\underline{\text{http://www.automation.siemens.com/bilddb/cax_en.aspx?mlfb=3RT2026-2BB40}$









last change: May 8, 2010