## **SIEMENS**

Data sheet 3RT2028-1AN60



power contactor, AC-3e/AC-3, 38 A, 18.5 kW / 400 V, 3-pole, 200 V AC, 50 Hz / 200-220 V, 60 Hz, auxiliary contacts: 1 NO + 1 NC, screw terminal, size: S0

and death death and the state of	
product designation	Power contactor
product type designation	3RT2
General technical data	
size of contactor	S0
product extension	
function module for communication	No
auxiliary switch	Yes
power loss [W] for rated value of the current	
at AC in hot operating state	9.6 W
at AC in hot operating state per pole	3.2 W
without load current share typical	10.5 W
insulation voltage	
of main circuit with degree of pollution 3 rated value	690 V
of auxiliary circuit with degree of pollution 3 rated value	690 V
surge voltage resistance	
of main circuit rated value	6 kV
of auxiliary circuit rated value	6 kV
maximum permissible voltage for protective separation between coil and main contacts according to EN 60947-1	400 V
shock resistance at rectangular impulse	
• at AC	8,3g / 5 ms, 5,3g / 10 ms
shock resistance with sine pulse	
• at AC	13,5g / 5 ms, 8,3g / 10 ms
mechanical service life (operating cycles)	
of contactor typical	10 000 000
of the contactor with added electronically optimized auxiliary switch block typical	5 000 000
of the contactor with added auxiliary switch block typical	10 000 000
reference code according to IEC 81346-2	Q
Substance Prohibitance (Date)	10/01/2009
Ambient conditions	
installation altitude at height above sea level maximum	2 000 m
ambient temperature	
during operation	-25 +60 °C
during storage	-55 +80 °C
relative humidity minimum	10 %
relative humidity at 55 °C according to IEC 60068-2-30 maximum	95 %
Main circuit	
number of poles for main current circuit	3

	3
operating voltage	
<ul> <li>at AC-3 rated value maximum</li> </ul>	690 V
at AC-3e rated value maximum	690 V
operational current	
• at AC-1 at 400 V at ambient temperature 40 °C rated	50 A
value	
• at AC-1	
<ul> <li>up to 690 V at ambient temperature 40 °C rated value</li> </ul>	50 A
— up to 690 V at ambient temperature 60 °C rated	42 A
value	
• at AC-3	
— at 400 V rated value	38 A
— at 500 V rated value	32 A
— at 690 V rated value	21 A
• at AC-3e	
— at 400 V rated value	38 A
— at 500 V rated value	32 A
— at 690 V rated value	21 A
• at AC-4 at 400 V rated value	22 A
• at AC-5a up to 690 V rated value	44 A
• at AC-5b up to 400 V rated value	31.5 A
• at AC-6a	
— up to 230 V for current peak value n=20 rated value	30.8 A
— up to 400 V for current peak value n=20 rated value	30.8 A
— up to 500 V for current peak value n=20 rated value	30.8 A
— up to 690 V for current peak value n=20 rated value	21 A
• at AC-6a	
— up to 230 V for current peak value n=30 rated value	20.5 A
— up to 400 V for current peak value n=30 rated value	20.5 A
— up to 500 V for current peak value n=30 rated value	21.4 A
— up to 690 V for current peak value n=30 rated value	21 A
minimum cross-section in main circuit at maximum AC-1 rated	10 mm²
	10 11111
value	10 11111
value operational current for approx. 200000 operating cycles at	12 A
value operational current for approx. 200000 operating cycles at AC-4	
value operational current for approx. 200000 operating cycles at AC-4  • at 400 V rated value	12 A
value operational current for approx. 200000 operating cycles at AC-4  • at 400 V rated value • at 690 V rated value	12 A
value operational current for approx. 200000 operating cycles at AC-4  • at 400 V rated value • at 690 V rated value operational current	12 A
value operational current for approx. 200000 operating cycles at AC-4  • at 400 V rated value • at 690 V rated value operational current • at 1 current path at DC-1	12 A 12 A
value operational current for approx. 200000 operating cycles at AC-4  • at 400 V rated value • at 690 V rated value operational current • at 1 current path at DC-1 — at 24 V rated value	12 A 12 A 35 A
value operational current for approx. 200000 operating cycles at AC-4  • at 400 V rated value • at 690 V rated value operational current • at 1 current path at DC-1  — at 24 V rated value — at 60 V rated value	12 A 12 A 35 A 20 A
value  operational current for approx. 200000 operating cycles at AC-4  • at 400 V rated value • at 690 V rated value  operational current  • at 1 current path at DC-1  — at 24 V rated value  — at 60 V rated value  — at 110 V rated value	12 A 12 A 35 A 20 A 4.5 A
value operational current for approx. 200000 operating cycles at AC-4  • at 400 V rated value • at 690 V rated value operational current • at 1 current path at DC-1  — at 24 V rated value — at 60 V rated value — at 110 V rated value — at 220 V rated value	12 A 12 A 35 A 20 A 4.5 A 1 A
value operational current for approx. 200000 operating cycles at AC-4  • at 400 V rated value • at 690 V rated value operational current • at 1 current path at DC-1  — at 24 V rated value — at 60 V rated value — at 110 V rated value — at 220 V rated value — at 440 V rated value — at 440 V rated value	12 A 12 A 35 A 20 A 4.5 A 1 A 0.4 A
value operational current for approx. 200000 operating cycles at AC-4  • at 400 V rated value • at 690 V rated value operational current • at 1 current path at DC-1  — at 24 V rated value — at 60 V rated value — at 110 V rated value — at 220 V rated value — at 440 V rated value — at 600 V rated value	12 A 12 A 35 A 20 A 4.5 A 1 A 0.4 A
value operational current for approx. 200000 operating cycles at AC-4  • at 400 V rated value • at 690 V rated value operational current  • at 1 current path at DC-1  — at 24 V rated value  — at 60 V rated value  — at 110 V rated value  — at 220 V rated value  — at 440 V rated value  — at 600 V rated value  — at 600 V rated value  — at 600 V rated value  • with 2 current paths in series at DC-1	12 A 12 A 35 A 20 A 4.5 A 1 A 0.4 A
value operational current for approx. 200000 operating cycles at AC-4  • at 400 V rated value • at 690 V rated value operational current • at 1 current path at DC-1  — at 24 V rated value — at 60 V rated value — at 110 V rated value — at 220 V rated value — at 440 V rated value — at 600 V rated value — at 22 V rated value • with 2 current paths in series at DC-1 — at 24 V rated value	12 A 12 A 35 A 20 A 4.5 A 1 A 0.4 A 0.25 A
operational current for approx. 200000 operating cycles at AC-4  • at 400 V rated value • at 690 V rated value  operational current  • at 1 current path at DC-1  — at 24 V rated value  — at 60 V rated value  — at 110 V rated value  — at 220 V rated value  — at 440 V rated value  — at 600 V rated value  • with 2 current paths in series at DC-1  — at 24 V rated value  — at 600 V rated value  — at 600 V rated value	12 A 12 A 35 A 20 A 4.5 A 1 A 0.4 A 0.25 A
value operational current for approx. 200000 operating cycles at AC-4  • at 400 V rated value • at 690 V rated value operational current  • at 1 current path at DC-1  — at 24 V rated value — at 60 V rated value — at 110 V rated value — at 220 V rated value — at 440 V rated value — at 600 V rated value — at 600 V rated value — at 600 V rated value  • with 2 current paths in series at DC-1  — at 24 V rated value — at 60 V rated value — at 60 V rated value — at 110 V rated value — at 110 V rated value	12 A 12 A 35 A 20 A 4.5 A 1 A 0.4 A 0.25 A
operational current for approx. 200000 operating cycles at AC-4  • at 400 V rated value • at 690 V rated value  operational current  • at 1 current path at DC-1  — at 24 V rated value  — at 60 V rated value  — at 110 V rated value  — at 220 V rated value  — at 440 V rated value  — at 600 V rated value  — at 24 V rated value  — at 600 V rated value  — at 600 V rated value  • with 2 current paths in series at DC-1  — at 24 V rated value  — at 60 V rated value  — at 110 V rated value  — at 220 V rated value	12 A 12 A 35 A 20 A 4.5 A 1 A 0.4 A 0.25 A 35 A 35 A 35 A
operational current for approx. 200000 operating cycles at AC-4  • at 400 V rated value • at 690 V rated value  operational current  • at 1 current path at DC-1  — at 24 V rated value  — at 110 V rated value  — at 110 V rated value  — at 440 V rated value  — at 600 V rated value  — at 600 V rated value  — at 600 V rated value  — at 220 V rated value  — at 600 V rated value  — at 24 V rated value  • with 2 current paths in series at DC-1  — at 24 V rated value  — at 60 V rated value  — at 440 V rated value  — at 600 V rated value  — at 600 V rated value  — at 600 V rated value	12 A 12 A 12 A 35 A 20 A 4.5 A 1 A 0.4 A 0.25 A 35 A 35 A 35 A 35 A 35 A
operational current for approx. 200000 operating cycles at AC-4  • at 400 V rated value • at 690 V rated value  operational current  • at 1 current path at DC-1  — at 24 V rated value  — at 600 V rated value  — at 110 V rated value  — at 220 V rated value  — at 440 V rated value  — at 600 V rated value  — at 600 V rated value  — at 600 V rated value  • with 2 current paths in series at DC-1  — at 24 V rated value  — at 600 V rated value  — at 440 V rated value  — at 600 V rated value	12 A 12 A 12 A 20 A 4.5 A 1 A 0.4 A 0.25 A 35 A 35 A 35 A 35 A 36 A 37 A 38
operational current for approx. 200000 operating cycles at AC-4  • at 400 V rated value • at 690 V rated value  operational current  • at 1 current path at DC-1  — at 24 V rated value  — at 60 V rated value  — at 110 V rated value  — at 220 V rated value  — at 440 V rated value  — at 600 V rated value  — at 600 V rated value  — at 600 V rated value  • with 2 current paths in series at DC-1  — at 24 V rated value  — at 110 V rated value  — at 440 V rated value  — at 600 V rated value  — at 600 V rated value  — at 600 V rated value  — at 220 V rated value  — at 440 V rated value  — at 600 V rated value	12 A 12 A 12 A 35 A 20 A 4.5 A 1 A 0.4 A 0.25 A 35 A 35 A 35 A 36 A 37 A 38
poperational current for approx. 200000 operating cycles at AC-4  • at 400 V rated value • at 690 V rated value  operational current  • at 1 current path at DC-1  — at 24 V rated value  — at 60 V rated value  — at 110 V rated value  — at 440 V rated value  — at 600 V rated value  • with 2 current paths in series at DC-1  — at 24 V rated value  — at 110 V rated value  • at 110 V rated value  • with 2 current paths in series at DC-1  — at 24 V rated value  — at 110 V rated value  — at 600 V rated value  — at 440 V rated value  — at 220 V rated value  — at 220 V rated value  — at 220 V rated value  — at 24 V rated value  — at 440 V rated value  — at 600 V rated value  — at 600 V rated value  • with 3 current paths in series at DC-1  — at 24 V rated value  • with 3 current paths in series at DC-1  — at 24 V rated value  — at 60 V rated value	12 A 12 A 12 A 20 A 4.5 A 1 A 0.4 A 0.25 A 35 A 35 A 35 A 36 A 37 A 38
operational current for approx. 200000 operating cycles at AC-4  • at 400 V rated value • at 690 V rated value  operational current  • at 1 current path at DC-1  — at 24 V rated value  — at 110 V rated value  — at 110 V rated value  — at 440 V rated value  — at 600 V rated value  — at 600 V rated value  — at 24 V rated value  — at 600 V rated value  • with 2 current paths in series at DC-1  — at 24 V rated value  — at 110 V rated value  — at 60 V rated value  — at 60 V rated value  — at 220 V rated value  — at 24 V rated value  — at 24 V rated value  — at 24 V rated value  — at 600 V rated value  — at 600 V rated value  — at 600 V rated value  • with 3 current paths in series at DC-1  — at 24 V rated value  — at 100 V rated value	12 A 12 A 12 A 20 A 4.5 A 1 A 0.4 A 0.25 A 35 A 35 A 35 A 36 A 37 A 38
operational current for approx. 200000 operating cycles at AC-4  • at 400 V rated value • at 690 V rated value  operational current  • at 1 current path at DC-1  — at 24 V rated value  — at 110 V rated value  — at 220 V rated value  — at 440 V rated value  — at 600 V rated value  — at 600 V rated value  • with 2 current paths in series at DC-1  — at 24 V rated value  — at 60 V rated value  — at 220 V rated value  — at 24 V rated value  — at 24 V rated value  — at 24 V rated value  — at 600 V rated value  — at 24 V rated value  — at 24 V rated value  — at 24 V rated value  — at 20 V rated value	12 A 12 A 12 A 20 A 4.5 A 1 A 0.4 A 0.25 A 35 A 35 A 35 A 35 A 36 A 37 A 38
operational current for approx. 200000 operating cycles at AC-4  • at 400 V rated value • at 690 V rated value  operational current  • at 1 current path at DC-1  — at 24 V rated value  — at 110 V rated value  — at 110 V rated value  — at 440 V rated value  — at 600 V rated value  — at 600 V rated value  — at 24 V rated value  — at 600 V rated value  • with 2 current paths in series at DC-1  — at 24 V rated value  — at 110 V rated value  — at 60 V rated value  — at 60 V rated value  — at 220 V rated value  — at 24 V rated value  — at 24 V rated value  — at 24 V rated value  — at 600 V rated value  — at 600 V rated value  — at 600 V rated value  • with 3 current paths in series at DC-1  — at 24 V rated value  — at 100 V rated value	12 A 12 A 12 A 20 A 4.5 A 1 A 0.4 A 0.25 A 35 A 35 A 35 A 36 A 37 A 38

	1041/4	00.4
	— at 24 V rated value	20 A
- with 2 current paths in series at DC-3 at DC-5  - at 24 V raied value - at 10 V raied value - at 110 V raied value - at 20 V raied value - at 20 V raied value - at 20 V raied value - at 60 V raied value - at 10 V raied value - at 100 V rai		
		0.06 A
	•	
	— at 24 V rated value	35 A
	— at 60 V rated value	35 A
	— at 110 V rated value	15 A
0.16 A	— at 220 V rated value	3 A
With 3 current paths in series at DC-3 at DC-5	— at 440 V rated value	0.27 A
	— at 600 V rated value	0.16 A
	<ul> <li>with 3 current paths in series at DC-3 at DC-5</li> </ul>	
	— at 24 V rated value	35 A
- at 220 V rated value - at 440 V rated value - 20 A A - 24 A C - 3 A C -	— at 60 V rated value	35 A
	— at 110 V rated value	35 A
A	— at 220 V rated value	10 A
operating power	— at 440 V rated value	0.6 A
* at AC-3	— at 600 V rated value	0.6 A
at 230 V rated value at 400 V rated value at 690 V rated value at 690 V rated value at 690 V rated value at 230 V rated value at 250 V rated value 20 rated value at 250 V rated value 20 rated value 20 rated value 20 V	operating power	
at 400 V rated value at 690 V rated value at 690 V rated value at 690 V rated value at 400 V rated value at 690 V roted value at 690 V for current peak value n=20 rated value up to 500 V for current peak value n=20 rated value up to 500 V for current peak value n=20 rated value up to 500 V for current peak value n=30 rated value up to 500 V for		
at 400 V rated value at 690 V rated value at 690 V rated value at 690 V rated value at 400 V rated value at 690 V roted value at 690 V for current peak value n=20 rated value up to 500 V for current peak value n=20 rated value up to 500 V for current peak value n=20 rated value up to 500 V for current peak value n=30 rated value up to 500 V for	— at 230 V rated value	11 kW
at 500 V rated value at 690 V rated value at 230 V rated value at 230 V rated value at 400 V rated value at 400 V rated value at 690 V rot current peak value n=20 rated value at 690 V rot current peak value n=20 rated value at 690 V for current peak value n=20 rated value at 690 V for current peak value n=20 rated value at 690 V for current peak value n=30 rated value at 690 V for current peak value n=30 rated value at 690 V for current peak value n=30 rated value at 690 V for current peak value n=30 rated value at 690 V for current peak value n=30 rated value at 690 V for current peak value n=30 rated value at 690 V for current peak value n=30 rated value at 690 V for current peak value n=30 rated value at 690 V for current peak value n=30 rated value at 690 V for current peak value n=30 rated value at 690 V for current peak value n=30 rated value at 690 V for current peak value n=30 rated value at 690 V for current for 600 V for 600 V for current for 600 V for 600	— at 400 V rated value	
at 690 V rated value  at AC-3e  — at 230 V rated value — at 400 V rated value — at 500 V rated value — at 500 V rated value — at 690 V rated value  operating power for approx. 200000 operating cycles at AC-  4  at 400 V rated value — at 690 V rated value — at 690 V rated value — at 690 V rated value — to 230 V for current peak value n=20 rated value — up to 200 V for current peak value n=20 rated value — up to 800 V for current peak value n=20 rated value — up to 890 V for current peak value n=20 rated value — up to 230 V for current peak value n=30 rated value — up to 400 V for current peak value n=30 rated value — up to 800 V for current to cold operating state up to 40 °C — ilimited to 1 s switching at zero current maximum — ilimited to 1 s switching at zero current maximum — ilimited to 5 s witching at zero current maximum — ilimited to 60 s switching at ze		
at AC-3e  —at 230 V rated value —at 690 V rated value —at 680 V r		
- at 230 V rated value - at 400 V rated value - at 590 V rated value - at 590 V rated value - at 590 V rated value - at 690 V rated value - up to 230 V for current peak value n=20 rated value - up to 500 V for current peak value n=20 rated value - up to 500 V for current peak value n=20 rated value - up to 500 V for current peak value n=20 rated value - up to 500 V for current peak value n=30 rated value - up		
- at 400 V rated value - at 500 V rated value - at 690 V rated value - at 690 V rated value  operating power for approx. 200000 operating cycles at AC-4  • at 400 V rated value • at 690 V rated value • at 690 V rated value • at 690 V rated value • up to 230 V for current peak value n=20 rated value • up to 500 V for current peak value n=20 rated value • up to 500 V for current peak value n=20 rated value • up to 590 V for current peak value n=20 rated value • up to 590 V for current peak value n=20 rated value • up to 590 V for current peak value n=30 rated value • up to 590 V for current peak value n=30 rated value • up to 590 V for current peak value n=30 rated value • up to 500 V for current peak value n=30 rated value • up to 500 V for current peak value n=30 rated value • up to 500 V for current peak value n=30 rated value • up to 500 V for current peak value n=30 rated value • up to 500 V for current peak value n=30 rated value • up to 500 V for current peak value n=30 rated value • up to 500 V for current peak value n=30 rated value • up to 500 V for current peak value n=30 rated value • up to 500 V for current peak value n=30 rated value • up to 500 V for current peak value n=30 rated value • up to 500 V for current peak value n=30 rated value • up to 500 V for current peak value n=30 rated value • up to 500 V for current peak value n=30 rated value • up to 500 V for current peak value n=30 rated value • limited to 1 s switching at zero current maximum • limited to 5 s switching at zero current maximum • limited to 60 s switching at zero current maximum • limited to 60 s switching at zero current maximum • limited to 60 s switching at zero current maximum • limited to 60 s switching at zero current maximum • limited to 60 s switching at zero current maximum • limited to 60 s switching at zero current maximum • limited to 60 s switching at zero current maximum • limited to 60 s switching at zero current maximum • limited to 60 s switching at zero current maximum • limited to 60 s switching at zero curren		11 kW
- at 500 V rated value - at 690 V rated value  operating power for approx. 200000 operating cycles at AC-4  • at 400 V rated value • at 690 V rated value • at 690 V rated value • up to 230 V for current peak value n=20 rated value • up to 400 V for current peak value n=20 rated value • up to 690 V for current peak value n=20 rated value • up to 690 V for current peak value n=20 rated value • up to 690 V for current peak value n=20 rated value • up to 690 V for current peak value n=20 rated value • up to 500 V for current peak value n=20 rated value • up to 500 V for current peak value n=30 rated value • up to 500 V for current peak value n=30 rated value • up to 500 V for current peak value n=30 rated value • up to 500 V for current peak value n=30 rated value • up to 690 V for current peak value n=30 rated value • up to 690 V for current peak value n=30 rated value • up to 690 V for current peak value n=30 rated value • up to 690 V for current peak value n=30 rated value • up to 500 V for current peak value n=30 rated value • up to 500 V for current peak value n=30 rated value • up to 500 V for current peak value n=30 rated value • up to 500 V for current peak value n=30 rated value • up to 690 V for current peak value n=30 rated value • 25 kVA  18.5 kVA  25 kVA  25 kVA  26 kVA  27.3 kVA  28 kVA  28 kVA  29 kVA  29 kVA  20 kVA		
operating power for approx. 200000 operating cycles at AC-4  • at 400 V rated value • at 590 V rated value • up to 230 V for current peak value n=20 rated value • up to 530 V for current peak value n=20 rated value • up to 500 V for current peak value n=20 rated value • up to 500 V for current peak value n=20 rated value • up to 690 V for current peak value n=20 rated value • up to 690 V for current peak value n=30 rated value • up to 500 V for current peak value n=30 rated value • up to 500 V for current peak value n=30 rated value • up to 500 V for current peak value n=30 rated value • up to 500 V for current peak value n=30 rated value • up to 500 V for current peak value n=30 rated value • up to 500 V for current peak value n=30 rated value • up to 500 V for current peak value n=30 rated value • up to 500 V for current peak value n=30 rated value • up to 500 V for current peak value n=30 rated value • up to 500 V for current peak value n=30 rated value • up to 500 V for current peak value n=30 rated value • up to 500 V for current peak value n=30 rated value • up to 500 V for current peak value n=30 rated value • up to 500 V for current peak value n=30 rated value • up to 500 V for current peak value n=30 rated value • up to 500 V for current peak value n=30 rated value • up to 500 V for current peak value n=30 rated value • up to 500 V for current peak value n=30 rated value • up to 500 V for current peak value n=30 rated value • limited to 1 s switching at zero current maximum • limited to 5 s switching at zero current maximum • limited to 60 s switching at zero current maximum • limited to 60 s switching at zero current maximum • limited to 60 s switching at zero current maximum • limited to 60 s switching at zero current maximum • limited to 60 s switching at zero current maximum • limited to 60 s switching at zero current maximum • limited to 60 s switching at zero current maximum • limited to 60 s switching at zero current maximum • limited to 60 s switching at zero current maximum • limited to 60 s s		
operating power for approx. 200000 operating cycles at AC- 4  • at 400 V rated value • at 690 V rated value • up to 230 V for current peak value n=20 rated value • up to 500 V for current peak value n=20 rated value • up to 500 V for current peak value n=20 rated value • up to 690 V for current peak value n=20 rated value • up to 690 V for current peak value n=30 rated value • up to 230 V for current peak value n=30 rated value • up to 500 V for current peak value n=30 rated value • up to 500 V for current peak value n=30 rated value • up to 500 V for current peak value n=30 rated value • up to 500 V for current peak value n=30 rated value • up to 500 V for current peak value n=30 rated value • up to 690 V for current maximum • limited to 1 s switching at zero current maximum • limited to 1 s switching at zero current maximum • limited to 5 s switching at zero current maximum • limited to 60 s switching at zero current maximum • limited to 60 s switchi		
• at 400 V rated value     • at 690 V rated value     • at 690 V rated value     • at 690 V rated value     • up to 230 V for current peak value n=20 rated value     • up to 400 V for current peak value n=20 rated value     • up to 500 V for current peak value n=20 rated value     • up to 500 V for current peak value n=20 rated value     • up to 230 V for current peak value n=20 rated value     • up to 230 V for current peak value n=30 rated value     • up to 500 V for current peak value n=30 rated value     • up to 500 V for current peak value n=30 rated value     • up to 690 V for current peak value n=30 rated value     • up to 500 V for current peak value n=30 rated value     • up to 690 V for current peak value n=30 rated value     • limited to 1 s switching at zero current maximum     • limited to 5 s switching at zero current maximum     • limited to 10 s switching at zero current maximum     • limited to 60 s switching at zero current maximum     • limited		100
at 690 V rated value  operating apparent power at AC-6a  up to 230 V for current peak value n=20 rated value  up to 400 V for current peak value n=20 rated value  up to 690 V for current peak value n=20 rated value  up to 690 V for current peak value n=20 rated value  operating apparent power at AC-6a  up to 230 V for current peak value n=20 rated value  up to 690 V for current peak value n=30 rated value  up to 500 V for current peak value n=30 rated value  up to 500 V for current peak value n=30 rated value  up to 690 V for current peak value n=30 rated value  up to 690 V for current peak value n=30 rated value  in to 690 V for current peak value n=30 rated value  in the 690 V for current peak value n=30 rated value  in the 690 V for current peak value n=30 rated value  in the 690 V for current peak value n=30 rated value  in the 690 V for current peak value n=30 rated value  in the 690 V for current peak value n=30 rated value  in the 690 V for current peak value n=30 rated value  in the 690 V for current peak value n=30 rated value  in the 690 V for current peak value n=30 rated value  593 A; Use minimum cross-section acc. to AC-1 rated value  in the 690 S switching at zero current maximum  in the 690 S switching at zero current maximum  in the 690 S switching at zero current maximum  in the 690 S switching at zero current maximum  in the 690 S switching at zero current maximum  in the 690 S switching at zero current maximum  in the 690 S switching at zero current maximum  in the 690 S switching at zero current maximum  in the 690 S switching at zero current maximum  in the 690 S switching at zero current maximum  in the 690 S switching at zero current maximum  in the 690 S switching at zero current maximum  in the 690 S switching at zero current maximum  in the 690 S switching at zero current maximum  in the 690 S switching at zero current maximum  in the 690 S switching at zero current maximum  in the 690 S switching at zero current maximum  in the 690 S switching at zero current maximum  in the 690 S sw		
operating apparent power at AC-6a  • up to 230 V for current peak value n=20 rated value • up to 400 V for current peak value n=20 rated value • up to 590 V for current peak value n=20 rated value • up to 590 V for current peak value n=20 rated value • up to 590 V for current peak value n=30 rated value • up to 230 V for current peak value n=30 rated value • up to 400 V for current peak value n=30 rated value • up to 590 V for current peak value n=30 rated value • up to 590 V for current peak value n=30 rated value • up to 590 V for current peak value n=30 rated value • up to 690 V for current peak value n=30 rated value • up to 690 V for current peak value n=30 rated value short-time withstand current in cold operating state up to 40 °C • limited to 1 s switching at zero current maximum • limited to 10 s switching at zero current maximum • limited to 10 s switching at zero current maximum • limited to 10 s switching at zero current maximum • limited to 60 s switching at zero current maximum	<ul> <li>at 400 V rated value</li> </ul>	6 kW
up to 230 V for current peak value n=20 rated value up to 400 V for current peak value n=20 rated value up to 500 V for current peak value n=20 rated value up to 690 V for current peak value n=20 rated value 25 kVA  operating apparent power at AC-6a up to 230 V for current peak value n=30 rated value up to 400 V for current peak value n=30 rated value up to 500 V for current peak value n=30 rated value up to 500 V for current peak value n=30 rated value up to 500 V for current peak value n=30 rated value up to 690 V for current peak value n=30 rated value up to 500 V for current peak value n=30 rated value up to 690 V for current pea	<ul> <li>at 690 V rated value</li> </ul>	10.3 kW
up to 400 V for current peak value n=20 rated value up to 500 V for current peak value n=20 rated value up to 690 V for current peak value n=30 rated value up to 230 V for current peak value n=30 rated value up to 400 V for current peak value n=30 rated value up to 400 V for current peak value n=30 rated value up to 500 V for current peak value n=30 rated value up to 690 V for c	operating apparent power at AC-6a	
up to 500 V for current peak value n=20 rated value     up to 690 V for current peak value n=20 rated value  operating apparent power at AC-6a     up to 230 V for current peak value n=30 rated value     up to 400 V for current peak value n=30 rated value     up to 500 V for current peak value n=30 rated value     up to 690 V for current peak value n=30 rated value     up to 690 V for current peak value n=30 rated value     up to 690 V for current peak value n=30 rated value     short-time withstand current in cold operating state up to 40 °C      ilmited to 1 s switching at zero current maximum     ilmited to 5 s switching at zero current maximum     ilmited to 10 s switching at zero current maximum     ilmited to 3 s switching at zero current maximum     ilmited to 60 s switching at zero	<ul> <li>up to 230 V for current peak value n=20 rated value</li> </ul>	12.2 kVA
• up to 690 V for current peak value n=20 rated value     operating apparent power at AC-6a     • up to 230 V for current peak value n=30 rated value     • up to 400 V for current peak value n=30 rated value     • up to 500 V for current peak value n=30 rated value     • up to 690 V for current peak value n=30 rated value     • up to 690 V for current peak value n=30 rated value     short-time withstand current in cold operating state up to 40 °C     • limited to 1 s switching at zero current maximum     • limited to 5 s switching at zero current maximum     • limited to 10 s switching at zero current maximum     • limited to 30 s switching at zero current maximum     • limited to 60 s sw	<ul> <li>up to 400 V for current peak value n=20 rated value</li> </ul>	21.3 kVA
• up to 690 V for current peak value n=20 rated value     operating apparent power at AC-6a     • up to 230 V for current peak value n=30 rated value     • up to 400 V for current peak value n=30 rated value     • up to 500 V for current peak value n=30 rated value     • up to 690 V for current peak value n=30 rated value     • up to 690 V for current peak value n=30 rated value     short-time withstand current in cold operating state up to 40 °C     • limited to 1 s switching at zero current maximum     • limited to 5 s switching at zero current maximum     • limited to 10 s switching at zero current maximum     • limited to 30 s switching at zero current maximum     • limited to 60 s sw	<ul> <li>up to 500 V for current peak value n=20 rated value</li> </ul>	26.6 kVA
operating apparent power at AC-6a  • up to 230 V for current peak value n=30 rated value  • up to 400 V for current peak value n=30 rated value  • up to 500 V for current peak value n=30 rated value  • up to 690 V for current peak value n=30 rated value  • up to 690 V for current peak value n=30 rated value  short-time withstand current in cold operating state up to  40 °C  • limited to 1 s switching at zero current maximum  • limited to 5 s switching at zero current maximum  • limited to 10 s switching at zero current maximum  • limited to 30 s switching at zero current maximum  • limited to 60 s switching at zero current maximum  • limited to 60 s switching at zero current maximum  • limited to 60 s switching at zero current maximum  • limited to 60 s switching at zero current maximum  • limited to 60 s switching at zero current maximum  1000 1/h  • at AC-1 maximum  • at AC-2 maximum  • at AC-2 maximum  • at AC-3 maximum  • at AC-3 maximum  • at AC-3 maximum  • at AC-4 maximum		25 kVA
up to 230 V for current peak value n=30 rated value     up to 400 V for current peak value n=30 rated value     up to 500 V for current peak value n=30 rated value     up to 690 V for current peak value n=30 rated value     up to 690 V for current peak value n=30 rated value     short-time withstand current in cold operating state up to 40 °C      ilimited to 1 s switching at zero current maximum     ilimited to 5 s switching at zero current maximum     ilimited to 10 s switching at zero current maximum     ilimited to 30 s switching at zero current maximum     ilimited to 60 s switching at zero current		
<ul> <li>up to 400 V for current peak value n=30 rated value</li> <li>up to 500 V for current peak value n=30 rated value</li> <li>up to 690 V for current peak value n=30 rated value</li> <li>short-time withstand current in cold operating state up to 40 °C</li> <li>limited to 1 s switching at zero current maximum</li> <li>limited to 5 s switching at zero current maximum</li> <li>limited to 10 s switching at zero current maximum</li> <li>limited to 30 s switching at zero current maximum</li> <li>limited to 60 s switching at zero current maximum</li> <li>limited to 60 s switching at zero current maximum</li> <li>limited to 60 s switching at zero current maximum</li> <li>limited to 60 s switching at zero current maximum</li> <li>1000 1/h</li> <li>at AC-1 maximum</li> <li>at AC-2 maximum</li> <li>at AC-3 maximum</li> <li>at AC-3 maximum</li> <li>at AC-4 maximum</li> <li>at AC-5 maximum</li> <li>at AC-4 maximum</li> <li>at AC-4 maximum</li> <li>at AC-4 maximum</li> </ul>		8.1 kVA
up to 500 V for current peak value n=30 rated value up to 690 V for current peak value n=30 rated value short-time withstand current in cold operating state up to 40 °C  ilimited to 1 s switching at zero current maximum ilimited to 5 s switching at zero current maximum ilimited to 10 s switching at zero current maximum ilimited to 30 s switching at zero current maximum ilimited to 60 s switching at zero curren		
• up to 690 V for current peak value n=30 rated value  short-time withstand current in cold operating state up to 40 °C  • limited to 1 s switching at zero current maximum  • limited to 5 s switching at zero current maximum  • limited to 10 s switching at zero current maximum  • limited to 30 s switching at zero current maximum  • limited to 60 s switching at zero current maximum  • limited to 60 s switching at zero current maximum  • limited to 60 s switching at zero current maximum  • limited to 60 s switching at zero current maximum  no-load switching frequency  • at AC  5 000 1/h  operating frequency  • at AC-1 maximum  1 000 1/h  • at AC-2 maximum  750 1/h  • at AC-3 maximum  • at AC-4 maximum  750 1/h  • at AC-4 maximum  250 1/h  Control circuit/ Control	·	
short-time withstand current in cold operating state up to 40 °C  • limited to 1 s switching at zero current maximum  • limited to 5 s switching at zero current maximum  • limited to 10 s switching at zero current maximum  • limited to 10 s switching at zero current maximum  • limited to 30 s switching at zero current maximum  • limited to 30 s switching at zero current maximum  • limited to 60 s switching at zero current maximum  • limited to 60 s switching at zero current maximum  • limited to 60 s switching at zero current maximum  100 A; Use minimum cross-section acc. to AC-1 rated value  102 A; Use minimum cross-section acc. to AC-1 rated value  103 A; Use minimum cross-section acc. to AC-1 rated value  104 A; Use minimum cross-section acc. to AC-1 rated value  105 A; Use minimum cross-section acc. to AC-1 rated value  106 A; Use minimum cross-section acc. to AC-1 rated value  107 A; Use minimum cross-section acc. to AC-1 rated value  108 A; Use minimum cross-section acc. to AC-1 rated value  109 A; Use minimum cross-section acc. to AC-1 rated value  100 A; Use minimum cross-section acc. to AC-1 rated value  100 A; Use minimum cross-section acc. to AC-1 rated value  109 A; Use minimum cross-section acc. to AC-1 rated value  100 A; Use minimum cross-section acc. to AC-1 rated value  109 A; Use minimum cross-section acc. to AC-1 rated value  100 A; Use minimum cross-section acc. to AC-1 rated value  100 A; Use minimum cross-section acc. to AC-1 rated value  100 A; Use minimum cross-section acc. to AC-1 rated value  100 A; Use minimum cross-section acc. to AC-1 rated value  100 A; Use minimum cross-section acc. to AC-1 rated value  100 A; Use minimum cross-section acc. to AC-1 rated value  100 A; Use minimum cross-section acc. to AC-1 rated value  100 A; Use minimum cross-section acc. to AC-1 rated value  100 A; Use minimum cross-section acc. to AC-1 rated value  100 A; Use minimum cross-section acc. to AC-1 rated value  100 A; Use minimum cross-section acc. to AC-1 rated value  100 A; Use minimum cross-secti		
1		
<ul> <li>limited to 5 s switching at zero current maximum</li> <li>limited to 10 s switching at zero current maximum</li> <li>limited to 30 s switching at zero current maximum</li> <li>limited to 30 s switching at zero current maximum</li> <li>limited to 60 s switching at zero current maximum</li> <li>limited to 60 s switching at zero current maximum</li> <li>limited to 60 s switching at zero current maximum</li> <li>162 A; Use minimum cross-section acc. to AC-1 rated value</li> <li>no-load switching frequency</li> <li>at AC</li> <li>operating frequency</li> <li>at AC-1 maximum</li> <li>at AC-2 maximum</li> <li>at AC-3 maximum</li> <li>at AC-3 e maximum</li> <li>at AC-4 maximum</li> <li>250 1/h</li> <li>Control circuit/ Control</li> </ul>		
<ul> <li>limited to 5 s switching at zero current maximum</li> <li>limited to 10 s switching at zero current maximum</li> <li>limited to 30 s switching at zero current maximum</li> <li>limited to 30 s switching at zero current maximum</li> <li>limited to 60 s switching at zero current maximum</li> <li>limited to 60 s switching at zero current maximum</li> <li>limited to 60 s switching at zero current maximum</li> <li>162 A; Use minimum cross-section acc. to AC-1 rated value</li> <li>no-load switching frequency</li> <li>at AC</li> <li>operating frequency</li> <li>at AC-1 maximum</li> <li>at AC-2 maximum</li> <li>at AC-3 maximum</li> <li>at AC-3 e maximum</li> <li>at AC-4 maximum</li> <li>250 1/h</li> <li>Control circuit/ Control</li> </ul>	<ul> <li>limited to 1 s switching at zero current maximum</li> </ul>	593 A; Use minimum cross-section acc. to AC-1 rated value
<ul> <li>limited to 10 s switching at zero current maximum</li> <li>limited to 30 s switching at zero current maximum</li> <li>limited to 60 s switching at zero current maximum</li> <li>limited to 60 s switching at zero current maximum</li> <li>no-load switching frequency</li> <li>at AC</li> <li>operating frequency</li> <li>at AC-1 maximum</li> <li>at AC-2 maximum</li> <li>at AC-3 maximum</li> <li>at AC-3 e maximum</li> <li>at AC-4 maximum</li> <li>at AC-4 maximum</li> <li>at AC-4 maximum</li> <li>at AC-4 maximum</li> <li>at AC-5 maximum</li> <li>at AC-5 maximum</li> <li>at AC-6 maximum</li> <li>at AC-7 maximum</li> <li>at AC-1 maximum</li> <li>at AC-1 maximum</li> <li>at AC-3 maximum</li> <li>at AC-4 maximum</li> <li>at AC-5 maximum</li> <li>at AC-6 maximum</li> <li>at AC-7 maximum</li> <li>at AC-1 maximum</li> <li>at AC-2 maximum</li> <li>at AC-3 maximum</li> <li>at AC-3 maximum</li> <li>at AC-4 maximum</li> <li>at AC-1 maximum</li> <li>at AC-3 maximum</li> <li>at AC-4 maximum</li> <li>at AC-4 maximum</li> <li>at AC-5 maximum</li> <li>at AC-6 maximum</li> <li>at AC-7 maximum</li> <li>at AC-8 maximum</li> <li>at AC-9 maximum</li> <li>at AC-9 maximum</li> <li>at AC-1 maximum<td>-</td><td>341 A; Use minimum cross-section acc. to AC-1 rated value</td></li></ul>	-	341 A; Use minimum cross-section acc. to AC-1 rated value
<ul> <li>limited to 30 s switching at zero current maximum</li> <li>limited to 60 s switching at zero current maximum</li> <li>no-load switching frequency</li> <li>at AC</li> <li>operating frequency</li> <li>at AC-1 maximum</li> <li>at AC-2 maximum</li> <li>at AC-3 maximum</li> <li>at AC-3 maximum</li> <li>at AC-3 e maximum</li> <li>at AC-4 maximum</li> <li>at AC-4 maximum</li> <li>at AC-4 maximum</li> <li>at AC-50 1/h</li> <li>at AC-60 maximum</li> <li>at AC-70 maximum</li> <li>at AC-8 maximum</li> <li>at AC-9 maximum</li> <li>at AC-9 maximum</li> <li>at AC-1 maximum</li> <li>at AC-1 maximum</li> <li>at AC-2 maximum</li> <li>at AC-3 maximum</li> <li>at AC-4 maximum</li> <li>at AC-50 1/h</li> <li>at AC-60 maximum</li> <li>at AC-70 maximum</li> <li>at AC-70 maximum</li> <li>at AC-8 maximum</li> <li>at AC-9 maxi</li></ul>	-	
<ul> <li>limited to 60 s switching at zero current maximum</li> <li>no-load switching frequency</li> <li>at AC</li> <li>operating frequency</li> <li>at AC-1 maximum</li> <li>at AC-2 maximum</li> <li>at AC-3 maximum</li> <li>at AC-3 maximum</li> <li>at AC-3 e maximum</li> <li>at AC-4 maximum</li> <li>at AC-4 maximum</li> <li>at AC-5 maximum</li> <li>at AC-6 maximum</li> <li>at AC-7 maximum</li> <li>at AC-8 maximum</li> <li>at AC-9 maximum</li> <li>at AC-9 maximum</li> <li>at AC-1 maximum</li> <li>at AC-1 maximum</li> <li>at AC-2 maximum</li> <li>at AC-3 maximum</li> <li>at AC-4 maximum</li> <li>at AC-5 maximum</li> <li>at AC-6 maximum</li> <li>at AC-7 maximum</li> <li>at AC-9 maximum<td>-</td><td></td></li></ul>	-	
no-load switching frequency  • at AC  operating frequency  • at AC-1 maximum  • at AC-2 maximum  • at AC-3 maximum  • at AC-3 maximum  • at AC-3 e maximum  • at AC-4 maximum  Control circuit/ Control	-	
<ul> <li>at AC</li> <li>operating frequency</li> <li>at AC-1 maximum</li> <li>at AC-2 maximum</li> <li>at AC-3 maximum</li> <li>at AC-3 maximum</li> <li>at AC-3e maximum</li> <li>at AC-4 maximum</li> <li>at AC-4 maximum</li> <li>control circuit/ Control</li> </ul>		
operating frequency         1 000 1/h           • at AC-1 maximum         750 1/h           • at AC-3 maximum         750 1/h           • at AC-3e maximum         750 1/h           • at AC-4 maximum         250 1/h           Control circuit/ Control		5 000 1/h
<ul> <li>at AC-1 maximum</li> <li>at AC-2 maximum</li> <li>at AC-3 maximum</li> <li>at AC-3 maximum</li> <li>at AC-3 e maximum</li> <li>at AC-4 maximum</li> <li>Control circuit/ Control</li> </ul>		
<ul> <li>at AC-2 maximum</li> <li>at AC-3 maximum</li> <li>at AC-3e maximum</li> <li>at AC-3e maximum</li> <li>at AC-4 maximum</li> <li>Control circuit/ Control</li> </ul>		1 000 1/h
<ul> <li>at AC-3 maximum</li> <li>at AC-3e maximum</li> <li>at AC-4 maximum</li> <li>Control circuit/ Control</li> </ul> Control circuit/ Control		
<ul> <li>at AC-3e maximum</li> <li>at AC-4 maximum</li> <li>Control circuit/ Control</li> </ul>		
• at AC-4 maximum  Control circuit/ Control		
Control circuit/ Control		
		200 1/11
type of voltage of the control supply voltage		00
	type of voltage of the control supply voltage	AC

control supply voltage at AC	
• at 50 Hz rated value	200 V
at 60 Hz rated value	220 V
operating range factor control supply voltage rated value of magnet coil at AC	
● at 50 Hz	0.8 1.1
• at 60 Hz	0.85 1.1
apparent pick-up power of magnet coil at AC	
• at 50 Hz	81 VA
• at 60 Hz	79 VA
inductive power factor with closing power of the coil	
• at 50 Hz	0.72
• at 60 Hz	0.74
apparent holding power of magnet coil at AC	
• at 50 Hz	10.5 VA
• at 60 Hz	8.5 VA
inductive power factor with the holding power of the coil	
• at 50 Hz	0.25
• at 60 Hz	0.28
closing delay	
• at AC	8 40 ms
opening delay	
• at AC	4 16 ms
arcing time	10 10 ms
control version of the switch operating mechanism	Standard A1 - A2
Auxiliary circuit	
number of NC contacts for auxiliary contacts instantaneous contact	1
number of NO contacts for auxiliary contacts instantaneous contact	1
operational current at AC-12 maximum	10 A
operational current at AC-15	
• at 230 V rated value	10 A
• at 400 V rated value	3 A
• at 500 V rated value	2 A
at 690 V rated value	1 A
operational current at DC-12	
at 24 V rated value	10 A
at 48 V rated value	6 A
• at 60 V rated value	6 A
• at 110 V rated value	3 A
• at 125 V rated value	2 A
• at 220 V rated value	1 A
at 600 V rated value	0.15 A
operational current at DC-13	
• at 24 V rated value	10 A
• at 48 V rated value	2 A
• at 60 V rated value	2 A
• at 110 V rated value	1 A
• at 125 V rated value	0.9 A
at 220 V rated value	0.3 A
at 600 V rated value	0.1 A
contact reliability of auxiliary contacts	1 faulty switching per 100 million (17 V, 1 mA)
UL/CSA ratings	
full-load current (FLA) for 3-phase AC motor	
• at 480 V rated value	34 A
at 600 V rated value	27 A
yielded mechanical performance [hp]	
<ul> <li>for single-phase AC motor</li> </ul>	
— at 110/120 V rated value	3 hp
— at 230 V rated value	5 hp

<ul> <li>for 3-phase AC motor</li> </ul>	
— at 200/208 V rated value	10 hp
<ul> <li>— at 220/230 V rated value</li> </ul>	10 hp
— at 460/480 V rated value	25 hp
— at 575/600 V rated value	25 hp
contact rating of auxiliary contacts according to UL	A600 / P600
Short-circuit protection	
design of the fuse link	
<ul> <li>for short-circuit protection of the main circuit</li> </ul>	
— with type of coordination 1 required	gG: 125A (690V,100kA), aM: 50A (690V,100kA), BS88: 125A (415V,80kA)
with type of assignment 2 required	gG: 50A (690V,100kA), aM: 25A (690V, 100kA), BS88: 50A (415V, 80kA)
<ul> <li>for short-circuit protection of the auxiliary switch required</li> </ul>	gG: 10 A (500 V, 1 kA)
Installation/ mounting/ dimensions	
mounting position	+/-180° rotation possible on vertical mounting surface; can be tilted forward and
	backward by +/- 22.5° on vertical mounting surface
fastening method	screw and snap-on mounting onto 35 mm DIN rail according to DIN EN 60715
side-by-side mounting	Yes
height	85 mm
width	45 mm
depth	97 mm
required spacing	
with side-by-side mounting	
— forwards	10 mm
— upwards	10 mm
— downwards	10 mm
— at the side	0 mm
<ul> <li>for grounded parts</li> </ul>	
— forwards	10 mm
— upwards	10 mm
— at the side	6 mm
— downwards	10 mm
for live parts	
— forwards	10 mm
— upwards	10 mm
— downwards	10 mm
— at the side	6 mm
Connections/ Terminals	
type of electrical connection	
for main current circuit	screw-type terminals
<ul> <li>for auxiliary and control circuit</li> </ul>	screw-type terminals
at contactor for auxiliary contacts	Screw-type terminals
• of magnet coil	Screw-type terminals
type of connectable conductor cross-sections for main contacts	
• solid	2x (1 2.5 mm²), 2x (2.5 10 mm²)
solid or stranded	2x (1 2.5 mm²), 2x (2.5 10 mm²)
• finely stranded with core end processing	2x (1 2.5 mm²), 2x (2.5 6 mm²), 1x 10 mm²
connectable conductor cross-section for main contacts	
• solid	1 10 mm²
• stranded	1 10 mm²
<ul> <li>finely stranded with core end processing</li> </ul>	1 10 mm²
connectable conductor cross-section for auxiliary contacts	
• solid or stranded	0.5 2.5 mm²
finely stranded with core end processing	0.5 2.5 mm²
type of connectable conductor cross-sections	
for auxiliary contacts	
— solid or stranded	2x (0.5 1.5 mm²), 2x (0.75 2.5 mm²)
finely stranded with core end processing	2x (0.5 1.5 mm²), 2x (0.75 2.5 mm²)
for AWG cables for auxiliary contacts	2x (20 16), 2x (18 14)
AWG number as coded connectable conductor cross section	
• for main contacts	16 8

20 14
Yes
450 000
40 %
73 %
100 FIT
20 a
IP20
finger-safe, for vertical contact from the front
Yes

Certificates/ approvals

## **General Product Approval**





Confirmation



<u>KC</u>



	EMC	Functional Safety/Safety of Ma- chinery	Declaration of Conformity	Test Certificates
--	-----	---	---------------------------	-------------------



Type Examination Certificate





Type Test Certificates/Test Report

Special Test Certificate

## Marine / Shipping













other Railway Environment

Confirmation



Confirmation

Vibration and Shock

Environmental Confirmations

## Further information

Siemens has decided to exit the Russian market (see here).

https://press.siemens.com/global/en/pressrelease/siemens-wind-down-russian-business

Siemens is working on the renewal of the current EAC certificates.

Please contact your local Siemens office on the status of validity of the EAC certification if you intend to import or offer to supply these products to an EAC relevant market (other than the sanctioned EAEU member states Russia or Belarus).

Information on the packaging

https://support.industry.siemens.com/cs/ww/en/view/109813875

Information- and Downloadcenter (Catalogs, Brochures,...)

https://www.siemens.com/ic10

Industry Mall (Online ordering system)

https://mall.industry.siemens.com/mall/en/en/Catalog/product?mlfb=3RT2028-1AN60

Cax online generator

http://support.automation.siemens.com/WW/CAXorder/default.aspx?lang=en&mlfb=3RT2028-1AN60

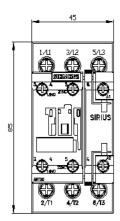
Service&Support (Manuals, Certificates, Characteristics, FAQs,...)

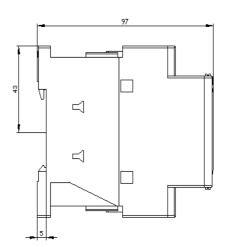
https://support.industry.siemens.com/cs/ww/en/ps/3RT2028-1AN60

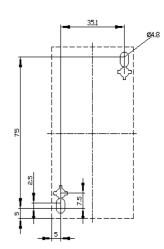
Image database (product images, 2D dimension drawings, 3D models, device circuit diagrams, EPLAN macros, ...)

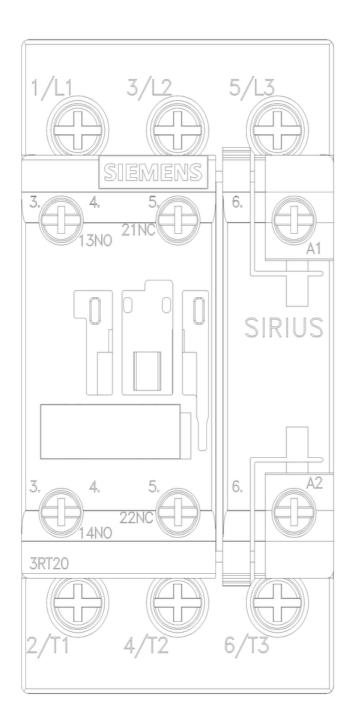
http://www.automation.siemens.com/bilddb/cax\_de.aspx?mlfb=3RT2028-1AN60&lang=en

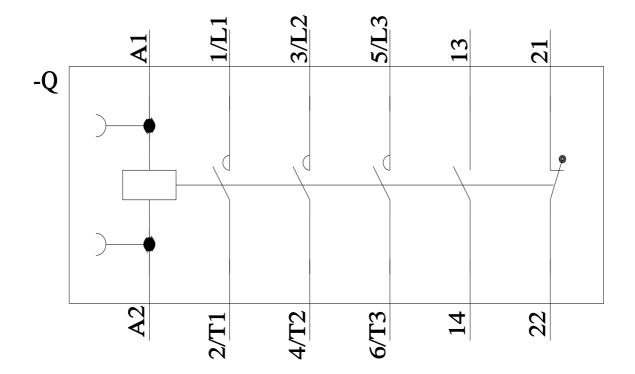
Characteristic: Tripping characteristics, I²t, Let-through current











last modified: 2/10/2023 🖸