## **SIEMENS**

Data sheet 3RT2036-1NP30



power contactor, AC-3e/AC-3, 51 A, 22 kW / 400 V, 3-pole, 175-280 V AC/DC, 50/60 Hz, with integrated varistor, auxiliary contacts: 1 NO + 1 NC, screw terminal, size: S2  $\,$ 

product brand name	SIRIUS
product designation	Power contactor
product type designation	3RT2
General technical data	
size of contactor	S2
product extension	
<ul> <li>function module for communication</li> </ul>	No
auxiliary switch	Yes
power loss [W] for rated value of the current	
<ul> <li>at AC in hot operating state</li> </ul>	12 W
<ul> <li>at AC in hot operating state per pole</li> </ul>	4 W
without load current share typical	2 W
insulation voltage	
<ul> <li>of main circuit with degree of pollution 3 rated value</li> </ul>	690 V
<ul> <li>of auxiliary circuit with degree of pollution 3 rated value</li> </ul>	690 V
surge voltage resistance	
<ul> <li>of main circuit rated value</li> </ul>	6 kV
of auxiliary circuit rated value	6 kV
maximum permissible voltage for protective separation between coil and main contacts according to EN 60947-1	400 V
shock resistance at rectangular impulse	
• at AC	7.7g / 5 ms, 4.5g / 10 ms
• at DC	7.7g / 5 ms, 4.5g / 10 ms
shock resistance with sine pulse	
• at AC	12g / 5 ms, 7g / 10 ms
• at DC	12g / 5 ms, 7g / 10 ms
mechanical service life (operating cycles)	
of contactor typical	10 000 000
<ul> <li>of the contactor with added electronically optimized auxiliary switch block typical</li> </ul>	5 000 000
of the contactor with added auxiliary switch block typical	10 000 000
reference code according to IEC 81346-2	Q
Substance Prohibitance (Date)	10/01/2014
Ambient conditions	
installation altitude at height above sea level maximum	2 000 m
ambient temperature	
<ul> <li>during operation</li> </ul>	-25 +60 °C
during storage	-55 +80 °C
relative humidity minimum	10 %
relative humidity at 55 °C according to IEC 60068-2-30 maximum	95 %

ain circuit	3
number of poles for main current circuit	3
number of NO contacts for main contacts	3
operating voltage	000.14
at AC-3 rated value maximum	690 V
at AC-3e rated value maximum	690 V
operational current	
<ul> <li>at AC-1 at 400 V at ambient temperature 40 °C rated value</li> </ul>	70 A
• at AC-1	
— up to 690 V at ambient temperature 40 °C rated	70 A
value	
<ul> <li>up to 690 V at ambient temperature 60 °C rated</li> </ul>	60 A
value	
• at AC-3	
— at 400 V rated value	51 A
— at 500 V rated value	51 A
— at 690 V rated value	24 A
• at AC-3e	
— at 400 V rated value	51 A
— at 500 V rated value	51 A
— at 690 V rated value	24 A
at AC-4 at 400 V rated value	41 A
at AC-5a up to 690 V rated value	61.6 A
at AC-5b up to 400 V rated value	41.5 A
• at AC-6a	
— up to 230 V for current peak value n=20 rated value	43.2 A
— up to 400 V for current peak value n=20 rated value	43.2 A
— up to 500 V for current peak value n=20 rated value	43.2 A
— up to 690 V for current peak value n=20 rated value	24 A
• at AC-6a	
— up to 230 V for current peak value n=30 rated value	28.8 A
— up to 400 V for current peak value n=30 rated value	28.8 A
— up to 500 V for current peak value n=30 rated value	28.8 A
— up to 690 V for current peak value n=30 rated value	24 A
minimum cross-section in main circuit at maximum AC-1 rated value	25 mm²
operational current for approx. 200000 operating cycles at AC-4	
at 400 V rated value	24 A
at 690 V rated value	20 A
operational current	2077
• at 1 current path at DC-1	
— at 24 V rated value	55 A
— at 60 V rated value	23 A
— at 110 V rated value	4.5 A
— at 220 V rated value	1 A
— at 440 V rated value	0.4 A
— at 600 V rated value	0.25 A
with 2 current paths in series at DC-1	
— at 24 V rated value	55 A
— at 60 V rated value	45 A
— at 110 V rated value	45 A
— at 220 V rated value	5 A
— at 440 V rated value	1A
— at 600 V rated value	0.8 A
with 3 current paths in series at DC-1	
— at 24 V rated value	55 A
— at 60 V rated value	55 A
— at 110 V rated value	55 A
— at 220 V rated value	45 A

■ at 1 current path at DC-3 at DC-5  ■ at 24 V rated value	
at 24 V rated value	
at 60 V rated value 1 A 1 A 1 A 1 A 1 A 1 A 1 A 1 A 1 A 1	
at 220 V rated value	
at 440 V rated value	
→ with 2 current paths in series at DC-3 at DC-5	
• with 2 current paths in series at DC-3 at DC-5  — at 24 V rated value 45 A — at 110 V rated value 25 A — at 220 V rated value 5 A — at 440 V rated value 0.27 A — at 4600 V rated value 0.16 A  • with 3 current paths in series at DC-3 at DC-5  — at 24 V rated value 55 A — at 220 V rated value 55 A — at 60 V rated value 55 A — at 220 V rated value 55 A — at 220 V rated value 0.8 A — at 440 V rated value 0.8 A — at 440 V rated value 0.8 A — at 460 V rated value 0.8 A — at 600 V rated value 22 kW  • at AC-3 — at 230 V rated value 22 kW • at AC-3e — at 690 V rated value 22 kW • at AC-3e — at 690 V rated value 22 kW • at AC-3e — at 690 V rated value 22 kW • at AC-3e — at 690 V rated value 22 kW • at AC-3e — at 690 V rated value 22 kW • at 690 V rated value 22 kW • at 690 V rated value 18 50 kW — at 690 V rated value 18 50 kW — at 690 V rated value 18 50 kW — at 690 V rated value 18 50 kW • at 690 V rated value 18 50 kW • at 690 V rated value 18 50 kW • at 690 V rated value 18 50 kW • at 690 V rated value 18 50 kW • at 690 V rated value 19 50 kW • at 690 V rated value 19 50 kW • at 690 V rated value 19 50 V for current peak value n=20 rated value 29.9 kVA • up to 500 V for current peak value n=20 rated value 29.9 kVA • up to 500 V for current peak value n=20 rated value 29.9 kVA • up to 500 V for current peak value n=20 rated value 37.4 kVA • up to 500 V for current peak value n=20 rated value 28.6 kVA	
- at 24 V rated value	
at 60 V rated value	
at 110 V rated value	
at 220 V rated value	
at 440 V rated value at 600 V rated value at 600 V rated value at 600 V rated value at 24 V rated value at 24 V rated value at 60 V rated value at 60 V rated value at 110 V rated value at 25 A at 110 V rated value at 25 A at 120 V rated value at 600 V rated value at 700 V rated value at 230 V rated value at 400 V rated value at 400 V rated value at 600 V	
<ul> <li>at 600 V rated value</li> <li>with 3 current paths in series at DC-3 at DC-5</li> <li>— at 24 V rated value</li> <li>55 A</li> <li>— at 60 V rated value</li> <li>55 A</li> <li>— at 110 V rated value</li> <li>55 A</li> <li>— at 1220 V rated value</li> <li>— 55 A</li> <li>— at 220 V rated value</li> <li>— 55 A</li> <li>— at 440 V rated value</li> <li>— 0.6 A</li> <li>— at 600 V rated value</li> <li>— 0.35 A</li> </ul> Operating power <ul> <li>• at AC-2 at 400 V rated value</li> <li>• at AC-3</li> <li>— at 230 V rated value</li> <li>— at 400 V rated value</li> <li>— at 500 V rated value</li> <li>— at 690 V rated value</li> <li>— at 690 V rated value</li> <li>— at 400 V rated value</li> <li>— at 400 V rated value</li> <li>— at 500 V rated value</li> <li>— at 500 V rated value</li> <li>— at 690 V rated value</li> <li>— 22 kW</li> <li>• at AC-3e</li> <li>— at 400 V rated value</li> <li>— at 500 V rated value</li> <li>— 22 kW</li> </ul> Operating power for approx. 200000 operating cycles at AC-4 <ul> <li>• at 400 V rated value</li> <li>• at 400 V rated value</li> <li>• at 690 V rated</li></ul>	
<ul> <li>at 600 V rated value</li> <li>with 3 current paths in series at DC-3 at DC-5</li> <li>— at 24 V rated value</li> <li>55 A</li> <li>— at 60 V rated value</li> <li>55 A</li> <li>— at 110 V rated value</li> <li>55 A</li> <li>— at 220 V rated value</li> <li>— 55 A</li> <li>— at 220 V rated value</li> <li>— 0.6 A</li> <li>— at 600 V rated value</li> <li>— 0.5 A</li> <li>— at 440 V rated value</li> <li>0.5 A</li> <li>— at 600 V rated value</li> <li>22 kW</li> <li>• at AC-2 at 400 V rated value</li> <li>• at AC-3</li> <li>— at 230 V rated value</li> <li>— at 500 V rated value</li> <li>— at 500 V rated value</li> <li>— at 690 V rated value</li> <li>— at 690 V rated value</li> <li>— at 400 V rated value</li> <li>— at 400 V rated value</li> <li>— at 500 V rated value</li> <li>— at 500 V rated value</li> <li>— at 500 V rated value</li> <li>— at 690 V</li></ul>	
• with 3 current paths in series at DC-3 at DC-5  — at 24 V rated value 55 A — at 60 V rated value 55 A — at 110 V rated value 55 A — at 220 V rated value 25 A — at 440 V rated value 0.6 A — at 460 V rated value 0.55 A  operating power • at AC-2 at 400 V rated value 22 kW • at AC-3 — at 230 V rated value 15 kW — at 400 V rated value 22 kW • at AC-3 — at 230 V rated value 22 kW • at 690 V rated value 22 kW • at 690 V rated value 22 kW • at 690 V rated value 22 kW • at 400 V rated value 22 kW • at 400 V rated value 22 kW • at 690 V rated value 22 kW • at 690 V rated value 30 kW — at 690 V ra	
- at 24 V rated value 55 A - at 60 V rated value 55 A - at 110 V rated value 55 A - at 110 V rated value 55 A - at 220 V rated value 25 A - at 220 V rated value 0.6 A - at 600 V rated value 0.35 A  operating power  • at AC-2 at 400 V rated value 22 kW • at AC-3 - at 230 V rated value 15 kW - at 400 V rated value 22 kW - at 500 V rated value 22 kW • at AC-3  - at 2400 V rated value 22 kW - at 500 V rated value 30 kW - at 690 V rated value 22 kW • at AC-3e - at 400 V rated value 22 kW • at AC-3e - at 400 V rated value 22 kW • at AC-3e - at 400 V rated value 30 kW - at 690 V rated value 30 kW - at 690 V rated value 12 kW  operating power for approx. 200000 operating cycles at AC-4 • at 400 V rated value 12.6 kW • at 690 V rated value 12.6 kW • at 690 V rated value 17.2 kVA • up to 230 V for current peak value n=20 rated value 29.9 kVA • up to 500 V for current peak value n=20 rated value 37.4 kVA • up to 690 V for current peak value n=20 rated value 37.4 kVA • up to 690 V for current peak value n=20 rated value 37.4 kVA • up to 690 V for current peak value n=20 rated value 28.6 kVA	
- at 60 V rated value 55 A - at 110 V rated value 55 A - at 220 V rated value 25 A - at 440 V rated value 0.6 A - at 600 V rated value 0.35 A  operating power  • at AC-2 at 400 V rated value 22 kW • at AC-3 - at 230 V rated value 15 kW - at 400 V rated value 22 kW - at 500 V rated value 22 kW - at 690 V rated value 22 kW - at 600 V rated value 30 kW - at 690 V rated value 22 kW • at AC-3e - at 400 V rated value 22 kW • at AC-3e - at 400 V rated value 22 kW • at AC-3e - at 400 V rated value 22 kW - at 500 V rated value 22 kW - at 690 V rated value 30 kW - at 690 V rated value 30 kW - at 690 V rated value 12.6 kW  operating power for approx. 200000 operating cycles at AC-4  • at 400 V rated value 12.6 kW • at 690 V rated value 12.6 kW • up to 230 V for current peak value n=20 rated value 29.9 kVA • up to 500 V for current peak value n=20 rated value 37.4 kVA • up to 690 V for current peak value n=20 rated value 37.4 kVA • up to 690 V for current peak value n=20 rated value 37.4 kVA • up to 690 V for current peak value n=20 rated value 28.6 kVA	
- at 110 V rated value 55 A - at 220 V rated value 25 A - at 440 V rated value 0.6 A - at 600 V rated value 0.35 A  operating power  • at AC-2 at 400 V rated value 22 kW • at AC-3 - at 230 V rated value 15 kW - at 400 V rated value 22 kW - at 500 V rated value 22 kW • at AC-3  - at 250 V rated value 22 kW - at 690 V rated value 22 kW • at AC-3  - at 400 V rated value 22 kW • at AC-3  - at 400 V rated value 22 kW • at AC-3e - at 400 V rated value 22 kW • at AC-3e - at 400 V rated value 22 kW • at 690 V rated value 30 kW - at 690 V rated value 12 kW  operating power for approx. 200000 operating cycles at AC-4  • at 400 V rated value 12.6 kW • at 690 V rated value 12.6 kW • at 690 V rated value 17.2 kVA • up to 300 V for current peak value n=20 rated value 29.9 kVA • up to 500 V for current peak value n=20 rated value 37.4 kVA • up to 690 V for current peak value n=20 rated value 37.4 kVA • up to 690 V for current peak value n=20 rated value 37.4 kVA • up to 690 V for current peak value n=20 rated value 37.4 kVA • up to 690 V for current peak value n=20 rated value 28.6 kVA	
- at 220 V rated value 25 A - at 440 V rated value 0.35 A  operating power  • at AC-2 at 400 V rated value 22 kW  • at AC-3  - at 230 V rated value 15 kW  - at 400 V rated value 22 kW  • at 500 V rated value 22 kW  • at AC-3e 30 kW  - at 690 V rated value 22 kW  • at AC-3e 22 kW  • at AC-3e 22 kW  • at 400 V rated value 22 kW  • at 500 V rated value 22 kW  • at 400 V rated value 22 kW  • at 690 V rated value 22 kW  - at 500 V rated value 22 kW  • at 500 V rated value 12 kW  - at 690 V rated value 12 kW  operating power for approx. 200000 operating cycles at AC-4  • at 400 V rated value 12.6 kW  • at 690 V rated value 12.6 kW  • at 690 V rated value 17.2 kVA  • up to 230 V for current peak value n=20 rated value 29.9 kVA  • up to 500 V for current peak value n=20 rated value 37.4 kVA  • up to 690 V for current peak value n=20 rated value 37.4 kVA  • up to 690 V for current peak value n=20 rated value 37.4 kVA  • up to 690 V for current peak value n=20 rated value 28.6 kVA	
at 440 V rated value at 600 V rated value 0.35 A  operating power  ■ at AC-2 at 400 V rated value 22 kW ■ at AC-3 at 230 V rated value at 400 V rated value 22 kW at 400 V rated value at 500 V rated value at 690 V rated value 22 kW ■ at AC-3e at 400 V rated value at 400 V rated value 22 kW ■ at AC-3e at 400 V rated value at 500 V rated value at 500 V rated value at 690 V r	
— at 600 V rated value       0.35 A         operating power       22 kW         • at AC-2 at 400 V rated value       22 kW         • at AC-3       15 kW         — at 400 V rated value       22 kW         — at 690 V rated value       22 kW         • at AC-3e       22 kW         — at 400 V rated value       22 kW         — at 500 V rated value       30 kW         — at 690 V rated value       22 kW         operating power for approx. 200000 operating cycles at AC-4       4         • at 400 V rated value       12.6 kW         • at 690 V rated value       18.2 kW         operating apparent power at AC-6a       17.2 kVA         • up to 230 V for current peak value n=20 rated value       29.9 kVA         • up to 500 V for current peak value n=20 rated value       37.4 kVA         • up to 690 V for current peak value n=20 rated value       28.6 kVA	
operating power	
• at AC-2 at 400 V rated value • at AC-3  — at 230 V rated value — at 400 V rated value — at 500 V rated value — at 690 V rated value — at 400 V rated value — at 400 V rated value — at 400 V rated value — at 500 V rated value — at 500 V rated value — at 500 V rated value — at 690 V rated value  operating power for approx. 200000 operating cycles at AC-4  • at 400 V rated value • at 690 V rated value  12.6 kW • at 690 V rated value  18.2 kW  operating apparent power at AC-6a • up to 230 V for current peak value n=20 rated value • up to 500 V for current peak value n=20 rated value • up to 500 V for current peak value n=20 rated value • up to 690 V for current peak value n=20 rated value • up to 690 V for current peak value n=20 rated value • up to 690 V for current peak value n=20 rated value • up to 690 V for current peak value n=20 rated value • up to 690 V for current peak value n=20 rated value • up to 690 V for current peak value n=20 rated value • up to 690 V for current peak value n=20 rated value • up to 690 V for current peak value n=20 rated value • up to 690 V for current peak value n=20 rated value • up to 690 V for current peak value n=20 rated value • up to 690 V for current peak value n=20 rated value • up to 690 V for current peak value n=20 rated value	
at AC-3  — at 230 V rated value — at 400 V rated value — at 500 V rated value — at 690 V rated value — at 690 V rated value — at 400 V rated value 22 kW  at AC-3e — at 400 V rated value — at 500 V rated value — at 500 V rated value — at 690 V rated value — at 690 V rated value — at 690 V rated value  operating power for approx. 200000 operating cycles at AC-4  at 400 V rated value 12.6 kW at 690 V rated value 12.6 kW operating apparent power at AC-6a  up to 230 V for current peak value n=20 rated value up to 400 V for current peak value n=20 rated value 29.9 kVA up to 500 V for current peak value n=20 rated value 37.4 kVA up to 690 V for current peak value n=20 rated value 28.6 kVA	
- at 230 V rated value	
- at 400 V rated value - at 500 V rated value 30 kW - at 690 V rated value 22 kW  • at AC-3e - at 400 V rated value 22 kW - at 500 V rated value 22 kW - at 500 V rated value 22 kW  operating power for approx. 200000 operating cycles at AC-4  • at 400 V rated value 12.6 kW • at 690 V rated value 18.2 kW  operating apparent power at AC-6a • up to 230 V for current peak value n=20 rated value • up to 400 V for current peak value n=20 rated value • up to 500 V for current peak value n=20 rated value • up to 690 V for current peak value n=20 rated value 37.4 kVA • up to 690 V for current peak value n=20 rated value 28.6 kVA	
- at 500 V rated value - at 690 V rated value 22 kW  • at AC-3e - at 400 V rated value 22 kW - at 500 V rated value 30 kW - at 690 V rated value 22 kW  operating power for approx. 200000 operating cycles at AC-4  • at 400 V rated value 12.6 kW • at 690 V rated value 18.2 kW  operating apparent power at AC-6a • up to 230 V for current peak value n=20 rated value • up to 500 V for current peak value n=20 rated value • up to 690 V for current peak value n=20 rated value • up to 690 V for current peak value n=20 rated value 28.6 kVA	
- at 690 V rated value  • at AC-3e  — at 400 V rated value — at 500 V rated value — at 690 V rated value — at 690 V rated value  22 kW  operating power for approx. 200000 operating cycles at AC-4  • at 400 V rated value  12.6 kW • at 690 V rated value 18.2 kW  operating apparent power at AC-6a • up to 230 V for current peak value n=20 rated value • up to 400 V for current peak value n=20 rated value • up to 500 V for current peak value n=20 rated value • up to 690 V for current peak value n=20 rated value 37.4 kVA • up to 690 V for current peak value n=20 rated value 28.6 kVA	
at AC-3e — at 400 V rated value — at 500 V rated value — at 690 V rated value 22 kW  operating power for approx. 200000 operating cycles at AC-4  at 400 V rated value 12.6 kW at 690 V rated value 18.2 kW  operating apparent power at AC-6a  up to 230 V for current peak value n=20 rated value 17.2 kVA  up to 400 V for current peak value n=20 rated value 29.9 kVA  up to 500 V for current peak value n=20 rated value 37.4 kVA  up to 690 V for current peak value n=20 rated value 28.6 kVA	
- at 400 V rated value - at 500 V rated value 30 kW - at 690 V rated value 22 kW  operating power for approx. 200000 operating cycles at AC-4  • at 400 V rated value • at 690 V rated value 12.6 kW • at 690 V rated value 18.2 kW  operating apparent power at AC-6a • up to 230 V for current peak value n=20 rated value • up to 400 V for current peak value n=20 rated value • up to 500 V for current peak value n=20 rated value 37.4 kVA • up to 690 V for current peak value n=20 rated value 28.6 kVA	
— at 500 V rated value — at 690 V rated value  operating power for approx. 200000 operating cycles at AC-4  • at 400 V rated value • at 690 V rated value  12.6 kW  operating apparent power at AC-6a  • up to 230 V for current peak value n=20 rated value  • up to 400 V for current peak value n=20 rated value  • up to 500 V for current peak value n=20 rated value  • up to 690 V for current peak value n=20 rated value  28.6 kVA	
- at 690 V rated value  operating power for approx. 200000 operating cycles at AC-  at 400 V rated value  at 690 V rated value  at 690 V rated value  12.6 kW  operating apparent power at AC-6a  up to 230 V for current peak value n=20 rated value  up to 400 V for current peak value n=20 rated value  up to 500 V for current peak value n=20 rated value  up to 690 V for current peak value n=20 rated value  28.6 kVA	
operating power for approx. 200000 operating cycles at AC-  • at 400 V rated value • at 690 V rated value 18.2 kW  operating apparent power at AC-6a • up to 230 V for current peak value n=20 rated value 17.2 kVA • up to 400 V for current peak value n=20 rated value 29.9 kVA • up to 500 V for current peak value n=20 rated value 37.4 kVA • up to 690 V for current peak value n=20 rated value 28.6 kVA	
at 400 V rated value at 690 V rated value  at 690 V rated value  18.2 kW  operating apparent power at AC-6a  up to 230 V for current peak value n=20 rated value  up to 400 V for current peak value n=20 rated value  up to 500 V for current peak value n=20 rated value  up to 690 V for current peak value n=20 rated value  28.6 kVA	
<ul> <li>at 400 V rated value</li> <li>at 690 V rated value</li> <li>18.2 kW</li> </ul> Operating apparent power at AC-6a <ul> <li>up to 230 V for current peak value n=20 rated value</li> <li>up to 400 V for current peak value n=20 rated value</li> <li>up to 500 V for current peak value n=20 rated value</li> <li>up to 690 V for current peak value n=20 rated value</li> <li>37.4 kVA</li> <li>up to 690 V for current peak value n=20 rated value</li> <li>28.6 kVA</li> </ul>	
<ul> <li>at 690 V rated value</li> <li>operating apparent power at AC-6a</li> <li>up to 230 V for current peak value n=20 rated value</li> <li>up to 400 V for current peak value n=20 rated value</li> <li>up to 500 V for current peak value n=20 rated value</li> <li>up to 690 V for current peak value n=20 rated value</li> <li>up to 690 V for current peak value n=20 rated value</li> <li>28.6 kVA</li> </ul>	
operating apparent power at AC-6a  • up to 230 V for current peak value n=20 rated value  • up to 400 V for current peak value n=20 rated value  • up to 500 V for current peak value n=20 rated value  • up to 690 V for current peak value n=20 rated value  28.6 kVA	
<ul> <li>up to 230 V for current peak value n=20 rated value</li> <li>up to 400 V for current peak value n=20 rated value</li> <li>up to 500 V for current peak value n=20 rated value</li> <li>up to 690 V for current peak value n=20 rated value</li> <li>28.6 kVA</li> </ul>	
<ul> <li>up to 400 V for current peak value n=20 rated value</li> <li>up to 500 V for current peak value n=20 rated value</li> <li>up to 690 V for current peak value n=20 rated value</li> <li>29.9 kVA</li> <li>37.4 kVA</li> <li>28.6 kVA</li> </ul>	
<ul> <li>up to 500 V for current peak value n=20 rated value</li> <li>up to 690 V for current peak value n=20 rated value</li> <li>28.6 kVA</li> </ul>	
up to 690 V for current peak value n=20 rated value     28.6 kVA	
operating apparent power at AC-6a	
44 4 1 V A	
• up to 230 V for current peak value n=30 rated value 11.4 kVA	
• up to 400 V for current peak value n=30 rated value 19.9 kVA	
• up to 500 V for current peak value n=30 rated value 24.9 kVA	
• up to 690 V for current peak value n=30 rated value 28.6 kVA	
short-time withstand current in cold operating state up to 40 °C	
• limited to 1 s switching at zero current maximum  937 A; Use minimum cross-section acc. to AC-1 rated value	
• limited to 5 s switching at zero current maximum 697 A; Use minimum cross-section acc. to AC-1 rated value	
• limited to 10 s switching at zero current maximum  468 A; Use minimum cross-section acc. to AC-1 rated value	
• limited to 30 s switching at zero current maximum  282 A; Use minimum cross-section acc. to AC-1 rated value	
• limited to 60 s switching at zero current maximum  229 A; Use minimum cross-section acc. to AC-1 rated value	
no-load switching frequency	
• at AC 1 500 1/h	
• at DC 1 500 1/h	
operating frequency	
• at AC-1 maximum 1 000 1/h	
• at AC-2 maximum 600 1/h	
• at AC-3 maximum 800 1/h	
• at AC-3e maximum 800 1/h	

• at AC-4 maximum	250 1/h
Control circuit/ Control	
type of voltage of the control supply voltage	AC/DC
control supply voltage at AC	
at 50 Hz rated value	175 280 V
• at 60 Hz rated value	175 280 V
control supply voltage at DC	
• rated value	175 280 V
operating range factor control supply voltage rated value of magnet coil at DC	
• initial value	0.8
full-scale value	1.1
operating range factor control supply voltage rated value of magnet coil at AC	
• at 50 Hz	0.8 1.1
• at 60 Hz	0.8 1.1
design of the surge suppressor	with varistor
inrush current peak	5 A
duration of inrush current peak	30 µs
locked-rotor current mean value	0.2 A
locked-rotor current peak	0.42 A
duration of locked-rotor current	230 ms
holding current mean value	6 mA
apparent pick-up power of magnet coil at AC  • at 50 Hz	40 VA
• at 60 Hz	
apparent holding power of magnet coil at AC	40 VA
• at 50 Hz	2 VA
• at 60 Hz	2 VA
closing power of magnet coil at DC	23 W
holding power of magnet coil at DC	1 W
closing delay	
• at AC	35 110 ms
• at DC	35 110 ms
opening delay	
• at AC	30 55 ms
• at DC	30 55 ms
arcing time	10 20 ms
control version of the switch operating mechanism	Standard A1 - A2
Auxiliary circuit	
number of NC contacts for auxiliary contacts instantaneous contact	1
number of NO contacts for auxiliary contacts instantaneous contact	1
operational current at AC-12 maximum	10 A
operational current at AC-15	40.4
at 230 V rated value	10 A
at 400 V rated value	3 A
at 500 V rated value	2 A
at 690 V rated value	1 A
operational current at DC-12  • at 24 V rated value	10 A
at 24 V rated value     at 48 V rated value	6 A
at 48 V rated value     at 60 V rated value	6 A
at 110 V rated value	3 A
at 110 V rated value     at 125 V rated value	2 A
at 220 V rated value     at 220 V rated value	1A
at 600 V rated value	0.15 A
operational current at DC-13	0.1071
• at 24 V rated value	10 A
at 48 V rated value	2 A
at 60 V rated value	2 A
- at oo v rated value	

at 110 V rated value	1 A
at 125 V rated value	0.9 A
<ul> <li>at 220 V rated value</li> </ul>	0.3 A
<ul> <li>at 600 V rated value</li> </ul>	0.1 A
contact reliability of auxiliary contacts	1 faulty switching per 100 million (17 V, 1 mA)
UL/CSA ratings	
full-load current (FLA) for 3-phase AC motor	
• at 480 V rated value	52 A
at 600 V rated value	52 A
yielded mechanical performance [hp]	
for single-phase AC motor	
— at 110/120 V rated value	3 hp
— at 230 V rated value	10 hp
for 3-phase AC motor	
— at 200/208 V rated value	15 hp
— at 220/230 V rated value	15 hp
— at 460/480 V rated value	
	40 hp
— at 575/600 V rated value	50 hp A600 / P600
contact rating of auxiliary contacts according to UL	A000 / F000
Short-circuit protection	
design of the fuse link	
for short-circuit protection of the main circuit	
— with type of coordination 1 required	gG: 160 A (690 V, 100 kA), aM: 80 A (690 V, 100 kA), BS88: 125 A (415 V, 80 kA)
<ul> <li>— with type of assignment 2 required</li> </ul>	gG: 80A (690V,100kA), aM: 50A (690V,100kA), BS88: 63A (415V,80kA)
for short-circuit protection of the auxiliary switch required	gG: 10 A (500 V, 1 kA)
Installation/ mounting/ dimensions	
mounting position	+/-180° rotation possible on vertical mounting surface; can be tilted forward and backward by +/- 22.5° on vertical mounting surface
fastening method	screw and snap-on mounting onto 35 mm DIN rail according to DIN EN 60715
side-by-side mounting	Yes
height	114 mm
width	55 mm
depth	130 mm
required spacing	
<ul> <li>with side-by-side mounting</li> </ul>	
— forwards	10 mm
— upwards	10 mm
— downwards	10 mm
— at the side	0 mm
for grounded parts	
— forwards	10 mm
— upwards	10 mm
— at the side	6 mm
— downwards	10 mm
• for live parts	
— forwards	10 mm
— upwards	10 mm
— downwards	10 mm
— at the side	6 mm
Connections/ Terminals	
type of electrical connection	
for main current circuit	screw-type terminals
for auxiliary and control circuit	screw-type terminals
at contactor for auxiliary contacts	Screw-type terminals Screw-type terminals
at contactor for auxiliary contacts     of magnet coil	Screw-type terminals Screw-type terminals
UI IIIAQIICI CUII	OGICW-LYPE LETTITIAIS
	, , , , , , , , , , , , , , , , , , ,
type of connectable conductor cross-sections for main contacts	
type of connectable conductor cross-sections for main contacts  • solid or stranded	2x (1 35 mm²), 1x (1 50 mm²)
type of connectable conductor cross-sections for main contacts  • solid or stranded  • finely stranded with core end processing	
type of connectable conductor cross-sections for main contacts  • solid or stranded	2x (1 35 mm²), 1x (1 50 mm²)

connectable conductor cross-section for auxiliary contacts	
solid or stranded	0.5 2.5 mm <sup>2</sup>
finely stranded with core end processing	0.5 2.5 mm²
type of connectable conductor cross-sections	
<ul> <li>for auxiliary contacts</li> </ul>	
— solid or stranded	2x (0.5 1.5 mm²), 2x (0.75 2.5 mm²)
<ul> <li>finely stranded with core end processing</li> </ul>	2x (0.5 1.5 mm²), 2x (0.75 2.5 mm²)
<ul> <li>for AWG cables for auxiliary contacts</li> </ul>	2x (20 16), 2x (18 14)
AWG number as coded connectable conductor cross section	
• for main contacts	18 1
<ul> <li>for auxiliary contacts</li> </ul>	20 14
Safety related data	
product function	
<ul> <li>mirror contact according to IEC 60947-4-1</li> </ul>	Yes
<ul> <li>positively driven operation according to IEC 60947-5-1</li> </ul>	No
B10 value with high demand rate according to SN 31920	1 000 000
proportion of dangerous failures	
<ul> <li>with low demand rate according to SN 31920</li> </ul>	40 %
<ul> <li>with high demand rate according to SN 31920</li> </ul>	73 %
failure rate [FIT] with low demand rate according to SN 31920	100 FIT
T1 value for proof test interval or service life according to IEC 61508	20 a
protection class IP on the front according to IEC 60529	IP20
touch protection on the front according to IEC 60529	finger-safe, for vertical contact from the front
suitability for use	
<ul> <li>safety-related switching OFF</li> </ul>	Yes

## Certificates/ approvals General Product Approval



Confirmation





Miscellaneous

<u>KC</u>

General Product Approval

EMC

Functional Safety/Safety of Machinery

**Declaration of Conformity** 

**Test Certificates** 





Type Examination Certificate





Special Test Certificate

**Test Certificates** 

Marine / Shipping

Type Test Certificates/Test Report











Marine / Shipping

other

Railway

**Dangerous Good** 





Confirmation

Confirmation

Vibration and Shock

<u>Transport Information</u>

**Environment** 

**Environmental Con-**

## Further information

Siemens has decided to exit the Russian market (see here).

https://press.siemens.com/global/en/pressrelease/siemens-wind-down-russian-business

Siemens is working on the renewal of the current EAC certificates.

Please contact your local Siemens office on the status of validity of the EAC certification if you intend to import or offer to supply these products to an EAC relevant market (other than the sanctioned EAEU member states Russia or Belarus).

Information on the packaging

https://support.industry.siemens.com/cs/ww/en/view/109813875

Information- and Downloadcenter (Catalogs, Brochures,...)

https://www.siemens.com/ic10

Industry Mall (Online ordering system)

https://mall.industry.siemens.com/mall/en/en/Catalog/product?mlfb=3RT2036-1NP30

Cax online generator

http://support.automation.siemens.com/WW/CAXorder/default.aspx?lang=en&mlfb=3RT2036-1NP30

Service&Support (Manuals, Certificates, Characteristics, FAQs,...)

https://support.industry.siemens.com/cs/ww/en/ps/3RT2036-1NP30

Image database (product images, 2D dimension drawings, 3D models, device circuit diagrams, EPLAN macros, ...)

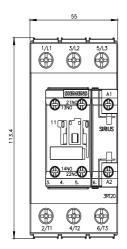
http://www.automation.siemens.com/bilddb/cax\_de.aspx?mlfb=3RT2036-1NP30&lang=en

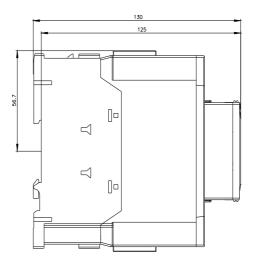
Characteristic: Tripping characteristics, I²t, Let-through current

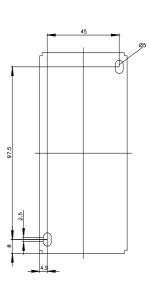
https://support.industry.siemens.com/cs/ww/en/ps/3RT2036-1NP30/char

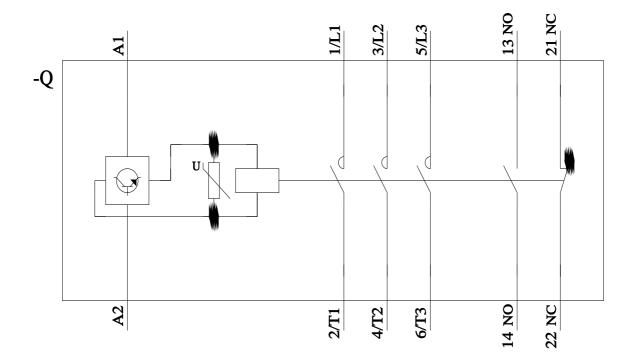
Further characteristics (e.g. electrical endurance, switching frequency)

http://www.automation.siemens.com/bilddb/index.aspx?view=Search&mlfb=3RT2036-1NP30&objecttype=14&gridview=view1









last modified: 2/10/2023 🖸