SIEMENS

Data sheet 3RV2042-4HB10



Circuit breaker size S3 for motor protection, Class 20 A-release 36...50 A N-release 650 A screw terminal Increased switching capacity 100 kA

SIRIUS product brand name product designation Circuit breaker design of the product For motor protection product type designation 3RV2 General technical data S3 size of the circuit-breaker size of contactor can be combined company-specific S3 product extension auxiliary switch Yes power loss [W] for rated value of the current • at AC in hot operating state 27 W 9 W • at AC in hot operating state per pole insulation voltage with degree of pollution 3 at AC rated 1 000 V 8 kV surge voltage resistance rated value 25g / 11 ms Sinus shock resistance according to IEC 60068-2-27 mechanical service life (operating cycles) 25 000 • of the main contacts typical · of auxiliary contacts typical 25 000 electrical endurance (operating cycles) typical 25 000 reference code according to IEC 81346-2 O **Substance Prohibitance (Date)** 03/01/2017 **Ambient conditions** installation altitude at height above sea level maximum 2 000 m ambient temperature -20 ... +60 °C • during operation -50 ... +80 °C • during storage · during transport -50 ... +80 °C relative humidity during operation 10 ... 95 % Main circuit number of poles for main current circuit adjustable current response value current of the 36 ... 50 A current-dependent overload release operating voltage rated value 20 ... 690 V 690 V • at AC-3 rated value maximum 690 V • at AC-3e rated value maximum operating frequency rated value 50 ... 60 Hz operational current rated value 50 A operational current • at AC-3 at 400 V rated value 50 A at AC-3e at 400 V rated value 50 A operating power

1400	
• at AC-3	
— at 230 V rated value	11 kW
— at 400 V rated value	22 kW
— at 500 V rated value	30 kW
— at 690 V rated value	45 kW
• at AC-3e	
— at 230 V rated value	11 kW
— at 400 V rated value	22 kW
— at 500 V rated value	30 kW
— at 690 V rated value	45 kW
operating frequency	
• at AC-3 maximum	15 1/h
at AC-3e maximum	15 1/h
Protective and monitoring functions	
product function	
 ground fault detection 	No
 phase failure detection 	Yes
trip class	CLASS 20
design of the overload release	thermal
maximum short-circuit current breaking capacity (Icu)	
 at AC at 240 V rated value 	100 kA
 at AC at 400 V rated value 	100 kA
 at AC at 500 V rated value 	15 kA
 at AC at 690 V rated value 	10 kA
operating short-circuit current breaking capacity (lcs) at AC	
at 240 V rated value	100 kA
at 400 V rated value	50 kA
at 500 V rated value	7.5 kA
at 690 V rated value	5 kA
response value current of instantaneous short-circuit trip unit	650 A
UL/CSA ratings	
UL/CSA ratings full-load current (FLA) for 3-phase AC motor	
UL/CSA ratings full-load current (FLA) for 3-phase AC motor ● at 480 V rated value	50 A
full-load current (FLA) for 3-phase AC motor	50 A 50 A
full-load current (FLA) for 3-phase AC motor • at 480 V rated value • at 600 V rated value	
full-load current (FLA) for 3-phase AC motor • at 480 V rated value • at 600 V rated value yielded mechanical performance [hp]	
full-load current (FLA) for 3-phase AC motor • at 480 V rated value • at 600 V rated value yielded mechanical performance [hp] • for single-phase AC motor	50 A
full-load current (FLA) for 3-phase AC motor • at 480 V rated value • at 600 V rated value yielded mechanical performance [hp]	50 A 5 hp
full-load current (FLA) for 3-phase AC motor • at 480 V rated value • at 600 V rated value yielded mechanical performance [hp] • for single-phase AC motor — at 110/120 V rated value — at 230 V rated value	50 A
full-load current (FLA) for 3-phase AC motor • at 480 V rated value • at 600 V rated value yielded mechanical performance [hp] • for single-phase AC motor — at 110/120 V rated value	50 A 5 hp
full-load current (FLA) for 3-phase AC motor • at 480 V rated value • at 600 V rated value yielded mechanical performance [hp] • for single-phase AC motor — at 110/120 V rated value — at 230 V rated value • for 3-phase AC motor	50 A 5 hp 10 hp 15 hp
full-load current (FLA) for 3-phase AC motor • at 480 V rated value • at 600 V rated value yielded mechanical performance [hp] • for single-phase AC motor — at 110/120 V rated value — at 230 V rated value • for 3-phase AC motor — at 200/208 V rated value	50 A 5 hp 10 hp
full-load current (FLA) for 3-phase AC motor • at 480 V rated value • at 600 V rated value yielded mechanical performance [hp] • for single-phase AC motor — at 110/120 V rated value — at 230 V rated value • for 3-phase AC motor — at 200/208 V rated value — at 220/230 V rated value	50 A 5 hp 10 hp 15 hp 20 hp
full-load current (FLA) for 3-phase AC motor • at 480 V rated value • at 600 V rated value yielded mechanical performance [hp] • for single-phase AC motor — at 110/120 V rated value — at 230 V rated value • for 3-phase AC motor — at 200/208 V rated value — at 220/230 V rated value — at 460/480 V rated value	50 A 5 hp 10 hp 15 hp 20 hp 40 hp
full-load current (FLA) for 3-phase AC motor • at 480 V rated value • at 600 V rated value yielded mechanical performance [hp] • for single-phase AC motor — at 110/120 V rated value — at 230 V rated value • for 3-phase AC motor — at 200/208 V rated value — at 220/230 V rated value — at 460/480 V rated value — at 575/600 V rated value Short-circuit protection	50 A 5 hp 10 hp 15 hp 20 hp 40 hp
full-load current (FLA) for 3-phase AC motor • at 480 V rated value • at 600 V rated value yielded mechanical performance [hp] • for single-phase AC motor — at 110/120 V rated value — at 230 V rated value • for 3-phase AC motor — at 200/208 V rated value — at 220/230 V rated value — at 460/480 V rated value — at 575/600 V rated value	50 A 5 hp 10 hp 15 hp 20 hp 40 hp 50 hp
full-load current (FLA) for 3-phase AC motor • at 480 V rated value • at 600 V rated value yielded mechanical performance [hp] • for single-phase AC motor — at 110/120 V rated value — at 230 V rated value • for 3-phase AC motor — at 200/208 V rated value — at 220/230 V rated value — at 460/480 V rated value — at 575/600 V rated value Short-circuit protection product function short circuit protection design of the short-circuit trip	50 A 5 hp 10 hp 15 hp 20 hp 40 hp 50 hp
full-load current (FLA) for 3-phase AC motor • at 480 V rated value • at 600 V rated value yielded mechanical performance [hp] • for single-phase AC motor — at 110/120 V rated value — at 230 V rated value • for 3-phase AC motor — at 200/208 V rated value — at 220/230 V rated value — at 460/480 V rated value — at 575/600 V rated value Short-circuit protection product function short circuit protection design of the short-circuit trip Installation/ mounting/ dimensions	5 hp 10 hp 15 hp 20 hp 40 hp 50 hp Yes magnetic
full-load current (FLA) for 3-phase AC motor • at 480 V rated value • at 600 V rated value yielded mechanical performance [hp] • for single-phase AC motor — at 110/120 V rated value — at 230 V rated value • for 3-phase AC motor — at 200/208 V rated value — at 220/230 V rated value — at 460/480 V rated value — at 575/600 V rated value Short-circuit protection product function short circuit protection design of the short-circuit trip	50 A 5 hp 10 hp 15 hp 20 hp 40 hp 50 hp
full-load current (FLA) for 3-phase AC motor • at 480 V rated value • at 600 V rated value yielded mechanical performance [hp] • for single-phase AC motor — at 110/120 V rated value — at 230 V rated value • for 3-phase AC motor — at 200/208 V rated value — at 220/230 V rated value — at 460/480 V rated value — at 575/600 V rated value Short-circuit protection product function short circuit protection design of the short-circuit trip Installation/ mounting/ dimensions mounting position fastening method	5 hp 10 hp 15 hp 20 hp 40 hp 50 hp Yes magnetic any screw and snap-on mounting onto 35 mm DIN rail according to DIN EN
full-load current (FLA) for 3-phase AC motor • at 480 V rated value • at 600 V rated value yielded mechanical performance [hp] • for single-phase AC motor — at 110/120 V rated value — at 230 V rated value • for 3-phase AC motor — at 200/208 V rated value — at 220/230 V rated value — at 460/480 V rated value — at 575/600 V rated value Short-circuit protection product function short circuit protection design of the short-circuit trip Installation/ mounting/ dimensions mounting position	50 A 5 hp 10 hp 15 hp 20 hp 40 hp 50 hp Yes magnetic any screw and snap-on mounting onto 35 mm DIN rail according to DIN EN 60715
full-load current (FLA) for 3-phase AC motor • at 480 V rated value • at 600 V rated value yielded mechanical performance [hp] • for single-phase AC motor — at 110/120 V rated value — at 230 V rated value • for 3-phase AC motor — at 200/208 V rated value — at 220/230 V rated value — at 460/480 V rated value — at 575/600 V rated value Short-circuit protection product function short circuit protection design of the short-circuit trip Installation/ mounting/ dimensions mounting position fastening method height width	50 A 5 hp 10 hp 15 hp 20 hp 40 hp 50 hp Yes magnetic any screw and snap-on mounting onto 35 mm DIN rail according to DIN EN 60715 165 mm
full-load current (FLA) for 3-phase AC motor • at 480 V rated value • at 600 V rated value yielded mechanical performance [hp] • for single-phase AC motor — at 110/120 V rated value — at 230 V rated value • for 3-phase AC motor — at 200/208 V rated value — at 220/230 V rated value — at 460/480 V rated value — at 575/600 V rated value Short-circuit protection product function short circuit protection design of the short-circuit trip Installation/ mounting/ dimensions mounting position fastening method height width depth	50 A 5 hp 10 hp 15 hp 20 hp 40 hp 50 hp Yes magnetic any screw and snap-on mounting onto 35 mm DIN rail according to DIN EN 60715 165 mm 70 mm
full-load current (FLA) for 3-phase AC motor • at 480 V rated value • at 600 V rated value yielded mechanical performance [hp] • for single-phase AC motor — at 110/120 V rated value — at 230 V rated value • for 3-phase AC motor — at 200/208 V rated value — at 220/230 V rated value — at 460/480 V rated value — at 575/600 V rated value Short-circuit protection product function short circuit protection design of the short-circuit trip Installation/ mounting/ dimensions mounting position fastening method height width depth required spacing	50 A 5 hp 10 hp 15 hp 20 hp 40 hp 50 hp Yes magnetic any screw and snap-on mounting onto 35 mm DIN rail according to DIN EN 60715 165 mm 70 mm
full-load current (FLA) for 3-phase AC motor • at 480 V rated value • at 600 V rated value yielded mechanical performance [hp] • for single-phase AC motor — at 110/120 V rated value — at 230 V rated value • for 3-phase AC motor — at 200/208 V rated value — at 220/230 V rated value — at 460/480 V rated value — at 575/600 V rated value Short-circuit protection product function short circuit protection design of the short-circuit trip Installation/ mounting/ dimensions mounting position fastening method height width depth required spacing • with side-by-side mounting at the side	50 A 5 hp 10 hp 15 hp 20 hp 40 hp 50 hp Yes magnetic any screw and snap-on mounting onto 35 mm DIN rail according to DIN EN 60715 165 mm 70 mm 176 mm
full-load current (FLA) for 3-phase AC motor • at 480 V rated value • at 600 V rated value yielded mechanical performance [hp] • for single-phase AC motor — at 110/120 V rated value — at 230 V rated value • for 3-phase AC motor — at 200/208 V rated value — at 220/230 V rated value — at 460/480 V rated value — at 575/600 V rated value Short-circuit protection product function short circuit protection design of the short-circuit trip Installation/ mounting/ dimensions mounting position fastening method height width depth required spacing	50 A 5 hp 10 hp 15 hp 20 hp 40 hp 50 hp Yes magnetic any screw and snap-on mounting onto 35 mm DIN rail according to DIN EN 60715 165 mm 70 mm 176 mm
full-load current (FLA) for 3-phase AC motor • at 480 V rated value • at 600 V rated value yielded mechanical performance [hp] • for single-phase AC motor — at 110/120 V rated value — at 230 V rated value • for 3-phase AC motor — at 200/208 V rated value — at 220/230 V rated value — at 460/480 V rated value — at 575/600 V rated value Short-circuit protection product function short circuit protection design of the short-circuit trip Installation/ mounting/ dimensions mounting position fastening method height width depth required spacing • with side-by-side mounting at the side • for grounded parts at 400 V — downwards	50 A 5 hp 10 hp 15 hp 20 hp 40 hp 50 hp Yes magnetic any screw and snap-on mounting onto 35 mm DIN rail according to DIN EN 60715 165 mm 70 mm 176 mm 0 mm 70 mm
full-load current (FLA) for 3-phase AC motor • at 480 V rated value • at 600 V rated value yielded mechanical performance [hp] • for single-phase AC motor — at 110/120 V rated value — at 230 V rated value • for 3-phase AC motor — at 200/208 V rated value — at 220/230 V rated value — at 460/480 V rated value — at 575/600 V rated value Short-circuit protection product function short circuit protection design of the short-circuit trip Installation/ mounting/ dimensions mounting position fastening method height width depth required spacing • with side-by-side mounting at the side • for grounded parts at 400 V — downwards — upwards	50 A 5 hp 10 hp 15 hp 20 hp 40 hp 50 hp Yes magnetic any screw and snap-on mounting onto 35 mm DIN rail according to DIN EN 60715 165 mm 70 mm 176 mm 0 mm 70 mm 70 mm 70 mm
full-load current (FLA) for 3-phase AC motor • at 480 V rated value • at 600 V rated value yielded mechanical performance [hp] • for single-phase AC motor — at 110/120 V rated value — at 230 V rated value • for 3-phase AC motor — at 200/208 V rated value — at 220/230 V rated value — at 460/480 V rated value — at 575/600 V rated value Short-circuit protection product function short circuit protection design of the short-circuit trip Installation/ mounting/ dimensions mounting position fastening method height width depth required spacing • with side-by-side mounting at the side • for grounded parts at 400 V — downwards — upwards — upwards — at the side	50 A 5 hp 10 hp 15 hp 20 hp 40 hp 50 hp Yes magnetic any screw and snap-on mounting onto 35 mm DIN rail according to DIN EN 60715 165 mm 70 mm 176 mm 0 mm 70 mm
full-load current (FLA) for 3-phase AC motor • at 480 V rated value • at 600 V rated value yielded mechanical performance [hp] • for single-phase AC motor — at 110/120 V rated value — at 230 V rated value • for 3-phase AC motor — at 200/208 V rated value — at 220/230 V rated value — at 460/480 V rated value — at 575/600 V rated value Short-circuit protection product function short circuit protection design of the short-circuit trip Installation/ mounting/ dimensions mounting position fastening method height width depth required spacing • with side-by-side mounting at the side • for grounded parts at 400 V — downwards — upwards	50 A 5 hp 10 hp 15 hp 20 hp 40 hp 50 hp Yes magnetic any screw and snap-on mounting onto 35 mm DIN rail according to DIN EN 60715 165 mm 70 mm 176 mm 0 mm 70 mm 70 mm 70 mm

Declaration of Conformity Test Certificates	Marine / Shipping
Confirmation	ERI CE
General Product Approval	Declaration of Conformity
Certificates/ approvals	
touch protection on the front according to IEC 60529 display version for switching status	finger-safe, for vertical contact from the front Handle
protection class IP on the front according to IEC 60529	IP20
T1 value for proof test interval or service life according to IEC 61508	10 a
with high demand rate according to SN 31920 The place for proof test interval or convice life according to	50 %
 with low demand rate according to SN 31920 	50 %
 with high demand rate according to SN 31920 proportion of dangerous failures 	5 000
B10 value	
Safety related data	
for main contacts with screw-type terminals	4.5 6 N·m
tightening torque	
outer diameter of the usable ring cable lug maximum	19 mm
for main contacts for ring cable lug	4.5 6 N·m
tightening torque	2/ (10 33 11111), 1/ (10 30 11111)
 finely stranded with core end processing finely stranded without core end processing 	2x (2.5 35 mm²), 1x (2.5 50 mm²) 2x (10 35 mm²), 1x (10 50 mm²)
solid or stranded finely stranded with core and processing.	2x (2,5 50 mm²), 1x (10 70 mm²) 2x (2.5 35 mm²), 1x (2.5 50 mm²)
— solid	2x (2.5 16 mm²)
• for main contacts	0. (0.540
type of connectable conductor cross-sections	
circuit	
arrangement of electrical connectors for main current	Top and bottom
for main current circuit	screw-type terminals
type of electrical connection	
— at the side Connections/ Terminals	OO HIIH
— upwards — at the side	150 mm 30 mm
— downwards	150 mm
• for live parts at 690 V	450
— at the side	30 mm
— upwards	150 mm
— downwards	150 mm
• for grounded parts at 690 V	
— at the side	10 mm
— upwards	110 mm
Tor live parts at 500 v — downwards	110 mm
at the sidefor live parts at 500 V	TO THIRD
— upwards — at the side	110 mm 10 mm
— downwards — upwards	110 mm 110 mm
• for grounded parts at 500 V	440
— at the side	10 mm
— upwards	70 mm



Special Test Certificate

Type Test Certificates/Test Report







Marine / Shipping

other









Confirmation



Railway

Vibration and Shock

Further information

Information on the packaging

https://support.industry.siemens.com/cs/ww/en/view/109813875

Information- and Downloadcenter (Catalogs, Brochures,...)

https://www.siemens.com/ic10

Industry Mall (Online ordering system)

https://mall.industry.siemens.com/mall/en/en/Catalog/product?mlfb=3RV2042-4HB10

Cax online generator

 $\underline{\text{http://support.automation.siemens.com/WW/CAXorder/default.aspx?lang=en\&mlfb=3RV2042-4HB10}$

Service&Support (Manuals, Certificates, Characteristics, FAQs,...)

https://support.industry.siemens.com/cs/ww/en/ps/3RV2042-4HB10

Image database (product images, 2D dimension drawings, 3D models, device circuit diagrams, EPLAN macros, ...)

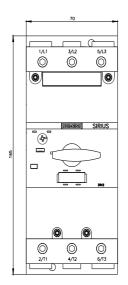
http://www.automation.siemens.com/bilddb/cax_de.aspx?mlfb=3RV2042-4HB10&lang=en

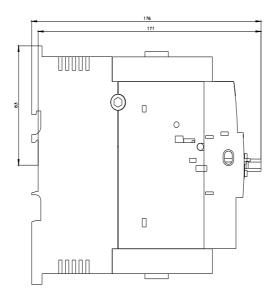
Characteristic: Tripping characteristics, I2t, Let-through current


https://support.industry.siemens.com/cs/ww/en/ps/3RV2042-4HB10/char

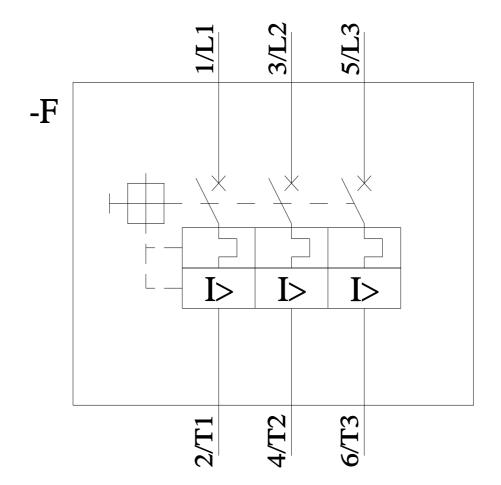
Further characteristics (e.g. electrical endurance, switching frequency)

http://www.automation.siemens.com/bilddb/index.aspx?view=Search&mlfb=3RV2042-4HB10&objecttype=14&gridview=view1









last modified:

11/21/2022 🗗