## **SIEMENS**

Data sheet 3RW3028-2BB14



SIRIUS soft starter S0 38 A, 18.5 kW/400 V, 40  $^{\circ}\text{C}$  200-480 V AC, 110-230 V AC/DC spring-type terminals

General technical data		
product brand name		SIRIUS
product feature		
<ul> <li>integrated bypass contact system</li> </ul>		Yes
<ul><li>thyristors</li></ul>		Yes
product function		
<ul> <li>intrinsic device protection</li> </ul>		No
<ul> <li>motor overload protection</li> </ul>		No
<ul> <li>evaluation of thermistor motor protection</li> </ul>		No
<ul> <li>external reset</li> </ul>		No
<ul> <li>adjustable current limitation</li> </ul>		No
<ul> <li>inside-delta circuit</li> </ul>		No
product component motor brake output		No
insulation voltage rated value	V	600
degree of pollution		3, acc. to IEC 60947-4-2
reference code according to EN 61346-2		Q
reference code according to DIN 40719 extended according to IEC 204-2 according to IEC 750		G
Power Electronics		
product designation		Soft starter
operational current		
at 40 °C rated value	Α	38
at 50 °C rated value	Α	34
at 60 °C rated value	А	31
yielded mechanical performance for 3-phase motors		
• at 230 V		
<ul> <li>— at standard circuit at 40 °C rated value</li> </ul>	kW	11
• at 400 V		
<ul> <li>— at standard circuit at 40 °C rated value</li> </ul>	kW	18.5
yielded mechanical performance [hp] for 3-phase AC motor at 200/208 V at standard circuit at 50 °C rated value	hp	10
operating frequency rated value	Hz	50 60
relative negative tolerance of the operating frequency	%	-10
relative positive tolerance of the operating frequency	%	10
operating voltage at standard circuit rated value	V	200 480
relative negative tolerance of the operating voltage at standard circuit	%	-15
relative positive tolerance of the operating voltage at standard circuit	%	10
minimum load [%]	%	10
continuous operating current [% of le] at 40 °C	%	115
power loss [W] at operational current at 40 °C during	W	19

operation typical		
Control circuit/ Control		
type of voltage of the control supply voltage		AC/DC
control supply voltage frequency 1 rated value	Hz	50
control supply voltage frequency 2 rated value	Hz	60
relative negative tolerance of the control supply	%	-10
voltage frequency		
relative positive tolerance of the control supply	%	10
voltage frequency	.,	440 000
control supply voltage 1 at AC at 50 Hz	V	110 230
control supply voltage 1 at AC at 60 Hz	V	110 230
relative negative tolerance of the control supply voltage at AC at 50 Hz	%	-15
relative positive tolerance of the control supply voltage at AC at 50 Hz	%	10
relative negative tolerance of the control supply voltage at AC at 60 Hz	%	-15
relative positive tolerance of the control supply voltage at AC at 60 Hz	%	10
control supply voltage 1 at DC	V	110 230
relative negative tolerance of the control supply	%	-15
voltage at DC		
relative positive tolerance of the control supply voltage at DC	%	10
display version for fault signal		red
Mechanical data		
size of engine control device		S0
width	mm	45
height	mm	150
depth	mm	150
fastening method		screw and snap-on mounting
mounting position		With vertical mounting surface +/-10° rotatable, with vertical mounting surface +/- 10° tiltable to the front and back
required spacing with side-by-side mounting		
• upwards	mm	60
at the side	mm	15
<ul><li>downwards</li></ul>	mm	40
wire length maximum	m	300
number of poles for main current circuit		3
Connections/ Terminals		
type of electrical connection		
for main current circuit		spring-loaded terminals
for auxiliary and control circuit		spring-loaded terminals
number of NC contacts for auxiliary contacts		0
number of NO contacts for auxiliary contacts		1
number of CO contacts for auxiliary contacts		0
type of connectable conductor cross-sections for main contacts for box terminal using the front clamping point		
• solid		2x (1 2.5 mm²), 2x (2.5 6 mm²)
finely stranded with core end processing		2x (1 2.5 mm²), 2x (2.5 6 mm²)
type of connectable conductor cross-sections at AWG cables for main contacts for box terminal		2. ( 2.0 , 2. (2.0 0 iiiii )
using the front clamping point		1x 8, 2x (16 10)
type of connectable conductor cross-sections for main contacts		
• solid		1 10 mm²
<ul> <li>finely stranded with core end processing</li> </ul>		1 6 mm²
type of connectable conductor cross-sections for auxiliary contacts		
• solid		2x (0.25 2.5 mm²)
<ul> <li>finely stranded with core end processing</li> </ul>		2x (0.25 1.5 mm²)
type of connectable conductor cross-sections at AWG cables		
<ul> <li>for main contacts</li> </ul>		16 8

• for auxiliary contacts		2x (24 14)
Ambient conditions		
installation altitude at height above sea level	m	5 000
environmental category		
<ul> <li>during transport according to IEC 60721</li> </ul>		2K2, 2C1, 2S1, 2M2 (max. fall height 0.3 m)
<ul> <li>during storage according to IEC 60721</li> </ul>		1K6 (only occasional condensation), 1C2 (no salt mist), 1S2 (sand must not get inside the devices), 1M4
<ul> <li>during operation according to IEC 60721</li> </ul>		3K6 (no formation of ice, no condensation), 3C3 (no salt mist), 3S2 (sand must not get into the devices), 3M6
ambient temperature		
<ul> <li>during operation</li> </ul>	°C	-25 +60
during storage	°C	-40 +80
derating temperature	°C	40
protection class IP on the front according to IEC 60529		IP20
touch protection on the front according to IEC 60529		finger-safe, for vertical contact from the front
Certificates/ approvals		

ertificates/ approvals

**General Product Approval** 



Confirmation









**Declaration of** Conformity

**Test Certificates** 

other

Type Test Certificates/Test Report

Confirmation

**Miscellaneous** 

hp	10
hp	25
	B300 / R300
	, i

## Further information

Simulation Tool for Soft Starters (STS)

https://support.industry.siemens.com/cs/ww/en/view/101494917

Information on the packaging

https://support.industry.siemens.com/cs/ww/en/view/109813875

Information- and Downloadcenter (Catalogs, Brochures,...)

https://www.siemens.com/ic10

Industry Mall (Online ordering system)

https://mall.industry.siemens.com/mall/en/en/Catalog/product?mlfb=3RW3028-2BB14

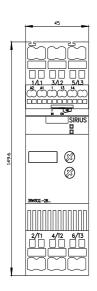
Cax online generator

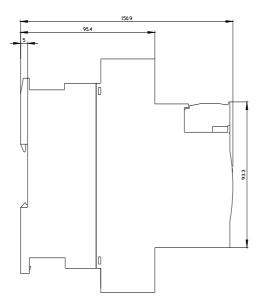
http://support.automation.siemens.com/WW/CAXorder/default.aspx?lang=en&mlfb=3RW3028-2BB14


Service&Support (Manuals, Certificates, Characteristics, FAQs,...)

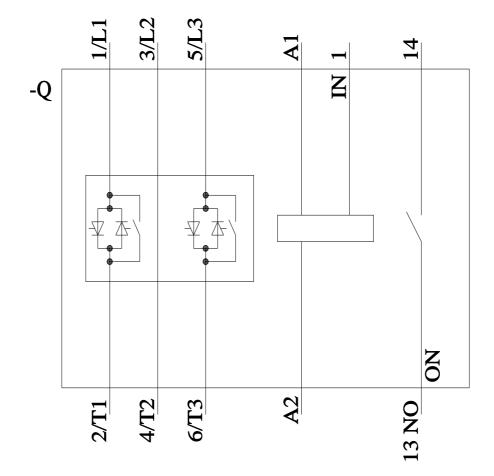
https://support.industry.siemens.com/cs/ww/en/ps/3RW3028-2BB14

Image database (product images, 2D dimension drawings, 3D models, device circuit diagrams, EPLAN macros, ...) http://www.automation.siemens.com/bilddb/cax\_de.aspx?mlfb=3RW3028-2BB14&lang=en









last modified: 1/16/2022 🖸