SIEMENS

Data sheet 3RW5236-2TC04



SIRIUS soft starter 200-480 V 171 A, 24 V AC/DC spring-type terminals Thermistor input

product brand name product category product designation product type designation manufacturer's article number

- of standard HMI module usable
- of high feature HMI module usable
- of communication module PROFINET standard usable
- of communication module PROFIBUS usable
- of communication module Modbus TCP usable
- of communication module Modbus RTU usable
- of communication module Ethernet/IP
- of circuit breaker usable at 400 V
- of circuit breaker usable at 500 V
- of circuit breaker usable at 400 V at inside-delta circuit
- of circuit breaker usable at 500 V at inside-delta circuit
- of the gG fuse usable up to 690 V
- of the gG fuse usable at inside-delta circuit up to 500 V
- of full range R fuse link for semiconductor protection usable up to 690 V
- of back-up R fuse link for semiconductor protection usable up to 690 V

SIRIUS

Hybrid switching devices

Soft starter

3RW52

3RW5980-0HS00

3RW5980-0HF00

3RW5980-0CS00

3RW5980-0CP00

3RW5980-0CT00

3RW5980-0CR00

3RW5980-0CE00

3VA2325-7MN32-0AA0; Type of coordination 1, Iq = 30 kA, CLASS 10

3VA2325-7MN32-0AA0; Type of coordination 1, Iq = 10 kA, CLASS 10

3VA2440-7MN32-0AA0; Type of coordination 1, Iq = 30 kA, CLASS 10

3VA2440-7MN32-0AA0; Type of coordination 1, Iq = 10 kA, CLASS 10

3NA3365-6; Type of coordination 1, Iq = 65 kA

3NA3365-6; Type of coordination 1, Iq = 65 kA

3NE1230-0; Type of coordination 2, Iq = 65 kA

3NE3335; Type of coordination 2, Iq = 65 kA

General technical data

starting voltage [%] stopping voltage [%] start-up ramp time of soft starter current limiting value [%] adjustable certificate of suitability

- CE marking
- UL approval
- CSA approval

product component

- HMI-High Feature
- is supported HMI-Standard
- is supported HMI-High Feature

product feature integrated bypass contact system number of controlled phases

trip class

buffering time in the event of power failure

30 ... 100 %

50 %; non-adjustable

0 ... 20 s

130 ... 700 %

Yes

Yes

Yes

No

Yes

Yes

Yes

3

CLASS 10A (default) / 10E / 20E; acc. to IEC 60947-4-2

 for main current circuit 	100 ms
 for control circuit 	100 ms
insulation voltage rated value	600 V
degree of pollution	3, acc. to IEC 60947-4-2
impulse voltage rated value	6 kV
blocking voltage of the thyristor maximum	1 400 V
service factor	1
surge voltage resistance rated value	6 kV
maximum permissible voltage for safe isolation	
 between main and auxiliary circuit 	600 V
shock resistance	15 g / 11 ms, from 12 g / 11 ms with potential contact lifting
vibration resistance	15 mm to 6 Hz; 2g to 500 Hz
utilization category according to IEC 60947-4-2	AC 53a
reference code according to IEC 81346-2	Q
Substance Prohibitance (Date)	02/15/2018
product function	
ramp-up (soft starting)	Yes
ramp-down (soft stop)	Yes
Soft Torque	Yes
 adjustable current limitation 	Yes
pump ramp down	Yes
 intrinsic device protection 	Yes
motor overload protection	Yes; Full motor protection (thermistor motor protection and electronic motor overload protection)
 evaluation of thermistor motor protection 	Yes; Type A PTC or Klixon / Thermoclick
inside-delta circuit	Yes
auto-RESET	Yes
manual RESET	Yes
remote reset	Yes; By turning off the control supply voltage
 communication function 	Yes
 operating measured value display 	Yes; Only in conjunction with special accessories
error logbook	Yes; Only in conjunction with special accessories
 via software parameterizable 	No
• via software configurable	Yes
via software configurablePROFlenergy	Yes Yes; in connection with the PROFINET Standard communication module
via software configurablePROFlenergyfirmware update	Yes Yes; in connection with the PROFINET Standard communication
 via software configurable PROFlenergy firmware update removable terminal for control circuit 	Yes Yes; in connection with the PROFINET Standard communication module Yes Yes
 via software configurable PROFlenergy firmware update removable terminal for control circuit torque control 	Yes Yes; in connection with the PROFINET Standard communication module Yes Yes No
 via software configurable PROFlenergy firmware update removable terminal for control circuit torque control analog output 	Yes Yes; in connection with the PROFINET Standard communication module Yes Yes
 via software configurable PROFlenergy firmware update removable terminal for control circuit torque control 	Yes Yes; in connection with the PROFINET Standard communication module Yes Yes No
 via software configurable PROFlenergy firmware update removable terminal for control circuit torque control analog output Power Electronics operational current 	Yes Yes; in connection with the PROFINET Standard communication module Yes Yes No No
 via software configurable PROFlenergy firmware update removable terminal for control circuit torque control analog output Power Electronics operational current at 40 °C rated value 	Yes Yes; in connection with the PROFINET Standard communication module Yes Yes No No
 via software configurable PROFlenergy firmware update removable terminal for control circuit torque control analog output Power Electronics operational current at 40 °C rated value at 50 °C rated value 	Yes Yes; in connection with the PROFINET Standard communication module Yes Yes No No No
 via software configurable PROFlenergy firmware update removable terminal for control circuit torque control analog output Power Electronics operational current at 40 °C rated value at 50 °C rated value at 60 °C rated value 	Yes Yes; in connection with the PROFINET Standard communication module Yes Yes No No
 via software configurable PROFlenergy firmware update removable terminal for control circuit torque control analog output Power Electronics operational current at 40 °C rated value at 50 °C rated value at 60 °C rated value operational current at inside-delta circuit 	Yes; in connection with the PROFINET Standard communication module Yes Yes No No 171 A 153 A 141 A
 via software configurable PROFlenergy firmware update removable terminal for control circuit torque control analog output Power Electronics operational current at 40 °C rated value at 50 °C rated value at 60 °C rated value operational current at inside-delta circuit at 40 °C rated value 	Yes; in connection with the PROFINET Standard communication module Yes Yes No No 171 A 153 A 141 A
 via software configurable PROFlenergy firmware update removable terminal for control circuit torque control analog output Power Electronics operational current at 40 °C rated value at 50 °C rated value at 60 °C rated value operational current at inside-delta circuit at 40 °C rated value operational current at inside-delta circuit at 40 °C rated value at 50 °C rated value 	Yes Yes; in connection with the PROFINET Standard communication module Yes Yes No No 171 A 153 A 141 A 296 A 265 A
via software configurable PROFlenergy firmware update removable terminal for control circuit torque control analog output Power Electronics operational current at 40 °C rated value at 50 °C rated value at 60 °C rated value operational current at inside-delta circuit at 40 °C rated value at 60 °C rated value	Yes; in connection with the PROFINET Standard communication module Yes Yes No No 171 A 153 A 141 A
via software configurable PROFlenergy firmware update removable terminal for control circuit torque control analog output Power Electronics operational current at 40 °C rated value at 50 °C rated value at 60 °C rated value operational current at inside-delta circuit at 40 °C rated value at 50 °C rated value operational current at inside-delta circuit at 40 °C rated value at 50 °C rated value operating voltage	Yes; in connection with the PROFINET Standard communication module Yes Yes No No 171 A 153 A 141 A 296 A 265 A 244 A
via software configurable PROFlenergy firmware update removable terminal for control circuit torque control analog output Power Electronics operational current at 40 °C rated value at 50 °C rated value operational current at inside-delta circuit at 40 °C rated value operational current at inside-delta circuit at 40 °C rated value at 50 °C rated value at 50 °C rated value at 50 °C rated value at 60 °C rated value	Yes; in connection with the PROFINET Standard communication module Yes Yes No No 171 A 153 A 141 A 296 A 265 A 244 A
via software configurable PROFlenergy firmware update removable terminal for control circuit torque control analog output Power Electronics operational current at 40 °C rated value at 50 °C rated value at 60 °C rated value operational current at inside-delta circuit at 40 °C rated value operational current at inside-delta circuit at 40 °C rated value at 50 °C rated value at 50 °C rated value at 60 °C rated value at inside-delta circuit rated value at inside-delta circuit rated value	Yes; in connection with the PROFINET Standard communication module Yes Yes No No No 171 A 153 A 141 A 296 A 265 A 244 A 200 480 V 200 480 V
via software configurable PROFlenergy firmware update removable terminal for control circuit torque control analog output Power Electronics operational current at 40 °C rated value at 50 °C rated value operational current at inside-delta circuit at 40 °C rated value operational current at inside-delta circuit at 40 °C rated value at 50 °C rated value at 50 °C rated value at 60 °C rated value at 60 °C rated value at 60 °C rated value operating voltage rated value at inside-delta circuit rated value relative negative tolerance of the operating voltage	Yes; in connection with the PROFINET Standard communication module Yes Yes No No No 171 A 153 A 141 A 296 A 265 A 244 A 200 480 V 200 480 V -15 %
via software configurable PROFlenergy firmware update removable terminal for control circuit torque control analog output Power Electronics operational current at 40 °C rated value at 50 °C rated value at 60 °C rated value operational current at inside-delta circuit at 40 °C rated value operational current at inside-delta circuit at 40 °C rated value at 50 °C rated value at 60 °C rated value at 60 °C rated value at 60 °C rated value operating voltage rated value operating voltage relative negative tolerance of the operating voltage	Yes; in connection with the PROFINET Standard communication module Yes Yes No No 171 A 153 A 141 A 296 A 265 A 244 A 200 480 V 200 480 V -15 % 10 %
via software configurable PROFlenergy firmware update removable terminal for control circuit torque control analog output Power Electronics operational current at 40 °C rated value at 50 °C rated value at 60 °C rated value operational current at inside-delta circuit at 40 °C rated value operational current at inside-delta circuit at 40 °C rated value at 50 °C rated value at 50 °C rated value at 60 °C rated value at 60 °C rated value operating voltage rated value operating voltage relative negative tolerance of the operating voltage at inside-delta circuit	Yes Yes; in connection with the PROFINET Standard communication module Yes Yes No No No 171 A 153 A 141 A 296 A 265 A 244 A 200 480 V 200 480 V -15 % 10 % -15 %
via software configurable PROFlenergy firmware update removable terminal for control circuit torque control analog output Power Electronics operational current at 40 °C rated value at 50 °C rated value at 60 °C rated value operational current at inside-delta circuit at 40 °C rated value at 50 °C rated value at 60 °C rated value at inside-delta circuit rated value relative negative tolerance of the operating voltage relative positive tolerance of the operating voltage relative negative tolerance of the operating voltage at inside-delta circuit relative positive tolerance of the operating voltage at inside-delta circuit	Yes; in connection with the PROFINET Standard communication module Yes Yes No No 171 A 153 A 141 A 296 A 265 A 244 A 200 480 V 200 480 V -15 % 10 %
via software configurable PROFlenergy firmware update removable terminal for control circuit torque control analog output Power Electronics operational current at 40 °C rated value at 50 °C rated value at 60 °C rated value operational current at inside-delta circuit at 40 °C rated value at 50 °C rated value operational current at inside-delta circuit at 40 °C rated value at 50 °C rated value at 60 °C rated value at inside-delta circuit rated value relative negative tolerance of the operating voltage relative negative tolerance of the operating voltage relative negative tolerance of the operating voltage at inside-delta circuit relative positive tolerance of the operating voltage at inside-delta circuit operating power for 3-phase motors	Yes; in connection with the PROFINET Standard communication module Yes Yes No No No 171 A 153 A 141 A 296 A 265 A 244 A 200 480 V 200 480 V -15 % 10 % -15 %
via software configurable PROFlenergy firmware update removable terminal for control circuit torque control analog output Power Electronics operational current at 40 °C rated value at 50 °C rated value at 60 °C rated value operational current at inside-delta circuit at 40 °C rated value operational current at inside-delta circuit at 40 °C rated value operating voltage at 60 °C rated value at 60 °C rated value at inside-delta circuit rated value relative negative tolerance of the operating voltage relative positive tolerance of the operating voltage relative negative tolerance of the operating voltage relative positive tolerance of the operating voltage at inside-delta circuit relative positive tolerance of the operating voltage at inside-delta circuit operating power for 3-phase motors at 230 V at 40 °C rated value	Yes; in connection with the PROFINET Standard communication module Yes Yes No No No 171 A 153 A 141 A 296 A 265 A 244 A 200 480 V 200 480 V -15 % 10 % -15 % 10 %
via software configurable PROFlenergy firmware update removable terminal for control circuit torque control analog output Power Electronics operational current at 40 °C rated value at 50 °C rated value at 60 °C rated value at 60 °C rated value operational current at inside-delta circuit at 40 °C rated value at 50 °C rated value at 60 °C rated value at 60 °C rated value at 60 °C rated value at inside-delta circuit rated value relative negative tolerance of the operating voltage relative negative tolerance of the operating voltage relative negative tolerance of the operating voltage relative positive tolerance of the operating voltage at inside-delta circuit relative positive tolerance of the operating voltage at inside-delta circuit operating power for 3-phase motors at 230 V at 40 °C rated value at 230 V at inside-delta circuit at 40 °C rated value	Yes; in connection with the PROFINET Standard communication module Yes Yes No No No 171 A 153 A 141 A 296 A 265 A 244 A 200 480 V 200 480 V -15 % 10 % -15 % 10 % 45 kW 90 kW
via software configurable PROFlenergy firmware update removable terminal for control circuit torque control analog output Power Electronics operational current at 40 °C rated value at 50 °C rated value at 60 °C rated value at 60 °C rated value operational current at inside-delta circuit at 40 °C rated value at 50 °C rated value at 60 °C rated value at 60 °C rated value at 60 °C rated value at inside-delta circuit rated value rated value at inside-delta circuit rated value relative negative tolerance of the operating voltage relative positive tolerance of the operating voltage relative negative tolerance of the operating voltage relative positive tolerance of the operating voltage at inside-delta circuit relative positive tolerance of the operating voltage at inside-delta circuit operating power for 3-phase motors at 230 V at 40 °C rated value at 230 V at inside-delta circuit at 40 °C rated value at 400 V at 40 °C rated value	Yes; in connection with the PROFINET Standard communication module Yes Yes No No No 171 A 153 A 141 A 296 A 265 A 244 A 200 480 V 200 480 V -15 % 10 % -15 % 10 % 45 kW 90 kW 90 kW
via software configurable PROFlenergy firmware update removable terminal for control circuit torque control analog output Power Electronics operational current at 40 °C rated value at 50 °C rated value at 60 °C rated value at 60 °C rated value operational current at inside-delta circuit at 40 °C rated value at 50 °C rated value at 60 °C rated value at 60 °C rated value at 60 °C rated value at inside-delta circuit rated value relative negative tolerance of the operating voltage at inside-delta circuit relative positive tolerance of the operating voltage at inside-delta circuit operating power for 3-phase motors at 230 V at 40 °C rated value at 230 V at inside-delta circuit at 40 °C rated value at 230 V at inside-delta circuit at 40 °C rated value	Yes; in connection with the PROFINET Standard communication module Yes Yes No No No 171 A 153 A 141 A 296 A 265 A 244 A 200 480 V 200 480 V -15 % 10 % -15 % 10 % 45 kW 90 kW

Operating frequency 2 rated value	60 Hz
relative negative tolerance of the operating frequency	-10 %
relative positive tolerance of the operating frequency	10 %
adjustable motor current	
 at rotary coding switch on switch position 1 	81 A
 at rotary coding switch on switch position 2 	87 A
 at rotary coding switch on switch position 3 	93 A
 at rotary coding switch on switch position 4 	99 A
 at rotary coding switch on switch position 5 	105 A
 at rotary coding switch on switch position 6 	111 A
 at rotary coding switch on switch position 7 	117 A
 at rotary coding switch on switch position 8 	123 A
 at rotary coding switch on switch position 9 	129 A
 at rotary coding switch on switch position 10 	135 A
 at rotary coding switch on switch position 11 	141 A
at rotary coding switch on switch position 12	147 A
at rotary coding switch on switch position 13	153 A
at rotary coding switch on switch position 14	159 A
 at rotary coding switch on switch position 15 	165 A
at rotary coding switch on switch position 16	171 A
• minimum	81 A
adjustable motor current for inside-delta circuit at rotary coding switch on	140 A
switch position 1for inside-delta circuit at rotary coding switch on	151 A
switch position 2 • for inside-delta circuit at rotary coding switch on	161 A
switch position 3 • for inside-delta circuit at rotary coding switch on	171 A
switch position 4 for inside-delta circuit at rotary coding switch on	182 A
switch position 5	192 A
 for inside-delta circuit at rotary coding switch on switch position 6 for inside-delta circuit at rotary coding switch on 	203 A
switch position 7 • for inside-delta circuit at rotary coding switch on	213 A
switch position 8 • for inside-delta circuit at rotary coding switch on	223 A
switch position 9 • for inside-delta circuit at rotary coding switch on	234 A
switch position 10 for inside-delta circuit at rotary coding switch on	244 A
switch position 11	255 A
for inside-delta circuit at rotary coding switch on switch position 12	
for inside-delta circuit at rotary coding switch on switch position 13 for inside delta circuit at retary coding switch on	265 A
for inside-delta circuit at rotary coding switch on switch position 14 for inside delta circuit at rotary coding switch on	275 A
for inside-delta circuit at rotary coding switch on switch position 15 for inside-delta circuit at rotary coding switch on	286 A 296 A
for inside-delta circuit at rotary coding switch on switch position 16 at inside delta circuit minimum	
at inside-delta circuit minimum minimum load [%]	140 A 15 %; Relative to smallest settable le
minimum load [%]	10 /u, inciative to sinalicst settable le
power loss [W] for rated value of the current at AC • at 40 °C after startup	63 W
• at 50 °C after startup	58 W
• at 60 °C after startup	54 W
power loss [W] at AC at current limitation 350 %	
• at 40 °C during startup	2 405 W
at 50 °C during startup	2 037 W
at 60 °C during startup	1 826 W
Control circuit/ Control	
type of voltage of the control supply voltage	AC/DC
control supply voltage at AC	

 at 50 Hz rated value 	24 V
 at 60 Hz rated value 	24 V
relative negative tolerance of the control supply voltage at AC at 50 Hz	-20 %
relative positive tolerance of the control supply voltage at AC at 50 Hz	20 %
relative negative tolerance of the control supply voltage at AC at 60 Hz	-20 %
relative positive tolerance of the control supply voltage at AC at 60 Hz	20 %
control supply voltage frequency	50 60 Hz
relative negative tolerance of the control supply voltage frequency	-10 %
relative positive tolerance of the control supply voltage frequency	10 %
control supply voltage	
 at DC rated value 	24 V
relative negative tolerance of the control supply voltage at DC	-20 %
relative positive tolerance of the control supply voltage at DC	20 %
control supply current in standby mode rated value	160 mA
holding current in bypass operation rated value	380 mA
inrush current peak at application of control supply voltage maximum	3.3 A
duration of inrush current peak at application of control supply voltage	12.1 ms
design of the overvoltage protection	Varistor
design of short-circuit protection for control circuit	4 A gG fuse (Icu=1 kA), 6 A quick-acting fuse (Icu=1 kA), C1 miniature
	circuit breaker (Icu= 600 A), C6 miniature circuit breaker (Icu= 300 A); Is not part of scope of supply
Inputs/ Outputs	not part or scope or suppry
number of digital inputs	1
number of digital outputs	3
not parameterizable	2
digital output version	2 normally-open contacts (NO) / 1 changeover contact (CO)
number of analog outputs	0
switching capacity current of the relay outputs	0.4
at AC-15 at 250 V rated value At DC 13 at 24 V rated value	3 A
at DC-13 at 24 V rated value	1 A
Installation/ mounting/ dimensions	
mounting position	with vertical mounting surface +/-90° rotatable, with vertical mounting
	surface +/- 22.5° tiltable to the front and back
fastening method	screw fixing
height	screw fixing 306 mm
height width	screw fixing 306 mm 185 mm
height width depth	screw fixing 306 mm
height width depth required spacing with side-by-side mounting	screw fixing 306 mm 185 mm 203 mm
height width depth required spacing with side-by-side mounting • forwards	screw fixing 306 mm 185 mm 203 mm
height width depth required spacing with side-by-side mounting • forwards • backwards	screw fixing 306 mm 185 mm 203 mm 10 mm 0 mm
height width depth required spacing with side-by-side mounting	screw fixing 306 mm 185 mm 203 mm 10 mm 0 mm 100 mm
height width depth required spacing with side-by-side mounting	screw fixing 306 mm 185 mm 203 mm 10 mm 0 mm 100 mm 75 mm
height width depth required spacing with side-by-side mounting	screw fixing 306 mm 185 mm 203 mm 10 mm 0 mm 100 mm 75 mm 5 mm
height width depth required spacing with side-by-side mounting	screw fixing 306 mm 185 mm 203 mm 10 mm 0 mm 100 mm 75 mm
height width depth required spacing with side-by-side mounting	screw fixing 306 mm 185 mm 203 mm 10 mm 0 mm 100 mm 75 mm 5 mm
height width depth required spacing with side-by-side mounting	screw fixing 306 mm 185 mm 203 mm 10 mm 0 mm 100 mm 75 mm 5 mm 7.15 kg
height width depth required spacing with side-by-side mounting	screw fixing 306 mm 185 mm 203 mm 10 mm 0 mm 100 mm 75 mm 5 mm 7.15 kg
height width depth required spacing with side-by-side mounting	screw fixing 306 mm 185 mm 203 mm 10 mm 0 mm 100 mm 75 mm 5 mm 7.15 kg busbar connection spring-loaded terminals
height width depth required spacing with side-by-side mounting	screw fixing 306 mm 185 mm 203 mm 10 mm 0 mm 100 mm 75 mm 5 mm 7.15 kg
height width depth required spacing with side-by-side mounting	screw fixing 306 mm 185 mm 203 mm 10 mm 0 mm 100 mm 75 mm 5 mm 7.15 kg busbar connection spring-loaded terminals 25 mm
height width depth required spacing with side-by-side mounting	screw fixing 306 mm 185 mm 203 mm 10 mm 0 mm 100 mm 75 mm 5 mm 7.15 kg busbar connection spring-loaded terminals 25 mm 50 m
height width depth required spacing with side-by-side mounting	screw fixing 306 mm 185 mm 203 mm 10 mm 0 mm 100 mm 75 mm 5 mm 7.15 kg busbar connection spring-loaded terminals 25 mm 50 m 150 m
height width depth required spacing with side-by-side mounting	screw fixing 306 mm 185 mm 203 mm 10 mm 0 mm 100 mm 75 mm 5 mm 7.15 kg busbar connection spring-loaded terminals 25 mm 50 m
height width depth required spacing with side-by-side mounting	screw fixing 306 mm 185 mm 203 mm 10 mm 0 mm 100 mm 75 mm 5 mm 7.15 kg busbar connection spring-loaded terminals 25 mm 50 m 150 m 250 m
height width depth required spacing with side-by-side mounting	screw fixing 306 mm 185 mm 203 mm 10 mm 0 mm 100 mm 75 mm 5 mm 7.15 kg busbar connection spring-loaded terminals 25 mm 50 m 150 m

type of connectable conductor cross-sections	
 for control circuit solid 	2x (0.25 1.5 mm²)
 for control circuit finely stranded with core end 	2x (0.25 1.5 mm²)
processing	
at AWG cables for control circuit solid	2x (24 16)
at AWG cables for control circuit finely stranded with	2x (24 16)
core end processing	
wire length	222
between soft starter and motor maximum	800 m
at the digital inputs at AC maximum	100 m
at the digital inputs at DC maximum	1 000 m
tightening torque	
for main contacts with screw-type terminals	10 14 N·m
 for auxiliary and control contacts with screw-type terminals 	0.8 1.2 N·m
tightening torque [lbf·in]	89 124 lbf·in
for main contacts with screw-type terminals for auxiliary and control contacts with cores, type	7 10.3 lbf·in
 for auxiliary and control contacts with screw-type terminals 	7 10.3 IDI'III
Ambient conditions	
installation altitude at height above sea level maximum	5 000 m; Derating as of 1000 m, see catalog
ambient temperature	5 555 Hi, Detailing as of 1660 Hi, see calalog
during operation	-25 +60 °C; Please observe derating at temperatures of 40 °C or
• during operation	above
during storage and transport	-40 +80 °C
environmental category	
during operation according to IEC 60721	3K6 (no ice formation, only occasional condensation), 3C3 (no salt
	mist), 3S2 (sand must not get into the devices), 3M6
 during storage according to IEC 60721 	1K6 (only occasional condensation), 1C2 (no salt mist), 1S2 (sand must
	not get inside the devices), 1M4
 during transport according to IEC 60721 	2K2, 2C1, 2S1, 2M2 (max. fall height 0.3 m)
EMC emitted interference	acc. to IEC 60947-4-2: Class A
Communication/ Protocol	
communication module is supported	
	Yes
communication module is supported	Yes Yes
communication module is supported • PROFINET standard	
communication module is supported • PROFINET standard • EtherNet/IP • Modbus RTU • Modbus TCP	Yes Yes Yes
communication module is supported ● PROFINET standard ● EtherNet/IP ● Modbus RTU	Yes Yes
communication module is supported • PROFINET standard • EtherNet/IP • Modbus RTU • Modbus TCP	Yes Yes Yes
communication module is supported • PROFINET standard • EtherNet/IP • Modbus RTU • Modbus TCP • PROFIBUS	Yes Yes Yes
communication module is supported • PROFINET standard • EtherNet/IP • Modbus RTU • Modbus TCP • PROFIBUS UL/CSA ratings	Yes Yes Yes
communication module is supported • PROFINET standard • EtherNet/IP • Modbus RTU • Modbus TCP • PROFIBUS UL/CSA ratings manufacturer's article number • of circuit breaker — usable for Standard Faults at 460/480 V	Yes Yes Yes
communication module is supported PROFINET standard EtherNet/IP Modbus RTU Modbus TCP PROFIBUS UL/CSA ratings manufacturer's article number of circuit breaker usable for Standard Faults at 460/480 V according to UL	Yes Yes Yes Yes Yes Siemens type: 3VA52, max. 250 A; lq = 10 kA
communication module is supported • PROFINET standard • EtherNet/IP • Modbus RTU • Modbus TCP • PROFIBUS UL/CSA ratings manufacturer's article number • of circuit breaker — usable for Standard Faults at 460/480 V	Yes Yes Yes Yes Yes
communication module is supported PROFINET standard EtherNet/IP Modbus RTU Modbus TCP PROFIBUS UL/CSA ratings manufacturer's article number of circuit breaker usable for Standard Faults at 460/480 V according to UL usable for High Faults at 460/480 V according	Yes Yes Yes Yes Yes Siemens type: 3VA52, max. 250 A; lq = 10 kA
communication module is supported PROFINET standard EtherNet/IP Modbus RTU Modbus TCP PROFIBUS UL/CSA ratings manufacturer's article number of circuit breaker usable for Standard Faults at 460/480 V according to UL usable for High Faults at 460/480 V at	Yes Yes Yes Yes Yes Siemens type: 3VA52, max. 250 A; lq = 10 kA Siemens type: 3VA52, max. 250 A; lq max = 65 kA
communication module is supported PROFINET standard EtherNet/IP Modbus RTU Modbus TCP PROFIBUS UL/CSA ratings manufacturer's article number of circuit breaker usable for Standard Faults at 460/480 V according to UL usable for High Faults at 460/480 V at inside-delta circuit according to UL usable for High Faults at 460/480 V at inside-delta circuit according to UL usable for High Faults at 460/480 V at inside-delta circuit according to UL usable for Standard Faults at 460/480 V at inside-delta circuit according to UL usable for Standard Faults at 575/600 V	Yes Yes Yes Yes Yes Siemens type: 3VA52, max. 250 A; lq = 10 kA Siemens type: 3VA52, max. 250 A; lq max = 65 kA Siemens type: 3VA52, max. 250 A; lq = 10 kA
communication module is supported PROFINET standard EtherNet/IP Modbus RTU Modbus TCP PROFIBUS UL/CSA ratings manufacturer's article number of circuit breaker usable for Standard Faults at 460/480 V according to UL usable for High Faults at 460/480 V at inside-delta circuit according to UL usable for High Faults at 460/480 V at inside-delta circuit according to UL usable for High Faults at 460/480 V at inside-delta circuit according to UL usable for Standard Faults at 575/600 V according to UL usable for Standard Faults at 575/600 V at	Yes Yes Yes Yes Yes Siemens type: 3VA52, max. 250 A; Iq = 10 kA Siemens type: 3VA52, max. 250 A; Iq max = 65 kA Siemens type: 3VA52, max. 250 A; Iq = 10 kA Siemens type: 3VA52, max. 250 A; Iq max = 65 kA
communication module is supported PROFINET standard EtherNet/IP Modbus RTU Modbus TCP PROFIBUS UL/CSA ratings manufacturer's article number of circuit breaker usable for Standard Faults at 460/480 V according to UL usable for High Faults at 460/480 V according to UL usable for Standard Faults at 460/480 V at inside-delta circuit according to UL usable for High Faults at 460/480 V at inside-delta circuit according to UL usable for High Faults at 460/480 V at inside-delta circuit according to UL usable for Standard Faults at 575/600 V according to UL usable for Standard Faults at 575/600 V at inside-delta circuit according to UL	Yes Yes Yes Yes Yes Siemens type: 3VA52, max. 250 A; lq = 10 kA Siemens type: 3VA52, max. 250 A; lq max = 65 kA Siemens type: 3VA52, max. 250 A; lq = 10 kA Siemens type: 3VA52, max. 250 A; lq max = 65 kA Siemens type: 3VA52, max. 250 A; lq max = 65 kA Siemens type: 3VA52, max. 250 A; lq = 10 kA
communication module is supported PROFINET standard EtherNet/IP Modbus RTU Modbus TCP PROFIBUS UL/CSA ratings manufacturer's article number of circuit breaker usable for Standard Faults at 460/480 V according to UL usable for High Faults at 460/480 V according to UL usable for Standard Faults at 460/480 V at inside-delta circuit according to UL usable for High Faults at 460/480 V at inside-delta circuit according to UL usable for Standard Faults at 575/600 V according to UL usable for Standard Faults at 575/600 V at inside-delta circuit according to UL of the fuse	Yes Yes Yes Yes Yes Siemens type: 3VA52, max. 250 A; Iq = 10 kA Siemens type: 3VA52, max. 250 A; Iq max = 65 kA Siemens type: 3VA52, max. 250 A; Iq = 10 kA Siemens type: 3VA52, max. 250 A; Iq max = 65 kA Siemens type: 3VA52, max. 250 A; Iq max = 65 kA Siemens type: 3VA52, max. 250 A; Iq = 10 kA Siemens type: 3VA52, max. 250 A; Iq = 10 kA
communication module is supported PROFINET standard EtherNet/IP Modbus RTU Modbus TCP PROFIBUS UL/CSA ratings manufacturer's article number of circuit breaker usable for Standard Faults at 460/480 V according to UL usable for High Faults at 460/480 V according to UL usable for Standard Faults at 460/480 V at inside-delta circuit according to UL usable for High Faults at 460/480 V at inside-delta circuit according to UL usable for High Faults at 460/480 V at inside-delta circuit according to UL usable for Standard Faults at 575/600 V according to UL usable for Standard Faults at 575/600 V at inside-delta circuit according to UL	Yes Yes Yes Yes Yes Siemens type: 3VA52, max. 250 A; lq = 10 kA Siemens type: 3VA52, max. 250 A; lq max = 65 kA Siemens type: 3VA52, max. 250 A; lq = 10 kA Siemens type: 3VA52, max. 250 A; lq max = 65 kA Siemens type: 3VA52, max. 250 A; lq max = 65 kA Siemens type: 3VA52, max. 250 A; lq = 10 kA
communication module is supported PROFINET standard EtherNet/IP Modbus RTU Modbus TCP PROFIBUS UL/CSA ratings manufacturer's article number of circuit breaker usable for Standard Faults at 460/480 V according to UL usable for High Faults at 460/480 V according to UL usable for Standard Faults at 460/480 V at inside-delta circuit according to UL usable for High Faults at 460/480 V at inside-delta circuit according to UL usable for Standard Faults at 575/600 V according to UL usable for Standard Faults at 575/600 V at inside-delta circuit according to UL usable for Standard Faults at 575/600 V at inside-delta circuit according to UL usable for Standard Faults at 575/600 V at inside-delta circuit according to UL of the fuse usable for Standard Faults up to 575/600 V	Yes Yes Yes Yes Yes Siemens type: 3VA52, max. 250 A; Iq = 10 kA Siemens type: 3VA52, max. 250 A; Iq max = 65 kA Siemens type: 3VA52, max. 250 A; Iq = 10 kA Siemens type: 3VA52, max. 250 A; Iq max = 65 kA Siemens type: 3VA52, max. 250 A; Iq max = 65 kA Siemens type: 3VA52, max. 250 A; Iq = 10 kA Siemens type: 3VA52, max. 250 A; Iq = 10 kA
communication module is supported PROFINET standard EtherNet/IP Modbus RTU Modbus TCP PROFIBUS UL/CSA ratings manufacturer's article number of circuit breaker usable for Standard Faults at 460/480 V according to UL usable for High Faults at 460/480 V according to UL usable for Standard Faults at 460/480 V at inside-delta circuit according to UL usable for High Faults at 460/480 V at inside-delta circuit according to UL usable for High Faults at 460/480 V at inside-delta circuit according to UL usable for Standard Faults at 575/600 V according to UL usable for Standard Faults at 575/600 V at inside-delta circuit according to UL of the fuse usable for Standard Faults up to 575/600 V according to UL usable for High Faults up to 575/600 V according to UL usable for High Faults up to 575/600 V according to UL usable for Standard Faults at inside-delta	Yes Yes Yes Yes Yes Siemens type: 3VA52, max. 250 A; Iq = 10 kA Siemens type: 3VA52, max. 250 A; Iq max = 65 kA Siemens type: 3VA52, max. 250 A; Iq = 10 kA Siemens type: 3VA52, max. 250 A; Iq max = 65 kA Siemens type: 3VA52, max. 250 A; Iq = 10 kA Siemens type: 3VA52, max. 250 A; Iq = 10 kA Type: Class RK5 / K5, max. 400 A; Iq = 10 kA
communication module is supported PROFINET standard EtherNet/IP Modbus RTU Modbus TCP PROFIBUS UL/CSA ratings manufacturer's article number of circuit breaker usable for Standard Faults at 460/480 V according to UL usable for High Faults at 460/480 V according to UL usable for Standard Faults at 460/480 V at inside-delta circuit according to UL usable for High Faults at 460/480 V at inside-delta circuit according to UL usable for Standard Faults at 575/600 V according to UL usable for Standard Faults at 575/600 V according to UL usable for Standard Faults at 575/600 V at inside-delta circuit according to UL of the fuse usable for Standard Faults up to 575/600 V according to UL usable for High Faults up to 575/600 V according to UL usable for Standard Faults at inside-delta circuit up to 575/600 V according to UL usable for Standard Faults at inside-delta circuit up to 575/600 V according to UL usable for Standard Faults at inside-delta circuit up to 575/600 V according to UL	Yes Yes Yes Yes Yes Siemens type: 3VA52, max. 250 A; Iq = 10 kA Siemens type: 3VA52, max. 250 A; Iq max = 65 kA Siemens type: 3VA52, max. 250 A; Iq = 10 kA Siemens type: 3VA52, max. 250 A; Iq max = 65 kA Siemens type: 3VA52, max. 250 A; Iq = 10 kA Siemens type: 3VA52, max. 250 A; Iq = 10 kA Siemens type: 3VA52, max. 250 A; Iq = 10 kA Type: Class RK5 / K5, max. 400 A; Iq = 10 kA Type: Class J / L, max. 350 A; Iq = 100 kA
communication module is supported PROFINET standard EtherNet/IP Modbus RTU Modbus TCP PROFIBUS UL/CSA ratings manufacturer's article number of circuit breaker usable for Standard Faults at 460/480 V according to UL usable for High Faults at 460/480 V according to UL usable for Standard Faults at 460/480 V at inside-delta circuit according to UL usable for High Faults at 460/480 V at inside-delta circuit according to UL usable for High Faults at 460/480 V at inside-delta circuit according to UL usable for Standard Faults at 575/600 V according to UL usable for Standard Faults at 575/600 V at inside-delta circuit according to UL of the fuse usable for Standard Faults up to 575/600 V according to UL usable for High Faults up to 575/600 V according to UL usable for Standard Faults at inside-delta circuit up to 575/600 V according to UL usable for High Faults at inside-delta circuit up to 575/600 V according to UL	Yes Yes Yes Yes Yes Yes Siemens type: 3VA52, max. 250 A; lq = 10 kA Siemens type: 3VA52, max. 250 A; lq max = 65 kA Siemens type: 3VA52, max. 250 A; lq = 10 kA Siemens type: 3VA52, max. 250 A; lq max = 65 kA Siemens type: 3VA52, max. 250 A; lq max = 65 kA Siemens type: 3VA52, max. 250 A; lq = 10 kA Siemens type: 3VA52, max. 250 A; lq = 10 kA Type: Class RK5 / K5, max. 400 A; lq = 10 kA Type: Class RK5 / K5, max. 400 A; lq = 10 kA Type: Class RK5 / K5, max. 400 A; lq = 10 kA
communication module is supported PROFINET standard EtherNet/IP Modbus RTU Modbus TCP PROFIBUS UL/CSA ratings manufacturer's article number of circuit breaker usable for Standard Faults at 460/480 V according to UL usable for High Faults at 460/480 V according to UL usable for Standard Faults at 460/480 V at inside-delta circuit according to UL usable for High Faults at 460/480 V at inside-delta circuit according to UL usable for Standard Faults at 575/600 V according to UL usable for Standard Faults at 575/600 V according to UL usable for Standard Faults at 575/600 V at inside-delta circuit according to UL sof the fuse usable for Standard Faults up to 575/600 V according to UL usable for Standard Faults up to 575/600 V according to UL usable for High Faults up to 575/600 V according to UL usable for Standard Faults at inside-delta circuit up to 575/600 V according to UL usable for High Faults at inside-delta circuit up to 575/600 V according to UL usable for High Faults at inside-delta circuit up to 575/600 V according to UL	Yes Yes Yes Yes Yes Yes Yes Siemens type: 3VA52, max. 250 A; lq = 10 kA Siemens type: 3VA52, max. 250 A; lq max = 65 kA Siemens type: 3VA52, max. 250 A; lq = 10 kA Siemens type: 3VA52, max. 250 A; lq max = 65 kA Siemens type: 3VA52, max. 250 A; lq = 10 kA Siemens type: 3VA52, max. 250 A; lq = 10 kA Siemens type: 3VA52, max. 250 A; lq = 10 kA Type: Class RK5 / K5, max. 400 A; lq = 10 kA Type: Class RK5 / K5, max. 400 A; lq = 10 kA Type: Class RK5 / K5, max. 400 A; lq = 10 kA Type: Class RK5 / K5, max. 400 A; lq = 10 kA
communication module is supported PROFINET standard EtherNet/IP Modbus RTU Modbus TCP PROFIBUS UL/CSA ratings manufacturer's article number of circuit breaker usable for Standard Faults at 460/480 V according to UL usable for High Faults at 460/480 V according to UL usable for Standard Faults at 460/480 V at inside-delta circuit according to UL usable for High Faults at 460/480 V at inside-delta circuit according to UL usable for High Faults at 460/480 V at inside-delta circuit according to UL usable for Standard Faults at 575/600 V according to UL usable for Standard Faults at 575/600 V at inside-delta circuit according to UL of the fuse usable for Standard Faults up to 575/600 V according to UL usable for High Faults up to 575/600 V according to UL usable for Standard Faults at inside-delta circuit up to 575/600 V according to UL usable for High Faults at inside-delta circuit up to 575/600 V according to UL	Yes Yes Yes Yes Yes Yes Siemens type: 3VA52, max. 250 A; lq = 10 kA Siemens type: 3VA52, max. 250 A; lq max = 65 kA Siemens type: 3VA52, max. 250 A; lq = 10 kA Siemens type: 3VA52, max. 250 A; lq max = 65 kA Siemens type: 3VA52, max. 250 A; lq max = 65 kA Siemens type: 3VA52, max. 250 A; lq = 10 kA Siemens type: 3VA52, max. 250 A; lq = 10 kA Type: Class RK5 / K5, max. 400 A; lq = 10 kA Type: Class RK5 / K5, max. 400 A; lq = 10 kA Type: Class RK5 / K5, max. 400 A; lq = 10 kA

• at 460/480 V at 50 °C rated value

• at 200/208 V at inside-delta circuit at 50 °C rated value

• at 220/230 V at inside-delta circuit at 50 °C rated value

 \bullet at 460/480 V at inside-delta circuit at 50 $^{\circ}\text{C}$ rated value

contact rating of auxiliary contacts according to UL

100 hp 75 hp

100 hp

200 hp

R300-B300

Safety related data

protection class IP on the front according to IEC 60529

touch protection on the front according to IEC 60529 electromagnetic compatibility

IP00; IP20 with cover

finger-safe, for vertical contact from the front with cover

in accordance with IEC 60947-4-2

Certificates/ approvals

General Product Approval

EMC





Confirmation







Declaration of Conformity

Test Certificates

Marine / Shipping





Type Test Certificates/Test Report







Marine / Shipping

other



Confirmation

Further information

Information- and Downloadcenter (Catalogs, Brochures,...)

https://www.siemens.com/ic10

Industry Mall (Online ordering system)

https://mall.industry.siemens.com/mall/en/en/Catalog/product?mlfb=3RW5236-2TC04

Cax online generator

 $\underline{http://support.automation.siemens.com/WW/CAXorder/default.aspx?lang=en\&mlfb=3RW5236-2TC04}$

Service&Support (Manuals, Certificates, Characteristics, FAQs,...)

https://support.industry.siemens.com/cs/ww/en/ps/3RW5236-2TC04

Image database (product images, 2D dimension drawings, 3D models, device circuit diagrams, EPLAN macros, ...)

http://www.automation.siemens.com/bilddb/cax_de.aspx?mlfb=3RW5236-2TC04&lang=en

Characteristic: Tripping characteristics, I2t, Let-through current

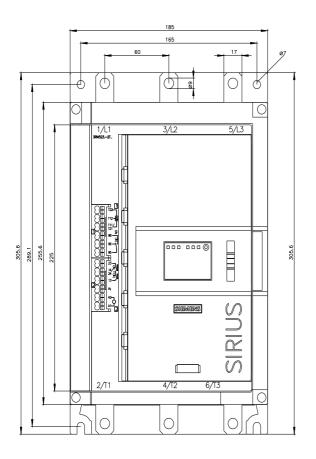
https://support.industry.siemens.com/cs/ww/en/ps/3RW5236-2TC04/char

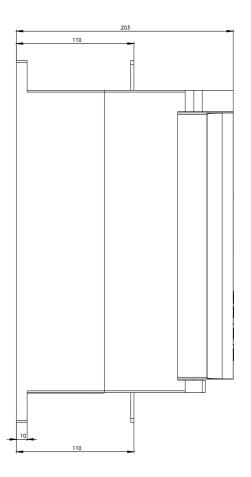
Characteristic: Installation altitude

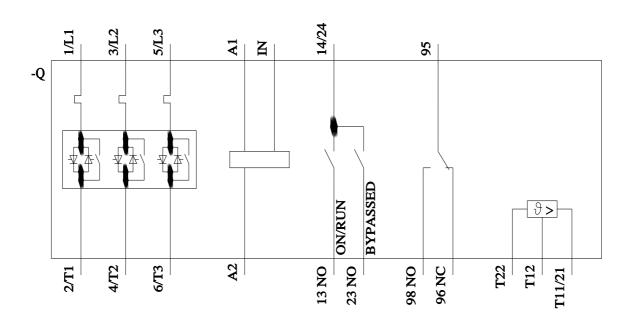
 $\underline{\text{http://www.automation.siemens.com/bilddb/index.aspx?view=Search\&mlfb=3RW5236-2TC04\&objecttype=14\&gridview=view1}$

Simulation Tool for Soft Starters (STS)

https://support.industry.siemens.com/cs/ww/en/view/101494917







last modified: 4/10/2022 🖸