SIEMENS

Data sheet 3RW5244-2TC04



SIRIUS soft starter 200-480 V 250 A, 24 V AC/DC spring-type terminals Thermistor input

product brand name product category product designation product type designation manufacturer's article number

- of standard HMI module usable
- of high feature HMI module usable
- of communication module PROFINET standard usable
- of communication module PROFIBUS usable
- of communication module Modbus TCP usable
- of communication module Modbus RTU usable
- of communication module Ethernet/IP
- of circuit breaker usable at 400 V
- of circuit breaker usable at 500 V
- of circuit breaker usable at 400 V at inside-delta circuit
- of circuit breaker usable at 500 V at inside-delta circuit
- of the gG fuse usable up to 690 V
- of the gG fuse usable at inside-delta circuit up to 500 V
- \bullet of full range R fuse link for semiconductor protection usable up to 690 V
- of back-up R fuse link for semiconductor protection usable up to 690 V

SIRIUS

Hybrid switching devices

Soft starter

3RW52

3RW5980-0HS00

3RW5980-0HF00

3RW5980-0CS00

3RW5980-0CP00

3RW5980-0CT00

3RW5980-0CR00

3RW5980-0CE00

3VA2440-7MN32-0AA0; Type of coordination 1, Iq = 65 kA, CLASS 10

3VA2440-7MN32-0AA0; Type of coordination 1, Iq = 65 kA, CLASS 10

3VA2450-7MN32-0AA0; Type of coordination 1, Iq = 65 kA, CLASS 10

3VA2450-7MN32-0AA0; Type of coordination 1, Iq = 65 kA, CLASS 10

2x3NA3354-6; Type of coordination 1, Iq = 65 kA

2x3NA3354-6; Type of coordination 1, Iq = 65 kA

3NE1331-0; Type of coordination 2, Iq = 65 kA

3NE3336; Type of coordination 2, Iq = 65 kA

General technical data

starting voltage [%] stopping voltage [%] start-up ramp time of soft starter current limiting value [%] adjustable certificate of suitability

- CE marking
- UL approval
- CSA approval

product component

- HMI-High Feature
- is supported HMI-Standard
- is supported HMI-High Feature

product feature integrated bypass contact system number of controlled phases

trip class

buffering time in the event of power failure

30 ... 100 %

50 %; non-adjustable

0 ... 20 s

130 ... 700 %

Yes

Yes

Yes

No

Yes

Yes

Yes

3

CLASS 10A (default) / 10E / 20E; acc. to IEC 60947-4-2

 for main current circuit 	100 ms
 for control circuit 	100 ms
insulation voltage rated value	600 V
degree of pollution	3, acc. to IEC 60947-4-2
impulse voltage rated value	6 kV
blocking voltage of the thyristor maximum	1 600 V
service factor	1
surge voltage resistance rated value	6 kV
maximum permissible voltage for safe isolation	
 between main and auxiliary circuit 	600 V
shock resistance	15 g / 11 ms, from 12 g / 11 ms with potential contact lifting
vibration resistance	15 mm to 6 Hz; 2g to 500 Hz
utilization category according to IEC 60947-4-2	AC 53a
reference code according to IEC 81346-2	Q
Substance Prohibitance (Date)	02/15/2018
product function	
ramp-up (soft starting)	Yes
ramp-down (soft stop)	Yes
Soft Torque	Yes
 adjustable current limitation 	Yes
 pump ramp down 	Yes
 intrinsic device protection 	Yes
motor overload protection	Yes; Full motor protection (thermistor motor protection and electronic motor overload protection)
 evaluation of thermistor motor protection 	Yes; Type A PTC or Klixon / Thermoclick
inside-delta circuit	Yes
auto-RESET	Yes
manual RESET	Yes
remote reset	Yes; By turning off the control supply voltage
 communication function 	Yes
 operating measured value display 	Yes; Only in conjunction with special accessories
error logbook	Yes; Only in conjunction with special accessories
 via software parameterizable 	No
• via software configurable	Yes
via software configurablePROFlenergy	Yes Yes; in connection with the PROFINET Standard communication module
via software configurablePROFlenergyfirmware update	Yes Yes; in connection with the PROFINET Standard communication
 via software configurable PROFlenergy firmware update removable terminal for control circuit 	Yes Yes; in connection with the PROFINET Standard communication module Yes Yes
 via software configurable PROFlenergy firmware update removable terminal for control circuit torque control 	Yes Yes; in connection with the PROFINET Standard communication module Yes Yes No
 via software configurable PROFlenergy firmware update removable terminal for control circuit torque control analog output 	Yes Yes; in connection with the PROFINET Standard communication module Yes Yes
 via software configurable PROFlenergy firmware update removable terminal for control circuit torque control 	Yes Yes; in connection with the PROFINET Standard communication module Yes Yes No
 via software configurable PROFlenergy firmware update removable terminal for control circuit torque control analog output Power Electronics operational current 	Yes Yes; in connection with the PROFINET Standard communication module Yes Yes No No
 via software configurable PROFlenergy firmware update removable terminal for control circuit torque control analog output Power Electronics operational current at 40 °C rated value 	Yes Yes; in connection with the PROFINET Standard communication module Yes Yes No No
 via software configurable PROFlenergy firmware update removable terminal for control circuit torque control analog output Power Electronics operational current at 40 °C rated value at 50 °C rated value 	Yes Yes; in connection with the PROFINET Standard communication module Yes Yes No No No 250 A 220 A
 via software configurable PROFlenergy firmware update removable terminal for control circuit torque control analog output Power Electronics operational current at 40 °C rated value at 50 °C rated value at 60 °C rated value 	Yes Yes; in connection with the PROFINET Standard communication module Yes Yes No No
 via software configurable PROFlenergy firmware update removable terminal for control circuit torque control analog output Power Electronics operational current at 40 °C rated value at 50 °C rated value at 60 °C rated value operational current at inside-delta circuit 	Yes; in connection with the PROFINET Standard communication module Yes Yes No No 250 A 220 A 200 A
 via software configurable PROFlenergy firmware update removable terminal for control circuit torque control analog output Power Electronics operational current at 40 °C rated value at 50 °C rated value at 60 °C rated value operational current at inside-delta circuit at 40 °C rated value 	Yes Yes; in connection with the PROFINET Standard communication module Yes Yes No No A 250 A 220 A 200 A 433 A
 via software configurable PROFlenergy firmware update removable terminal for control circuit torque control analog output Power Electronics operational current at 40 °C rated value at 50 °C rated value at 60 °C rated value operational current at inside-delta circuit at 40 °C rated value operational current at inside-delta circuit at 40 °C rated value at 50 °C rated value 	Yes Yes; in connection with the PROFINET Standard communication module Yes Yes No No A 250 A 220 A 200 A 433 A 381 A
via software configurable PROFlenergy firmware update removable terminal for control circuit torque control analog output Power Electronics operational current at 40 °C rated value at 50 °C rated value at 60 °C rated value operational current at inside-delta circuit at 40 °C rated value at 60 °C rated value	Yes Yes; in connection with the PROFINET Standard communication module Yes Yes No No A 250 A 220 A 200 A 433 A
via software configurable PROFlenergy firmware update removable terminal for control circuit torque control analog output Power Electronics operational current at 40 °C rated value at 50 °C rated value at 60 °C rated value operational current at inside-delta circuit at 40 °C rated value at 50 °C rated value operational current at inside-delta circuit at 40 °C rated value at 50 °C rated value operating voltage	Yes; in connection with the PROFINET Standard communication module Yes Yes No No A 250 A 220 A 200 A 433 A 381 A 346 A
via software configurable PROFlenergy firmware update removable terminal for control circuit torque control analog output Power Electronics operational current at 40 °C rated value at 50 °C rated value operational current at inside-delta circuit at 40 °C rated value operational current at inside-delta circuit at 40 °C rated value at 50 °C rated value at 50 °C rated value at 50 °C rated value at 60 °C rated value	Yes Yes; in connection with the PROFINET Standard communication module Yes Yes No No No 250 A 220 A 200 A 433 A 381 A 346 A 200 480 V
via software configurable PROFlenergy firmware update removable terminal for control circuit torque control analog output Power Electronics operational current at 40 °C rated value at 50 °C rated value at 60 °C rated value operational current at inside-delta circuit at 40 °C rated value operational current at inside-delta circuit at 40 °C rated value at 50 °C rated value at 50 °C rated value at 60 °C rated value at inside-delta circuit rated value at inside-delta circuit rated value	Yes; in connection with the PROFINET Standard communication module Yes Yes No No No 250 A 220 A 200 A 433 A 381 A 381 A 346 A 200 480 V 200 480 V
via software configurable PROFlenergy firmware update removable terminal for control circuit torque control analog output Power Electronics operational current at 40 °C rated value at 50 °C rated value operational current at inside-delta circuit at 40 °C rated value operational current at inside-delta circuit at 40 °C rated value at 50 °C rated value at 50 °C rated value at 60 °C rated value at 60 °C rated value at 60 °C rated value operating voltage rated value at inside-delta circuit rated value relative negative tolerance of the operating voltage	Yes; in connection with the PROFINET Standard communication module Yes Yes No No No 250 A 220 A 200 A 433 A 381 A 346 A 200 480 V 200 480 V -15 %
via software configurable PROFlenergy firmware update removable terminal for control circuit torque control analog output Power Electronics operational current at 40 °C rated value at 50 °C rated value at 60 °C rated value operational current at inside-delta circuit at 40 °C rated value operational current at inside-delta circuit at 40 °C rated value at 50 °C rated value at 60 °C rated value at 60 °C rated value at 60 °C rated value operating voltage rated value operating voltage relative negative tolerance of the operating voltage	Yes; in connection with the PROFINET Standard communication module Yes Yes No No 250 A 220 A 200 A 433 A 381 A 346 A 200 480 V 200 480 V -15 % 10 %
via software configurable PROFlenergy firmware update removable terminal for control circuit torque control analog output Power Electronics operational current at 40 °C rated value at 50 °C rated value at 60 °C rated value operational current at inside-delta circuit at 40 °C rated value operational current at inside-delta circuit at 40 °C rated value at 50 °C rated value at 50 °C rated value at 60 °C rated value at 60 °C rated value operating voltage rated value operating voltage relative negative tolerance of the operating voltage at inside-delta circuit	Yes; in connection with the PROFINET Standard communication module Yes Yes No No No 250 A 220 A 200 A 433 A 381 A 346 A 200 480 V 200 480 V -15 % 10 % -15 %
via software configurable PROFlenergy firmware update removable terminal for control circuit torque control analog output Power Electronics operational current at 40 °C rated value at 50 °C rated value at 60 °C rated value operational current at inside-delta circuit at 40 °C rated value at 50 °C rated value at 60 °C rated value at inside-delta circuit rated value relative negative tolerance of the operating voltage relative positive tolerance of the operating voltage relative negative tolerance of the operating voltage at inside-delta circuit relative positive tolerance of the operating voltage at inside-delta circuit	Yes; in connection with the PROFINET Standard communication module Yes Yes No No No 250 A 220 A 200 A 433 A 381 A 346 A 200 480 V 200 480 V -15 % 10 %
via software configurable PROFlenergy firmware update removable terminal for control circuit torque control analog output Power Electronics operational current at 40 °C rated value at 50 °C rated value at 60 °C rated value operational current at inside-delta circuit at 40 °C rated value at 50 °C rated value operational current at inside-delta circuit at 40 °C rated value at 50 °C rated value at 60 °C rated value at inside-delta circuit rated value relative negative tolerance of the operating voltage relative negative tolerance of the operating voltage relative negative tolerance of the operating voltage at inside-delta circuit relative positive tolerance of the operating voltage at inside-delta circuit operating power for 3-phase motors	Yes; in connection with the PROFINET Standard communication module Yes Yes No No No 250 A 220 A 200 A 433 A 381 A 346 A 200 480 V 200 480 V -15 % 10 % -15 %
via software configurable PROFlenergy firmware update removable terminal for control circuit torque control analog output Power Electronics operational current at 40 °C rated value at 50 °C rated value at 60 °C rated value operational current at inside-delta circuit at 40 °C rated value operational current at inside-delta circuit at 40 °C rated value operating voltage at 60 °C rated value at 60 °C rated value at inside-delta circuit rated value relative negative tolerance of the operating voltage relative positive tolerance of the operating voltage relative negative tolerance of the operating voltage relative positive tolerance of the operating voltage at inside-delta circuit relative positive tolerance of the operating voltage at inside-delta circuit operating power for 3-phase motors at 230 V at 40 °C rated value	Yes; in connection with the PROFINET Standard communication module Yes Yes No No No 250 A 220 A 200 A 433 A 381 A 346 A 200 480 V 200 480 V -15 % 10 % -15 % 10 %
via software configurable PROFlenergy firmware update removable terminal for control circuit torque control analog output Power Electronics operational current at 40 °C rated value at 50 °C rated value at 60 °C rated value at 60 °C rated value operational current at inside-delta circuit at 40 °C rated value at 50 °C rated value at 60 °C rated value at 60 °C rated value at 60 °C rated value at inside-delta circuit rated value relative negative tolerance of the operating voltage relative negative tolerance of the operating voltage relative negative tolerance of the operating voltage relative positive tolerance of the operating voltage at inside-delta circuit relative positive tolerance of the operating voltage at inside-delta circuit operating power for 3-phase motors at 230 V at 40 °C rated value at 230 V at inside-delta circuit at 40 °C rated value	Yes; in connection with the PROFINET Standard communication module Yes Yes No No No 250 A 220 A 200 A 433 A 381 A 381 A 346 A 200 480 V 200 480 V -15 % 10 % -15 % 10 % -75 kW 132 kW
via software configurable PROFlenergy firmware update removable terminal for control circuit torque control analog output Power Electronics operational current at 40 °C rated value at 50 °C rated value at 60 °C rated value at 60 °C rated value operational current at inside-delta circuit at 40 °C rated value at 50 °C rated value at 60 °C rated value at 60 °C rated value at inside-delta circuit rated value rated value at inside-delta circuit rated value relative negative tolerance of the operating voltage relative positive tolerance of the operating voltage relative negative tolerance of the operating voltage relative positive tolerance of the operating voltage at inside-delta circuit relative positive tolerance of the operating voltage at inside-delta circuit operating power for 3-phase motors at 230 V at 40 °C rated value at 230 V at inside-delta circuit at 40 °C rated value at 400 V at 40 °C rated value	Yes; in connection with the PROFINET Standard communication module Yes Yes No No No 250 A 220 A 200 A 433 A 381 A 386 A 200 480 V 200 480 V -15 % 10 % -15 % 10 % -75 kW 132 kW 132 kW
via software configurable PROFlenergy firmware update removable terminal for control circuit torque control analog output Power Electronics operational current at 40 °C rated value at 50 °C rated value at 60 °C rated value at 60 °C rated value operational current at inside-delta circuit at 40 °C rated value at 50 °C rated value at 60 °C rated value at 60 °C rated value at 60 °C rated value at inside-delta circuit rated value relative negative tolerance of the operating voltage at inside-delta circuit relative positive tolerance of the operating voltage at inside-delta circuit operating power for 3-phase motors at 230 V at 40 °C rated value at 230 V at inside-delta circuit at 40 °C rated value at 230 V at inside-delta circuit at 40 °C rated value	Yes; in connection with the PROFINET Standard communication module Yes Yes No No No 250 A 220 A 200 A 433 A 381 A 381 A 346 A 200 480 V 200 480 V -15 % 10 % -15 % 10 % -75 kW 132 kW

Operating frequency 2 rated value	60 Hz
relative negative tolerance of the operating frequency	-10 %
relative positive tolerance of the operating frequency	10 %
adjustable motor current	
 at rotary coding switch on switch position 1 	100 A
 at rotary coding switch on switch position 2 	110 A
 at rotary coding switch on switch position 3 	120 A
 at rotary coding switch on switch position 4 	130 A
 at rotary coding switch on switch position 5 	140 A
 at rotary coding switch on switch position 6 	150 A
 at rotary coding switch on switch position 7 	160 A
 at rotary coding switch on switch position 8 	170 A
 at rotary coding switch on switch position 9 	180 A
 at rotary coding switch on switch position 10 	190 A
 at rotary coding switch on switch position 11 	200 A
at rotary coding switch on switch position 12	210 A
at rotary coding switch on switch position 13	220 A
at rotary coding switch on switch position 14	230 A
 at rotary coding switch on switch position 15 	240 A
at rotary coding switch on switch position 16	250 A
minimum adjustable mater current	100 A
adjustable motor current	173 A
 for inside-delta circuit at rotary coding switch on switch position 1 	IIVA
for inside-delta circuit at rotary coding switch on	191 A
switch position 2	
 for inside-delta circuit at rotary coding switch on 	208 A
switch position 3	
for inside-delta circuit at rotary coding switch on	225 A
switch position 4	040 A
 for inside-delta circuit at rotary coding switch on switch position 5 	242 A
for inside-delta circuit at rotary coding switch on	260 A
switch position 6	20071
for inside-delta circuit at rotary coding switch on	277 A
switch position 7	
 for inside-delta circuit at rotary coding switch on 	294 A
switch position 8	
 for inside-delta circuit at rotary coding switch on switch position 9 	312 A
for inside-delta circuit at rotary coding switch on	329 A
switch position 10	020 A
 for inside-delta circuit at rotary coding switch on 	346 A
switch position 11	
 for inside-delta circuit at rotary coding switch on 	364 A
switch position 12	
for inside-delta circuit at rotary coding switch on switch position 12.	381 A
switch position 13 • for inside-delta circuit at rotary coding switch on	398 A
switch position 14	350 A
for inside-delta circuit at rotary coding switch on	416 A
switch position 15	
 for inside-delta circuit at rotary coding switch on 	433 A
switch position 16	
at inside-delta circuit minimum	173 A
minimum load [%]	15 %; Relative to smallest settable le
power loss [W] for rated value of the current at AC	97 14/
• at 40 °C after startup	87 W
• at 50 °C after startup	78 W
• at 60 °C after startup	72 W
power loss [W] at AC at current limitation 350 % • at 40 °C during startup	3 818 W
at 40 °C during startup at 50 °C during startup	3 188 W
at 60 °C during startup at 60 °C during startup	2 799 W
Control circuit/ Control	210011
	ACIDO
type of voltage of the control supply voltage	AC/DC
control supply voltage at AC	

1 50 11 1 1	
 at 50 Hz rated value 	24 V
 at 60 Hz rated value 	24 V
relative negative tolerance of the control supply voltage at AC at 50 Hz	-20 %
relative positive tolerance of the control supply voltage at AC at 50 Hz	20 %
relative negative tolerance of the control supply voltage at AC at 60 Hz	-20 %
relative positive tolerance of the control supply voltage at AC at 60 Hz	20 %
control supply voltage frequency	50 60 Hz
relative negative tolerance of the control supply voltage frequency	-10 %
relative positive tolerance of the control supply voltage frequency	10 %
control supply voltage	
 at DC rated value 	24 V
relative negative tolerance of the control supply voltage at DC	-20 %
relative positive tolerance of the control supply voltage at DC	20 %
control supply current in standby mode rated value	160 mA
holding current in bypass operation rated value	470 mA
inrush current peak at application of control supply voltage maximum	3.3 A
duration of inrush current peak at application of control supply voltage	12.1 ms
design of the overvoltage protection	Varistor
design of short-circuit protection for control circuit	4 A gG fuse (Icu=1 kA), 6 A quick-acting fuse (Icu=1 kA), C1 miniature
	circuit breaker (Icu= 600 A), C6 miniature circuit breaker (Icu= 300 A); Is
	not part of scope of supply
Inputs/ Outputs	
number of digital inputs	1
number of digital outputs	3
 not parameterizable 	2
digital output version	2 normally-open contacts (NO) / 1 changeover contact (CO)
number of analog outputs	0
switching capacity current of the relay outputs	
at AC-15 at 250 V rated value	3 A
 at DC-13 at 24 V rated value 	1 A
Installation/ mounting/ dimensions	
Installation/ mounting/ dimensions mounting position	with vertical mounting surface +/-90° rotatable, with vertical mounting
mounting position	surface +/- 22.5° tiltable to the front and back
mounting position fastening method	surface +/- 22.5° tiltable to the front and back screw fixing
mounting position fastening method height	surface +/- 22.5° tiltable to the front and back screw fixing 393 mm
mounting position fastening method height width	surface +/- 22.5° tiltable to the front and back screw fixing 393 mm 210 mm
mounting position fastening method height width depth	surface +/- 22.5° tiltable to the front and back screw fixing 393 mm
mounting position fastening method height width depth required spacing with side-by-side mounting	surface +/- 22.5° tiltable to the front and back screw fixing 393 mm 210 mm 203 mm
mounting position fastening method height width depth required spacing with side-by-side mounting • forwards	surface +/- 22.5° tiltable to the front and back screw fixing 393 mm 210 mm 203 mm
mounting position fastening method height width depth required spacing with side-by-side mounting • forwards • backwards	surface +/- 22.5° tiltable to the front and back screw fixing 393 mm 210 mm 203 mm 10 mm 0 mm
mounting position fastening method height width depth required spacing with side-by-side mounting • forwards • backwards • upwards	surface +/- 22.5° tiltable to the front and back screw fixing 393 mm 210 mm 203 mm 10 mm 0 mm 100 mm
mounting position fastening method height width depth required spacing with side-by-side mounting	surface +/- 22.5° tiltable to the front and back screw fixing 393 mm 210 mm 203 mm 10 mm 0 mm 100 mm
mounting position fastening method height width depth required spacing with side-by-side mounting	surface +/- 22.5° tiltable to the front and back screw fixing 393 mm 210 mm 203 mm 10 mm 0 mm 100 mm 75 mm 5 mm
mounting position fastening method height width depth required spacing with side-by-side mounting	surface +/- 22.5° tiltable to the front and back screw fixing 393 mm 210 mm 203 mm 10 mm 0 mm 100 mm
mounting position fastening method height width depth required spacing with side-by-side mounting	surface +/- 22.5° tiltable to the front and back screw fixing 393 mm 210 mm 203 mm 10 mm 0 mm 100 mm 75 mm 5 mm
mounting position fastening method height width depth required spacing with side-by-side mounting	surface +/- 22.5° tiltable to the front and back screw fixing 393 mm 210 mm 203 mm 10 mm 0 mm 100 mm 75 mm 5 mm 9.9 kg
mounting position fastening method height width depth required spacing with side-by-side mounting	surface +/- 22.5° tiltable to the front and back screw fixing 393 mm 210 mm 203 mm 10 mm 0 mm 100 mm 75 mm 5 mm 9.9 kg
mounting position fastening method height width depth required spacing with side-by-side mounting	surface +/- 22.5° tiltable to the front and back screw fixing 393 mm 210 mm 203 mm 10 mm 0 mm 100 mm 75 mm 5 mm 9.9 kg
mounting position fastening method height width depth required spacing with side-by-side mounting	surface +/- 22.5° tiltable to the front and back screw fixing 393 mm 210 mm 203 mm 10 mm 0 mm 100 mm 75 mm 5 mm 9.9 kg
mounting position fastening method height width depth required spacing with side-by-side mounting	surface +/- 22.5° tiltable to the front and back screw fixing 393 mm 210 mm 203 mm 10 mm 0 mm 100 mm 75 mm 5 mm 9.9 kg busbar connection spring-loaded terminals 45 mm
mounting position fastening method height width depth required spacing with side-by-side mounting • forwards • backwards • upwards • downwards • at the side weight without packaging Connections/ Terminals type of electrical connection • for main current circuit • for control circuit width of connection bar maximum wire length for thermistor connection • with conductor cross-section = 0.5 mm² maximum	surface +/- 22.5° tiltable to the front and back screw fixing 393 mm 210 mm 203 mm 10 mm 0 mm 100 mm 75 mm 5 mm 9.9 kg busbar connection spring-loaded terminals 45 mm 50 m
mounting position fastening method height width depth required spacing with side-by-side mounting	surface +/- 22.5° tiltable to the front and back screw fixing 393 mm 210 mm 203 mm 10 mm 0 mm 100 mm 75 mm 5 mm 9.9 kg busbar connection spring-loaded terminals 45 mm 50 m 150 m
mounting position fastening method height width depth required spacing with side-by-side mounting	surface +/- 22.5° tiltable to the front and back screw fixing 393 mm 210 mm 203 mm 10 mm 0 mm 100 mm 75 mm 5 mm 9.9 kg busbar connection spring-loaded terminals 45 mm 50 m
mounting position fastening method height width depth required spacing with side-by-side mounting	surface +/- 22.5° tiltable to the front and back screw fixing 393 mm 210 mm 203 mm 10 mm 0 mm 100 mm 75 mm 5 mm 9.9 kg busbar connection spring-loaded terminals 45 mm 50 m 150 m 250 m
mounting position fastening method height width depth required spacing with side-by-side mounting	surface +/- 22.5° tiltable to the front and back screw fixing 393 mm 210 mm 203 mm 10 mm 0 mm 100 mm 75 mm 5 mm 9.9 kg busbar connection spring-loaded terminals 45 mm 50 m 150 m

type of connectable conductor cross-sections	
for control circuit solid	2x (0.25 1.5 mm²)
for control circuit solid for control circuit finely stranded with core end	2x (0.25 1.5 mm²)
processing	28 (0.25 1.5 11111)
at AWG cables for control circuit solid	2x (24 16)
at AWG cables for control circuit finely stranded with	2x (24 16)
core end processing	-
wire length	
 between soft starter and motor maximum 	800 m
 at the digital inputs at AC maximum 	100 m
 at the digital inputs at DC maximum 	1 000 m
tightening torque	
 for main contacts with screw-type terminals 	14 24 N·m
 for auxiliary and control contacts with screw-type 	0.8 1.2 N·m
terminals	
tightening torque [lbf·in]	
for main contacts with screw-type terminals	124 210 lbf·in
 for auxiliary and control contacts with screw-type terminals 	7 10.3 lbf·in
Ambient conditions	F 000 m. D-min
installation altitude at height above sea level maximum	5 000 m; Derating as of 1000 m, see catalog
ambient temperature	25 100 °C Dioco charter de train et terre
 during operation 	-25 +60 °C; Please observe derating at temperatures of 40 °C or above
during storage and transport	-40 +80 °C
environmental category	.000
during operation according to IEC 60721	3K6 (no ice formation, only occasional condensation), 3C3 (no salt
adding operation according to 120 00721	mist), 3S2 (sand must not get into the devices), 3M6
 during storage according to IEC 60721 	1K6 (only occasional condensation), 1C2 (no salt mist), 1S2 (sand must
	not get inside the devices), 1M4
 during transport according to IEC 60721 	2K2, 2C1, 2S1, 2M2 (max. fall height 0.3 m)
EMC emitted interference	acc. to IEC 60947-4-2: Class A
O-managed and Burstanal	
Communication/ Protocol	
communication module is supported	
	Yes
communication module is supported	Yes Yes
communication module is supported • PROFINET standard	
communication module is supported • PROFINET standard • EtherNet/IP	Yes
communication module is supported • PROFINET standard • EtherNet/IP • Modbus RTU	Yes Yes
communication module is supported • PROFINET standard • EtherNet/IP • Modbus RTU • Modbus TCP	Yes Yes Yes
communication module is supported • PROFINET standard • EtherNet/IP • Modbus RTU • Modbus TCP • PROFIBUS	Yes Yes Yes
communication module is supported • PROFINET standard • EtherNet/IP • Modbus RTU • Modbus TCP • PROFIBUS UL/CSA ratings	Yes Yes Yes
communication module is supported • PROFINET standard • EtherNet/IP • Modbus RTU • Modbus TCP • PROFIBUS UL/CSA ratings manufacturer's article number	Yes Yes Yes
communication module is supported • PROFINET standard • EtherNet/IP • Modbus RTU • Modbus TCP • PROFIBUS UL/CSA ratings manufacturer's article number • of circuit breaker	Yes Yes Yes Yes Yes
communication module is supported • PROFINET standard • EtherNet/IP • Modbus RTU • Modbus TCP • PROFIBUS UL/CSA ratings manufacturer's article number • of circuit breaker — usable for Standard Faults at 460/480 V	Yes Yes Yes Yes Yes
communication module is supported • PROFINET standard • EtherNet/IP • Modbus RTU • Modbus TCP • PROFIBUS UL/CSA ratings manufacturer's article number • of circuit breaker — usable for Standard Faults at 460/480 V according to UL — usable for High Faults at 460/480 V according	Yes Yes Yes Yes Yes Yes Siemens type: 3VA53, max. 400 A or 3VA54, max. 600 A; lq = 18 kA Siemens type: 3VA53, max. 400 A or 3VA54, max. 600 A; lq max = 65
communication module is supported • PROFINET standard • EtherNet/IP • Modbus RTU • Modbus TCP • PROFIBUS UL/CSA ratings manufacturer's article number • of circuit breaker — usable for Standard Faults at 460/480 V according to UL — usable for High Faults at 460/480 V at	Yes Yes Yes Yes Yes Yes Siemens type: 3VA53, max. 400 A or 3VA54, max. 600 A; lq = 18 kA Siemens type: 3VA53, max. 400 A or 3VA54, max. 600 A; lq max = 65 kA
communication module is supported PROFINET standard EtherNet/IP Modbus RTU Modbus TCP PROFIBUS UL/CSA ratings manufacturer's article number of circuit breaker usable for Standard Faults at 460/480 V according to UL usable for High Faults at 460/480 V at inside-delta circuit according to UL usable for High Faults at 460/480 V at inside-delta circuit according to UL usable for High Faults at 460/480 V at inside-	Yes Yes Yes Yes Yes Siemens type: 3VA53, max. 400 A or 3VA54, max. 600 A; lq = 18 kA Siemens type: 3VA53, max. 400 A or 3VA54, max. 600 A; lq max = 65 kA Siemens type: 3VA54, max. 600 A; lq = 18 kA
communication module is supported PROFINET standard EtherNet/IP Modbus RTU Modbus TCP PROFIBUS UL/CSA ratings manufacturer's article number of circuit breaker usable for Standard Faults at 460/480 V according to UL usable for High Faults at 460/480 V at inside-delta circuit according to UL usable for High Faults at 460/480 V at inside-delta circuit according to UL usable for High Faults at 460/480 V at inside-delta circuit according to UL usable for High Faults at 460/480 V at inside-delta circuit according to UL usable for Standard Faults at 575/600 V	Yes Yes Yes Yes Yes Siemens type: 3VA53, max. 400 A or 3VA54, max. 600 A; lq = 18 kA Siemens type: 3VA53, max. 400 A or 3VA54, max. 600 A; lq max = 65 kA Siemens type: 3VA54, max. 600 A; lq = 18 kA Siemens type: 3VA54, max. 600 A; lq max = 65 kA
communication module is supported PROFINET standard EtherNet/IP Modbus RTU Modbus TCP PROFIBUS UL/CSA ratings manufacturer's article number of circuit breaker usable for Standard Faults at 460/480 V according to UL usable for High Faults at 460/480 V at inside-delta circuit according to UL usable for High Faults at 460/480 V at inside-delta circuit according to UL usable for High Faults at 460/480 V at inside-delta circuit according to UL usable for Standard Faults at 575/600 V according to UL usable for Standard Faults at 575/600 V at	Yes Yes Yes Yes Yes Yes Siemens type: 3VA53, max. 400 A or 3VA54, max. 600 A; lq = 18 kA Siemens type: 3VA53, max. 400 A or 3VA54, max. 600 A; lq max = 65 kA Siemens type: 3VA54, max. 600 A; lq = 18 kA Siemens type: 3VA54, max. 600 A; lq max = 65 kA Siemens type: 3VA54, max. 600 A; lq max = 65 kA
communication module is supported PROFINET standard EtherNet/IP Modbus RTU Modbus TCP PROFIBUS UL/CSA ratings manufacturer's article number of circuit breaker usable for Standard Faults at 460/480 V according to UL usable for High Faults at 460/480 V according to UL usable for Standard Faults at 460/480 V at inside-delta circuit according to UL usable for High Faults at 460/480 V at inside-delta circuit according to UL usable for High Faults at 460/480 V at inside-delta circuit according to UL usable for Standard Faults at 575/600 V according to UL usable for Standard Faults at 575/600 V at inside-delta circuit according to UL	Yes Yes Yes Yes Yes Yes Siemens type: 3VA53, max. 400 A or 3VA54, max. 600 A; lq = 18 kA Siemens type: 3VA53, max. 400 A or 3VA54, max. 600 A; lq max = 65 kA Siemens type: 3VA54, max. 600 A; lq = 18 kA Siemens type: 3VA54, max. 600 A; lq max = 65 kA Siemens type: 3VA54, max. 600 A; lq max = 65 kA
communication module is supported PROFINET standard EtherNet/IP Modbus RTU Modbus TCP PROFIBUS UL/CSA ratings manufacturer's article number of circuit breaker usable for Standard Faults at 460/480 V according to UL usable for High Faults at 460/480 V according to UL usable for Standard Faults at 460/480 V at inside-delta circuit according to UL usable for High Faults at 460/480 V at inside-delta circuit according to UL usable for High Faults at 460/480 V at inside-delta circuit according to UL usable for Standard Faults at 575/600 V according to UL usable for Standard Faults at 575/600 V at inside-delta circuit according to UL usable for Standard Faults at 575/600 V at inside-delta circuit according to UL of the fuse usable for Standard Faults up to 575/600 V	Yes Yes Yes Yes Yes Siemens type: 3VA53, max. 400 A or 3VA54, max. 600 A; lq = 18 kA Siemens type: 3VA53, max. 400 A or 3VA54, max. 600 A; lq max = 65 kA Siemens type: 3VA54, max. 600 A; lq = 18 kA Siemens type: 3VA54, max. 600 A; lq max = 65 kA Siemens type: 3VA54, max. 600 A; lq max = 65 kA Siemens type: 3VA54, max. 600 A; lq = 18 kA Siemens type: 3VA54, max. 600 A; lq = 18 kA
communication module is supported PROFINET standard EtherNet/IP Modbus RTU Modbus TCP PROFIBUS UL/CSA ratings manufacturer's article number of circuit breaker usable for Standard Faults at 460/480 V according to UL usable for High Faults at 460/480 V according to UL usable for Standard Faults at 460/480 V at inside-delta circuit according to UL usable for High Faults at 460/480 V at inside-delta circuit according to UL usable for Standard Faults at 575/600 V according to UL usable for Standard Faults at 575/600 V at inside-delta circuit according to UL usable for Standard Faults up to 575/600 V according to UL usable for Standard Faults up to 575/600 V according to UL usable for Standard Faults up to 575/600 V according to UL usable for Standard Faults up to 575/600 V according to UL usable for High Faults up to 575/600 V	Yes Yes Yes Yes Yes Yes Siemens type: 3VA53, max. 400 A or 3VA54, max. 600 A; Iq = 18 kA Siemens type: 3VA53, max. 400 A or 3VA54, max. 600 A; Iq max = 65 kA Siemens type: 3VA54, max. 600 A; Iq = 18 kA Siemens type: 3VA54, max. 600 A; Iq max = 65 kA Siemens type: 3VA54, max. 600 A; Iq max = 65 kA Siemens type: 3VA54, max. 400 A or 3VA54, max. 600 A; Iq = 18 kA Siemens type: 3VA54, max. 600 A; Iq = 18 kA
communication module is supported PROFINET standard EtherNet/IP Modbus RTU Modbus TCP PROFIBUS UL/CSA ratings manufacturer's article number of circuit breaker usable for Standard Faults at 460/480 V according to UL usable for High Faults at 460/480 V according to UL usable for Standard Faults at 460/480 V at inside-delta circuit according to UL usable for High Faults at 460/480 V at inside-delta circuit according to UL usable for Standard Faults at 575/600 V according to UL usable for Standard Faults at 575/600 V at inside-delta circuit according to UL usable for Standard Faults up to 575/600 V according to UL usable for Standard Faults up to 575/600 V according to UL usable for Standard Faults up to 575/600 V according to UL usable for High Faults up to 575/600 V according to UL usable for High Faults up to 575/600 V according to UL usable for Standard Faults at inside-delta	Yes Yes Yes Yes Yes Siemens type: 3VA53, max. 400 A or 3VA54, max. 600 A; Iq = 18 kA Siemens type: 3VA53, max. 400 A or 3VA54, max. 600 A; Iq max = 65 kA Siemens type: 3VA54, max. 600 A; Iq = 18 kA Siemens type: 3VA54, max. 600 A; Iq max = 65 kA Siemens type: 3VA54, max. 600 A; Iq max = 65 kA Siemens type: 3VA53, max. 400 A or 3VA54, max. 600 A; Iq = 18 kA Siemens type: 3VA54, max. 600 A; Iq = 18 kA Type: Class J / L, max. 800 A; Iq = 18 kA Type: Class J / L, max. 800 A; Iq = 100 kA
communication module is supported PROFINET standard EtherNet/IP Modbus RTU Modbus TCP PROFIBUS UL/CSA ratings manufacturer's article number of circuit breaker usable for Standard Faults at 460/480 V according to UL usable for High Faults at 460/480 V according to UL usable for Standard Faults at 460/480 V at inside-delta circuit according to UL usable for High Faults at 460/480 V at inside-delta circuit according to UL usable for Standard Faults at 575/600 V according to UL usable for Standard Faults at 575/600 V according to UL usable for Standard Faults at 575/600 V at inside-delta circuit according to UL of the fuse usable for Standard Faults up to 575/600 V according to UL usable for High Faults up to 575/600 V according to UL usable for Standard Faults at inside-delta circuit up to 575/600 V according to UL usable for Standard Faults at inside-delta circuit up to 575/600 V according to UL usable for High Faults at inside-delta circuit up	Yes Yes Yes Yes Yes Yes Siemens type: 3VA53, max. 400 A or 3VA54, max. 600 A; Iq = 18 kA Siemens type: 3VA53, max. 400 A or 3VA54, max. 600 A; Iq max = 65 kA Siemens type: 3VA54, max. 600 A; Iq = 18 kA Siemens type: 3VA54, max. 600 A; Iq max = 65 kA Siemens type: 3VA54, max. 600 A; Iq max = 65 kA Siemens type: 3VA53, max. 400 A or 3VA54, max. 600 A; Iq = 18 kA Siemens type: 3VA54, max. 600 A; Iq = 18 kA Type: Class J / L, max. 800 A; Iq = 18 kA Type: Class J / L, max. 800 A; Iq = 100 kA Type: Class J / L, max. 800 A; Iq = 18 kA
communication module is supported PROFINET standard EtherNet/IP Modbus RTU Modbus TCP PROFIBUS UL/CSA ratings manufacturer's article number of circuit breaker usable for Standard Faults at 460/480 V according to UL usable for High Faults at 460/480 V according to UL usable for Standard Faults at 460/480 V at inside-delta circuit according to UL usable for High Faults at 460/480 V at inside-delta circuit according to UL usable for High Faults at 460/480 V at inside-delta circuit according to UL usable for Standard Faults at 575/600 V according to UL usable for Standard Faults at 575/600 V at inside-delta circuit according to UL of the fuse usable for Standard Faults up to 575/600 V according to UL usable for High Faults up to 575/600 V according to UL usable for Standard Faults at inside-delta circuit up to 575/600 V according to UL usable for High Faults at inside-delta circuit up to 575/600 V according to UL	Yes Yes Yes Yes Yes Yes Siemens type: 3VA53, max. 400 A or 3VA54, max. 600 A; Iq = 18 kA Siemens type: 3VA53, max. 400 A or 3VA54, max. 600 A; Iq max = 65 kA Siemens type: 3VA54, max. 600 A; Iq = 18 kA Siemens type: 3VA54, max. 600 A; Iq max = 65 kA Siemens type: 3VA54, max. 600 A; Iq max = 65 kA Siemens type: 3VA53, max. 400 A or 3VA54, max. 600 A; Iq = 18 kA Siemens type: 3VA54, max. 600 A; Iq = 18 kA Type: Class J / L, max. 800 A; Iq = 18 kA Type: Class J / L, max. 800 A; Iq = 100 kA Type: Class J / L, max. 800 A; Iq = 18 kA

• at 460/480 V at 50 °C rated value

at 200/208 V at inside-delta circuit at 50 °C rated

• at 220/230 V at inside-delta circuit at 50 °C rated value

 \bullet at 460/480 V at inside-delta circuit at 50 $^{\circ}\text{C}$ rated value

contact rating of auxiliary contacts according to UL

150 hp 125 hp

150 hp

300 hp

R300-B300

Safety related data

protection class IP on the front according to IEC 60529

touch protection on the front according to IEC 60529 electromagnetic compatibility

IP00; IP20 with cover

finger-safe, for vertical contact from the front with cover

in accordance with IEC 60947-4-2

Certificates/ approvals

General Product Approval

EMC





Confirmation







Declaration of Conformity

Test Certificates

Marine / Shipping





Type Test Certificates/Test Report







Marine / Shipping

other



Confirmation

Further information

Information- and Downloadcenter (Catalogs, Brochures,...)

https://www.siemens.com/ic10

Industry Mall (Online ordering system)

https://mall.industry.siemens.com/mall/en/en/Catalog/product?mlfb=3RW5244-2TC04

Cax online generator

 $\underline{http://support.automation.siemens.com/WW/CAXorder/default.aspx?lang=en\&mlfb=3RW5244-2TC04}$

Service&Support (Manuals, Certificates, Characteristics, FAQs,...)

https://support.industry.siemens.com/cs/ww/en/ps/3RW5244-2TC04

Image database (product images, 2D dimension drawings, 3D models, device circuit diagrams, EPLAN macros, ...)

http://www.automation.siemens.com/bilddb/cax_de.aspx?mlfb=3RW5244-2TC04&lang=en

Characteristic: Tripping characteristics, I^2t , Let-through current

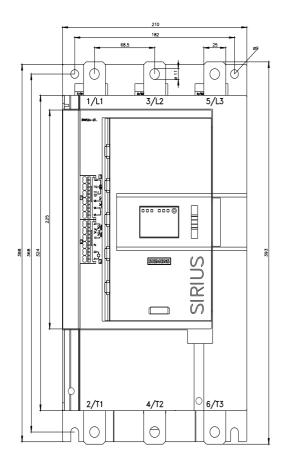
https://support.industry.siemens.com/cs/ww/en/ps/3RW5244-2TC04/char

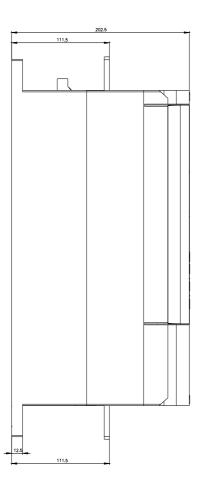
Characteristic: Installation altitude

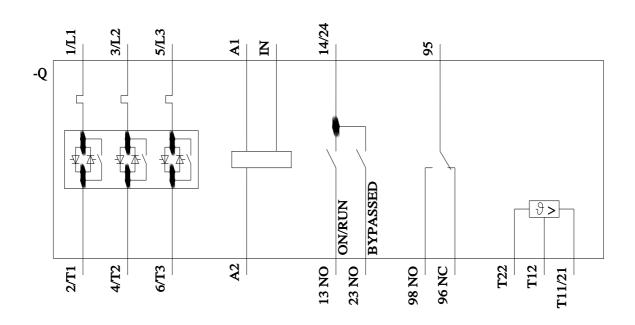
 $\underline{\text{http://www.automation.siemens.com/bilddb/index.aspx?view=Search\&mlfb=3RW5244-2TC04\&objecttype=14\&gridview=view1}$

Simulation Tool for Soft Starters (STS)

https://support.industry.siemens.com/cs/ww/en/view/101494917







last modified: 4/10/2022 🖸