SIEMENS

Data sheet 3RW5246-6TC15



SIRIUS soft starter 200-600 V 370 A, 110-250 V AC Screw terminals Thermistor input

product brand name product category product designation product type designation manufacturer's article number

- of standard HMI module usable
- of high feature HMI module usable
- of communication module PROFINET standard usable
- of communication module PROFIBUS usable
- of communication module Modbus TCP usable
- of communication module Modbus RTU usable
- of communication module Ethernet/IP
- of circuit breaker usable at 400 V
- of circuit breaker usable at 500 V
- of circuit breaker usable at 400 V at inside-delta circuit
- of circuit breaker usable at 500 V at inside-delta circuit
- of the gG fuse usable up to 690 V
- of the gG fuse usable at inside-delta circuit up to 500 V
- \bullet of full range R fuse link for semiconductor protection usable up to 690 V
- of back-up R fuse link for semiconductor protection usable up to 690 V

SIRIUS

Hybrid switching devices

Soft starter

3RW52

3RW5980-0HS00

3RW5980-0HF00

3RW5980-0CS00

3RW5980-0CP00

3RW5980-0CT00

3RW5980-0CR00

3RW5980-0CE00

3VA2440-7MN32-0AA0; Type of coordination 1, Iq = 65 kA, CLASS 10

3VA2440-7MN32-0AA0; Type of coordination 1, Iq = 65 kA, CLASS 10

3VA2580-6HN32-0AA0; Type of coordination 1, Iq = 65 kA, CLASS 10

3VA2580-6HN32-0AA0; Type of coordination 1, Iq = 65 kA, CLASS 10

2x3NA3365-6; Type of coordination 1, Iq = 65 kA

2x3NA3365-6; Type of coordination 1, Iq = 65 kA

3NE1334-2; Type of coordination 2, Iq = 65 kA

3NE3336; Type of coordination 2, Iq = 65 kA

General technical data

starting voltage [%] stopping voltage [%] start-up ramp time of soft starter current limiting value [%] adjustable certificate of suitability

- CE marking
- UL approval
- CSA approval

product component

- HMI-High Feature
- is supported HMI-Standard
- is supported HMI-High Feature

product feature integrated bypass contact system number of controlled phases

trip class

buffering time in the event of power failure

30 ... 100 %

50 %; non-adjustable

0 ... 20 s

130 ... 700 %

Yes

Yes

Yes

No

Yes

Yes

Yes

3

CLASS 10A (default) / 10E / 20E; acc. to IEC 60947-4-2

 for main current circuit 	100 ms
 for control circuit 	100 ms
insulation voltage rated value	600 V
degree of pollution	3, acc. to IEC 60947-4-2
impulse voltage rated value	6 kV
blocking voltage of the thyristor maximum	1 600 V
service factor	1
surge voltage resistance rated value	6 kV
maximum permissible voltage for safe isolation	
 between main and auxiliary circuit 	600 V
shock resistance	15 g / 11 ms, from 12 g / 11 ms with potential contact lifting
vibration resistance	15 mm to 6 Hz; 2g to 500 Hz
utilization category according to IEC 60947-4-2	AC 53a
reference code according to IEC 81346-2	Q
Substance Prohibitance (Date)	02/15/2018
product function	
ramp-up (soft starting)	Yes
ramp-down (soft stop)	Yes
Soft Torque	Yes
 adjustable current limitation 	Yes
 pump ramp down 	Yes
 intrinsic device protection 	Yes
motor overload protection	Yes; Full motor protection (thermistor motor protection and electronic motor overload protection)
 evaluation of thermistor motor protection 	Yes; Type A PTC or Klixon / Thermoclick
inside-delta circuit	Yes
auto-RESET	Yes
manual RESET	Yes
remote reset	Yes; By turning off the control supply voltage
 communication function 	Yes
 operating measured value display 	Yes; Only in conjunction with special accessories
error logbook	Yes; Only in conjunction with special accessories
 via software parameterizable 	No
The contract parameter Labor	
via software configurable	Yes
	Yes Yes; in connection with the PROFINET Standard communication module
• via software configurable	Yes Yes; in connection with the PROFINET Standard communication
via software configurablePROFlenergy	Yes Yes; in connection with the PROFINET Standard communication module
 via software configurable PROFlenergy firmware update removable terminal for control circuit torque control 	Yes Yes; in connection with the PROFINET Standard communication module Yes Yes No
 via software configurable PROFlenergy firmware update removable terminal for control circuit torque control analog output 	Yes Yes; in connection with the PROFINET Standard communication module Yes Yes
 via software configurable PROFlenergy firmware update removable terminal for control circuit torque control 	Yes Yes; in connection with the PROFINET Standard communication module Yes Yes No
 via software configurable PROFlenergy firmware update removable terminal for control circuit torque control analog output 	Yes Yes; in connection with the PROFINET Standard communication module Yes Yes No
 via software configurable PROFlenergy firmware update removable terminal for control circuit torque control analog output Power Electronics	Yes Yes; in connection with the PROFINET Standard communication module Yes Yes No
 via software configurable PROFlenergy firmware update removable terminal for control circuit torque control analog output Power Electronics operational current 	Yes Yes; in connection with the PROFINET Standard communication module Yes Yes No No
 via software configurable PROFlenergy firmware update removable terminal for control circuit torque control analog output Power Electronics operational current at 40 °C rated value 	Yes Yes; in connection with the PROFINET Standard communication module Yes Yes No No
 via software configurable PROFlenergy firmware update removable terminal for control circuit torque control analog output Power Electronics operational current at 40 °C rated value at 50 °C rated value 	Yes Yes; in connection with the PROFINET Standard communication module Yes Yes No No No 370 A 328 A
 via software configurable PROFlenergy firmware update removable terminal for control circuit torque control analog output Power Electronics operational current at 40 °C rated value at 50 °C rated value at 60 °C rated value 	Yes Yes; in connection with the PROFINET Standard communication module Yes Yes No No No 370 A 328 A
 via software configurable PROFlenergy firmware update removable terminal for control circuit torque control analog output Power Electronics operational current at 40 °C rated value at 50 °C rated value at 60 °C rated value operational current at inside-delta circuit 	Yes; in connection with the PROFINET Standard communication module Yes Yes No No No 370 A 328 A 300 A
 via software configurable PROFlenergy firmware update removable terminal for control circuit torque control analog output Power Electronics operational current at 40 °C rated value at 50 °C rated value at 60 °C rated value operational current at inside-delta circuit at 40 °C rated value 	Yes; in connection with the PROFINET Standard communication module Yes Yes No No No 370 A 328 A 300 A 641 A
via software configurable PROFlenergy firmware update removable terminal for control circuit torque control analog output Power Electronics operational current at 40 °C rated value at 50 °C rated value operational current at inside-delta circuit at 40 °C rated value operational current at inside-delta circuit at 40 °C rated value operational current at inside-delta circuit at 40 °C rated value operational current at inside-delta circuit at 50 °C rated value	Yes Yes; in connection with the PROFINET Standard communication module Yes Yes No No No 370 A 328 A 300 A 641 A 568 A
via software configurable PROFlenergy firmware update removable terminal for control circuit torque control analog output Power Electronics operational current at 40 °C rated value at 50 °C rated value operational current at inside-delta circuit at 40 °C rated value or at 40 °C rated value or at 50 °C rated value or at 60 °C rated value at 60 °C rated value or at 60 °C rated value	Yes Yes; in connection with the PROFINET Standard communication module Yes Yes No No No 370 A 328 A 300 A 641 A 568 A
via software configurable PROFlenergy firmware update removable terminal for control circuit torque control analog output Power Electronics operational current at 40 °C rated value at 50 °C rated value at 60 °C rated value operational current at inside-delta circuit at 40 °C rated value at 50 °C rated value operational current at inside-delta circuit at 40 °C rated value at 50 °C rated value operating voltage	Yes; in connection with the PROFINET Standard communication module Yes Yes No No A 370 A 328 A 300 A 641 A 568 A 519 A
via software configurable PROFlenergy firmware update removable terminal for control circuit torque control analog output Power Electronics operational current at 40 °C rated value at 50 °C rated value operational current at inside-delta circuit at 40 °C rated value operational current at inside-delta circuit at 40 °C rated value operational current at inside-delta circuit at 40 °C rated value at 50 °C rated value at 60 °C rated value at 60 °C rated value operating voltage rated value operating voltage rated value operating voltage operating voltage	Yes; in connection with the PROFINET Standard communication module Yes Yes No No No 370 A 328 A 300 A 641 A 568 A 519 A 200 600 V
via software configurable PROFlenergy firmware update removable terminal for control circuit torque control analog output Power Electronics operational current at 40 °C rated value at 50 °C rated value at 60 °C rated value operational current at inside-delta circuit at 40 °C rated value operational current at inside-delta circuit at 40 °C rated value at 50 °C rated value at 50 °C rated value at 60 °C rated value at inside-delta circuit rated value at inside-delta circuit rated value	Yes; in connection with the PROFINET Standard communication module Yes Yes No No No 370 A 328 A 300 A 641 A 568 A 519 A 200 600 V 200 600 V
via software configurable PROFlenergy firmware update removable terminal for control circuit torque control analog output Power Electronics operational current at 40 °C rated value at 50 °C rated value at 60 °C rated value operational current at inside-delta circuit at 40 °C rated value operational current at inside-delta circuit at 40 °C rated value at 50 °C rated value at 60 °C rated value at 60 °C rated value at 60 °C rated value operating voltage rated value operating voltage relative negative tolerance of the operating voltage at inside-delta circuit	Yes Yes; in connection with the PROFINET Standard communication module Yes Yes No No No 370 A 328 A 300 A 641 A 568 A 519 A 200 600 V 200 600 V -15 % 10 % -15 %
via software configurable PROFlenergy firmware update removable terminal for control circuit torque control analog output Power Electronics operational current at 40 °C rated value at 50 °C rated value at 60 °C rated value operational current at inside-delta circuit at 40 °C rated value at 50 °C rated value at 60 °C rated value rated value at inside-delta circuit rated value relative negative tolerance of the operating voltage relative positive tolerance of the operating voltage relative negative tolerance of the operating voltage at inside-delta circuit relative positive tolerance of the operating voltage at inside-delta circuit	Yes; in connection with the PROFINET Standard communication module Yes Yes No No No 370 A 328 A 300 A 641 A 568 A 519 A 200 600 V 200 600 V -15 % 10 %
via software configurable PROFlenergy firmware update removable terminal for control circuit torque control analog output Power Electronics operational current at 40 °C rated value at 50 °C rated value at 60 °C rated value operational current at inside-delta circuit at 40 °C rated value at 50 °C rated value operational current at inside-delta circuit at 40 °C rated value at 50 °C rated value at 60 °C rated value at inside-delta circuit rated value relative negative tolerance of the operating voltage relative negative tolerance of the operating voltage relative negative tolerance of the operating voltage relative positive tolerance of the operating voltage at inside-delta circuit relative positive tolerance of the operating voltage at inside-delta circuit operating power for 3-phase motors	Yes; in connection with the PROFINET Standard communication module Yes Yes No No No 370 A 328 A 300 A 641 A 568 A 519 A 200 600 V 200 600 V -15 % 10 % -15 %
via software configurable PROFlenergy firmware update removable terminal for control circuit torque control analog output Power Electronics operational current at 40 °C rated value at 50 °C rated value at 60 °C rated value operational current at inside-delta circuit at 40 °C rated value operational current at inside-delta circuit at 40 °C rated value operating voltage at 60 °C rated value at 60 °C rated value at inside-delta circuit rated value relative negative tolerance of the operating voltage relative positive tolerance of the operating voltage relative negative tolerance of the operating voltage relative positive tolerance of the operating voltage at inside-delta circuit relative positive tolerance of the operating voltage at inside-delta circuit operating power for 3-phase motors at 230 V at 40 °C rated value	Yes Yes; in connection with the PROFINET Standard communication module Yes Yes No No No 370 A 328 A 300 A 641 A 568 A 519 A 200 600 V 200 600 V -15 % 10 % -15 %
via software configurable PROFlenergy firmware update removable terminal for control circuit torque control analog output Power Electronics operational current at 40 °C rated value at 50 °C rated value at 60 °C rated value operational current at inside-delta circuit at 40 °C rated value operational current at inside-delta circuit at 40 °C rated value operational current at inside-delta circuit at 40 °C rated value at 50 °C rated value at 60 °C rated value operating voltage at inside-delta circuit rated value relative negative tolerance of the operating voltage relative negative tolerance of the operating voltage relative positive tolerance of the operating voltage relative positive tolerance of the operating voltage at inside-delta circuit relative positive tolerance of the operating voltage at inside-delta circuit operating power for 3-phase motors at 230 V at 40 °C rated value at 230 V at inside-delta circuit at 40 °C rated value	Yes; in connection with the PROFINET Standard communication module Yes Yes No No No 370 A 328 A 300 A 641 A 568 A 519 A 200 600 V 200 600 V -15 % 10 % -15 % 10 %
via software configurable PROFlenergy firmware update removable terminal for control circuit torque control analog output Power Electronics operational current at 40 °C rated value at 50 °C rated value at 60 °C rated value at 60 °C rated value operational current at inside-delta circuit at 40 °C rated value operational current at inside-delta circuit at 40 °C rated value at 50 °C rated value at 60 °C rated value at inside-delta circuit rated value relative negative tolerance of the operating voltage relative positive tolerance of the operating voltage at inside-delta circuit relative positive tolerance of the operating voltage at inside-delta circuit operating power for 3-phase motors at 230 V at 40 °C rated value at 230 V at inside-delta circuit at 40 °C rated value at 400 V at 40 °C rated value	Yes; in connection with the PROFINET Standard communication module Yes Yes No No No 370 A 328 A 300 A 641 A 568 A 519 A 200 600 V 200 600 V -15 % 10 % -15 % 10 % 110 kW 200 kW 200 kW
via software configurable PROFlenergy firmware update removable terminal for control circuit torque control analog output Power Electronics operational current at 40 °C rated value at 50 °C rated value at 60 °C rated value at 60 °C rated value operational current at inside-delta circuit at 40 °C rated value at 50 °C rated value at 60 °C rated value at 60 °C rated value at 60 °C rated value at inside-delta circuit rated value relative negative tolerance of the operating voltage relative negative tolerance of the operating voltage relative negative tolerance of the operating voltage relative positive tolerance of the operating voltage at inside-delta circuit relative positive tolerance of the operating voltage at inside-delta circuit operating power for 3-phase motors at 230 V at 40 °C rated value at 230 V at inside-delta circuit at 40 °C rated value at 230 V at inside-delta circuit at 40 °C rated value	Yes; in connection with the PROFINET Standard communication module Yes Yes No No No 370 A 328 A 300 A 641 A 568 A 519 A 200 600 V 200 600 V -15 % 10 % -15 % 10 %

• at 500 V at inside-delta circuit at 40 °C rated value	450 kW
Operating frequency 1 rated value	50 Hz
Operating frequency 2 rated value	60 Hz
relative negative tolerance of the operating frequency	-10 %
relative positive tolerance of the operating frequency	10 %
adjustable motor current	
 at rotary coding switch on switch position 1 	160 A
at rotary coding switch on switch position 2	174 A
 at rotary coding switch on switch position 3 	188 A
at rotary coding switch on switch position 4	202 A
at rotary coding switch on switch position 5	216 A
 at rotary coding switch on switch position 6 	230 A
 at rotary coding switch on switch position 7 	244 A
at rotary coding switch on switch position 8	258 A
 at rotary coding switch on switch position 9 	272 A
at rotary coding switch on switch position 10	286 A
 at rotary coding switch on switch position 11 	300 A
 at rotary coding switch on switch position 12 	314 A
 at rotary coding switch on switch position 13 	328 A
 at rotary coding switch on switch position 14 	342 A
 at rotary coding switch on switch position 15 	356 A
 at rotary coding switch on switch position 16 	370 A
• minimum	160 A
adjustable motor current	
 for inside-delta circuit at rotary coding switch on switch position 1 	277 A
 for inside-delta circuit at rotary coding switch on switch position 2 	301 A
 for inside-delta circuit at rotary coding switch on switch position 3 	326 A
 for inside-delta circuit at rotary coding switch on switch position 4 	350 A
 for inside-delta circuit at rotary coding switch on switch position 5 	374 A
 for inside-delta circuit at rotary coding switch on switch position 6 	398 A
 for inside-delta circuit at rotary coding switch on switch position 7 	423 A
 for inside-delta circuit at rotary coding switch on switch position 8 	447 A
 for inside-delta circuit at rotary coding switch on switch position 9 	471 A
 for inside-delta circuit at rotary coding switch on switch position 10 	495 A
 for inside-delta circuit at rotary coding switch on switch position 11 	520 A
 for inside-delta circuit at rotary coding switch on switch position 12 	544 A
for inside-delta circuit at rotary coding switch on switch position 13 for inside delta circuit at rotary coding switch on	568 A
for inside-delta circuit at rotary coding switch on switch position 14 for inside delta circuit at rotary coding switch on switch on the circuit at rotary coding switch at	592 A
for inside-delta circuit at rotary coding switch on switch position 15 for inside delta circuit at rotary coding switch on the circuit at rotary coding switch	617 A
for inside-delta circuit at rotary coding switch on switch position 16 a et inside delta circuit minimum	641 A
at inside-delta circuit minimum minimum load [9/1]	277 A
minimum load [%] power loss [W] for rated value of the current at AC	15 %; Relative to smallest settable le
at 40 °C after startup	123 W
• at 50 °C after startup	110 W
at 60 °C after startup	102 W
power loss [W] at AC at current limitation 350 %	
• at 40 °C during startup	5 575 W
at 50 °C during startup	4 706 W
at 60 °C during startup	4 157 W
Control circuit/ Control	

type of voltage of the control supply voltage	AC
control supply voltage at AC	
• at 50 Hz	110 250 V
• at 60 Hz	110 250 V
relative negative tolerance of the control supply voltage at AC at 50 Hz	-15 %
relative positive tolerance of the control supply voltage at AC at 50 Hz	10 %
relative negative tolerance of the control supply voltage at AC at 60 Hz	-15 %
relative positive tolerance of the control supply voltage at AC at 60 Hz	10 %
control supply voltage frequency	50 60 Hz
relative negative tolerance of the control supply voltage frequency	-10 %
relative positive tolerance of the control supply voltage frequency	10 %
control supply current in standby mode rated value	30 mA
holding current in bypass operation rated value	100 mA
inrush current peak at application of control supply voltage maximum	12.2 A
duration of inrush current peak at application of control supply voltage	2.2 ms
design of the overvoltage protection	Varistor
design of short-circuit protection for control circuit	4 A gG fuse (Icu=1 kA), 6 A quick-acting fuse (Icu=1 kA), C1 miniature
	circuit breaker (Icu= 600 A), C6 miniature circuit breaker (Icu= 300 A); Is not part of scope of supply
Inputs/ Outputs	
number of digital inputs	1
number of digital outputs	3
 not parameterizable 	2
digital output version	2 normally-open contacts (NO) / 1 changeover contact (CO)
number of analog outputs	0
switching capacity current of the relay outputs	
 at AC-15 at 250 V rated value 	3 A
 at DC-13 at 24 V rated value 	1 A
Installation/ mounting/ dimensions	
mounting position	with vertical mounting surface +/-90° rotatable, with vertical mounting
	surface +/- 22.5° tiltable to the front and back
fastening method	screw fixing
height	393 mm
width	210 mm
depth	203 mm
required spacing with side-by-side mounting	
forwards	10 mm
backwards	0 mm
• upwards	100 mm
downwards	75 mm
at the side	5 mm
weight without packaging	9.9 kg
Connections/ Terminals	
type of electrical connection	
for main current circuit	busbar connection
• for control circuit	screw-type terminals
width of connection bar maximum	45 mm
wire length for thermistor connection	
 with conductor cross-section = 0.5 mm² maximum 	50 m
 with conductor cross-section = 1.5 mm² maximum 	150 m
 with conductor cross-section = 2.5 mm² maximum 	250 m
type of connectable conductor cross-sections	
 for DIN cable lug for main contacts stranded 	2x (50 240 mm²)
 for DIN cable lug for main contacts finely stranded 	2x (70 240 mm²)
type of connectable conductor cross-sections	
for control circuit solid	1x (0.5 4.0 mm²), 2x (0.5 2.5 mm²)
 for control circuit finely stranded with core end 	1x (0.5 2.5 mm²), 2x (0.5 1.5 mm²)

processing	
 at AWG cables for control circuit solid 	1x (20 12), 2x (20 14)
wire length	
 between soft starter and motor maximum 	800 m
 at the digital inputs at AC maximum 	100 m
tightening torque	
 for main contacts with screw-type terminals 	14 24 N·m
 for auxiliary and control contacts with screw-type 	0.8 1.2 N·m
terminals	
tightening torque [lbf·in]	
 for main contacts with screw-type terminals 	124 210 lbf·in
 for auxiliary and control contacts with screw-type 	7 10.3 lbf·in
terminals	
Ambient conditions	
installation altitude at height above sea level maximum	5 000 m; Derating as of 1000 m, see catalog
ambient temperature	
during operation	-25 +60 °C; Please observe derating at temperatures of 40 °C or
	above
 during storage and transport 	-40 +80 °C
environmental category	
 during operation according to IEC 60721 	3K6 (no ice formation, only occasional condensation), 3C3 (no salt
	mist), 3S2 (sand must not get into the devices), 3M6
 during storage according to IEC 60721 	1K6 (only occasional condensation), 1C2 (no salt mist), 1S2 (sand must
	not get inside the devices), 1M4
 during transport according to IEC 60721 	2K2, 2C1, 2S1, 2M2 (max. fall height 0.3 m)
EMC emitted interference	acc. to IEC 60947-4-2: Class A
Communication/ Protocol	
communication module is supported	
PROFINET standard	Yes
EtherNet/IP	Yes
Modbus RTU	Yes
Modbus TCP	Yes
PROFIBUS	Yes
UL/CSA ratings	100
manufacturer's article number	
• of the fuse	
 usable for Standard Faults up to 575/600 V according to UL 	Type: Class J / L, max. 1200 A; Iq = 18 kA
— usable for High Faults up to 575/600 V	Type: Class J / L, max. 1200 A; Iq = 100 kA
according to UL	Type. 01835 5 7 E, 1118X. 1200 A, 14 - 100 KA
usable for Standard Faults at inside-delta	T 01 1/1 4000 A 1 401 A
	Type: Class J / L. max. 1200 A: Id = 18 kA
circuit up to 575/600 V according to UL	Type: Class J / L, max. 1200 A; Iq = 18 kA
usable for High Faults at inside-delta circuit up	Type: Class J / L, max. 1200 A; Iq = 18 kA Type: Class J / L, max. 1200 A; Iq = 100 kA
·	
usable for High Faults at inside-delta circuit up	
 usable for High Faults at inside-delta circuit up to 575/600 V according to UL 	
usable for High Faults at inside-delta circuit up to 575/600 V according to UL operating power [hp] for 3-phase motors	Type: Class J / L, max. 1200 A; Iq = 100 kA
— usable for High Faults at inside-delta circuit up to 575/600 V according to UL operating power [hp] for 3-phase motors • at 200/208 V at 50 °C rated value • at 220/230 V at 50 °C rated value	Type: Class J / L, max. 1200 A; Iq = 100 kA 100 hp 125 hp
— usable for High Faults at inside-delta circuit up to 575/600 V according to UL operating power [hp] for 3-phase motors • at 200/208 V at 50 °C rated value • at 220/230 V at 50 °C rated value • at 460/480 V at 50 °C rated value	Type: Class J / L, max. 1200 A; Iq = 100 kA 100 hp 125 hp 250 hp
— usable for High Faults at inside-delta circuit up to 575/600 V according to UL operating power [hp] for 3-phase motors • at 200/208 V at 50 °C rated value • at 220/230 V at 50 °C rated value • at 460/480 V at 50 °C rated value • at 575/600 V at 50 °C rated value	Type: Class J / L, max. 1200 A; Iq = 100 kA 100 hp 125 hp 250 hp 300 hp
— usable for High Faults at inside-delta circuit up to 575/600 V according to UL operating power [hp] for 3-phase motors • at 200/208 V at 50 °C rated value • at 220/230 V at 50 °C rated value • at 460/480 V at 50 °C rated value • at 575/600 V at 50 °C rated value • at 200/208 V at inside-delta circuit at 50 °C rated	Type: Class J / L, max. 1200 A; Iq = 100 kA 100 hp 125 hp 250 hp
— usable for High Faults at inside-delta circuit up to 575/600 V according to UL operating power [hp] for 3-phase motors • at 200/208 V at 50 °C rated value • at 220/230 V at 50 °C rated value • at 460/480 V at 50 °C rated value • at 575/600 V at 50 °C rated value • at 200/208 V at inside-delta circuit at 50 °C rated value	Type: Class J / L, max. 1200 A; Iq = 100 kA 100 hp 125 hp 250 hp 300 hp 200 hp
— usable for High Faults at inside-delta circuit up to 575/600 V according to UL operating power [hp] for 3-phase motors • at 200/208 V at 50 °C rated value • at 220/230 V at 50 °C rated value • at 460/480 V at 50 °C rated value • at 575/600 V at 50 °C rated value • at 200/208 V at inside-delta circuit at 50 °C rated	Type: Class J / L, max. 1200 A; Iq = 100 kA 100 hp 125 hp 250 hp 300 hp
— usable for High Faults at inside-delta circuit up to 575/600 V according to UL operating power [hp] for 3-phase motors • at 200/208 V at 50 °C rated value • at 220/230 V at 50 °C rated value • at 460/480 V at 50 °C rated value • at 575/600 V at 50 °C rated value • at 200/208 V at inside-delta circuit at 50 °C rated value • at 220/230 V at inside-delta circuit at 50 °C rated value • at 220/230 V at inside-delta circuit at 50 °C rated	Type: Class J / L, max. 1200 A; Iq = 100 kA 100 hp 125 hp 250 hp 300 hp 200 hp
— usable for High Faults at inside-delta circuit up to 575/600 V according to UL operating power [hp] for 3-phase motors • at 200/208 V at 50 °C rated value • at 220/230 V at 50 °C rated value • at 460/480 V at 50 °C rated value • at 575/600 V at 50 °C rated value • at 200/208 V at inside-delta circuit at 50 °C rated value • at 220/230 V at inside-delta circuit at 50 °C rated value • at 220/230 V at inside-delta circuit at 50 °C rated value	Type: Class J / L, max. 1200 A; Iq = 100 kA 100 hp 125 hp 250 hp 300 hp 200 hp
— usable for High Faults at inside-delta circuit up to 575/600 V according to UL operating power [hp] for 3-phase motors • at 200/208 V at 50 °C rated value • at 220/230 V at 50 °C rated value • at 460/480 V at 50 °C rated value • at 575/600 V at 50 °C rated value • at 200/208 V at inside-delta circuit at 50 °C rated value • at 220/230 V at inside-delta circuit at 50 °C rated value • at 460/480 V at inside-delta circuit at 50 °C rated value • at 460/480 V at inside-delta circuit at 50 °C rated	Type: Class J / L, max. 1200 A; Iq = 100 kA 100 hp 125 hp 250 hp 300 hp 200 hp
— usable for High Faults at inside-delta circuit up to 575/600 V according to UL operating power [hp] for 3-phase motors • at 200/208 V at 50 °C rated value • at 220/230 V at 50 °C rated value • at 460/480 V at 50 °C rated value • at 575/600 V at 50 °C rated value • at 200/208 V at inside-delta circuit at 50 °C rated value • at 220/230 V at inside-delta circuit at 50 °C rated value • at 460/480 V at inside-delta circuit at 50 °C rated value • at 460/480 V at inside-delta circuit at 50 °C rated value	Type: Class J / L, max. 1200 A; Iq = 100 kA 100 hp 125 hp 250 hp 300 hp 200 hp 450 hp
— usable for High Faults at inside-delta circuit up to 575/600 V according to UL operating power [hp] for 3-phase motors • at 200/208 V at 50 °C rated value • at 220/230 V at 50 °C rated value • at 460/480 V at 50 °C rated value • at 575/600 V at 50 °C rated value • at 200/208 V at inside-delta circuit at 50 °C rated value • at 220/230 V at inside-delta circuit at 50 °C rated value • at 460/480 V at inside-delta circuit at 50 °C rated value • at 460/480 V at inside-delta circuit at 50 °C rated value • at 575/600 V at inside-delta circuit at 50 °C rated value • at 575/600 V at inside-delta circuit at 50 °C rated value	Type: Class J / L, max. 1200 A; Iq = 100 kA 100 hp 125 hp 250 hp 300 hp 200 hp 450 hp
— usable for High Faults at inside-delta circuit up to 575/600 V according to UL operating power [hp] for 3-phase motors • at 200/208 V at 50 °C rated value • at 220/230 V at 50 °C rated value • at 460/480 V at 50 °C rated value • at 575/600 V at 50 °C rated value • at 200/208 V at inside-delta circuit at 50 °C rated value • at 220/230 V at inside-delta circuit at 50 °C rated value • at 460/480 V at inside-delta circuit at 50 °C rated value • at 460/480 V at inside-delta circuit at 50 °C rated value • at 575/600 V at inside-delta circuit at 50 °C rated value • at 575/600 V at inside-delta circuit at 50 °C rated value contact rating of auxiliary contacts according to UL	Type: Class J / L, max. 1200 A; Iq = 100 kA 100 hp 125 hp 250 hp 300 hp 200 hp 450 hp 600 hp
— usable for High Faults at inside-delta circuit up to 575/600 V according to UL operating power [hp] for 3-phase motors • at 200/208 V at 50 °C rated value • at 220/230 V at 50 °C rated value • at 460/480 V at 50 °C rated value • at 575/600 V at 50 °C rated value • at 200/208 V at inside-delta circuit at 50 °C rated value • at 220/230 V at inside-delta circuit at 50 °C rated value • at 460/480 V at inside-delta circuit at 50 °C rated value • at 460/480 V at inside-delta circuit at 50 °C rated value • at 575/600 V at inside-delta circuit at 50 °C rated value • at 575/600 V at inside-delta circuit at 50 °C rated value contact rating of auxiliary contacts according to UL Safety related data	Type: Class J / L, max. 1200 A; Iq = 100 kA 100 hp 125 hp 250 hp 300 hp 200 hp 200 hp 450 hp 600 hp R300-B300
— usable for High Faults at inside-delta circuit up to 575/600 V according to UL operating power [hp] for 3-phase motors • at 200/208 V at 50 °C rated value • at 220/230 V at 50 °C rated value • at 460/480 V at 50 °C rated value • at 575/600 V at 50 °C rated value • at 200/208 V at inside-delta circuit at 50 °C rated value • at 220/230 V at inside-delta circuit at 50 °C rated value • at 460/480 V at inside-delta circuit at 50 °C rated value • at 460/480 V at inside-delta circuit at 50 °C rated value • at 575/600 V at inside-delta circuit at 50 °C rated value • at 575/600 V at inside-delta circuit at 50 °C rated value contact rating of auxiliary contacts according to UL	Type: Class J / L, max. 1200 A; Iq = 100 kA 100 hp 125 hp 250 hp 300 hp 200 hp 450 hp 600 hp
— usable for High Faults at inside-delta circuit up to 575/600 V according to UL operating power [hp] for 3-phase motors • at 200/208 V at 50 °C rated value • at 220/230 V at 50 °C rated value • at 460/480 V at 50 °C rated value • at 575/600 V at 50 °C rated value • at 200/208 V at inside-delta circuit at 50 °C rated value • at 220/230 V at inside-delta circuit at 50 °C rated value • at 460/480 V at inside-delta circuit at 50 °C rated value • at 460/480 V at inside-delta circuit at 50 °C rated value • at 575/600 V at inside-delta circuit at 50 °C rated value • at 575/600 V at inside-delta circuit at 50 °C rated value contact rating of auxiliary contacts according to UL Safety related data protection class IP on the front according to IEC	Type: Class J / L, max. 1200 A; Iq = 100 kA 100 hp 125 hp 250 hp 300 hp 200 hp 200 hp 450 hp 600 hp R300-B300
— usable for High Faults at inside-delta circuit up to 575/600 V according to UL operating power [hp] for 3-phase motors • at 200/208 V at 50 °C rated value • at 220/230 V at 50 °C rated value • at 460/480 V at 50 °C rated value • at 575/600 V at 50 °C rated value • at 200/208 V at inside-delta circuit at 50 °C rated value • at 220/230 V at inside-delta circuit at 50 °C rated value • at 460/480 V at inside-delta circuit at 50 °C rated value • at 460/480 V at inside-delta circuit at 50 °C rated value • at 575/600 V at inside-delta circuit at 50 °C rated value • at 575/600 V at inside-delta circuit at 50 °C rated value contact rating of auxiliary contacts according to UL Safety related data protection class IP on the front according to IEC 60529 touch protection on the front according to IEC 60529	Type: Class J / L, max. 1200 A; Iq = 100 kA 100 hp 125 hp 250 hp 300 hp 200 hp 200 hp 450 hp 600 hp R300-B300
— usable for High Faults at inside-delta circuit up to 575/600 V according to UL operating power [hp] for 3-phase motors • at 200/208 V at 50 °C rated value • at 220/230 V at 50 °C rated value • at 460/480 V at 50 °C rated value • at 575/600 V at 50 °C rated value • at 200/208 V at inside-delta circuit at 50 °C rated value • at 220/230 V at inside-delta circuit at 50 °C rated value • at 220/230 V at inside-delta circuit at 50 °C rated value • at 460/480 V at inside-delta circuit at 50 °C rated value • at 460/480 V at inside-delta circuit at 50 °C rated value • at 575/600 V at inside-delta circuit at 50 °C rated value contact rating of auxiliary contacts according to UL Safety related data protection class IP on the front according to IEC 60529 touch protection on the front according to IEC 60529 electromagnetic compatibility	Type: Class J / L, max. 1200 A; Iq = 100 kA 100 hp 125 hp 250 hp 300 hp 200 hp 200 hp 450 hp 600 hp R300-B300 IP00; IP20 with cover finger-safe, for vertical contact from the front with cover
— usable for High Faults at inside-delta circuit up to 575/600 V according to UL operating power [hp] for 3-phase motors • at 200/208 V at 50 °C rated value • at 220/230 V at 50 °C rated value • at 460/480 V at 50 °C rated value • at 575/600 V at 50 °C rated value • at 200/208 V at inside-delta circuit at 50 °C rated value • at 220/230 V at inside-delta circuit at 50 °C rated value • at 460/480 V at inside-delta circuit at 50 °C rated value • at 460/480 V at inside-delta circuit at 50 °C rated value • at 575/600 V at inside-delta circuit at 50 °C rated value • at 575/600 V at inside-delta circuit at 50 °C rated value contact rating of auxiliary contacts according to UL Safety related data protection class IP on the front according to IEC 60529 touch protection on the front according to IEC 60529	Type: Class J / L, max. 1200 A; Iq = 100 kA 100 hp 125 hp 250 hp 300 hp 200 hp 200 hp 450 hp 600 hp R300-B300 IP00; IP20 with cover finger-safe, for vertical contact from the front with cover



Confirmation









Declaration of Conformity

Test Certificates

Marine / Shipping





Type Test Certificates/Test Report







Marine / Shipping

othe



Confirmation

Further information

Information- and Downloadcenter (Catalogs, Brochures,...)

https://www.siemens.com/ic10

Industry Mall (Online ordering system)

https://mall.industry.siemens.com/mall/en/en/Catalog/product?mlfb=3RW5246-6TC15

Cax online generator

http://support.automation.siemens.com/WW/CAXorder/default.aspx?lang=en&mlfb=3RW5246-6TC15

 $Service \& Support \ (Manuals, \ Certificates, \ Characteristics, \ FAQs, ...)$

https://support.industry.siemens.com/cs/ww/en/ps/3RW5246-6TC15

Image database (product images, 2D dimension drawings, 3D models, device circuit diagrams, EPLAN macros, ...)

http://www.automation.siemens.com/bilddb/cax_de.aspx?mlfb=3RW5246-6TC15&lang=en

Characteristic: Tripping characteristics, I2t, Let-through current

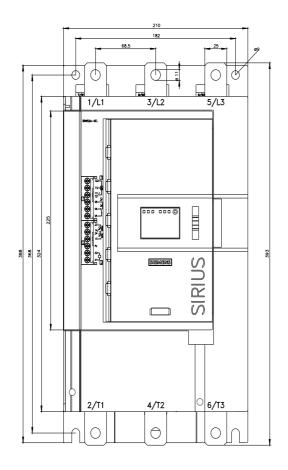
https://support.industry.siemens.com/cs/ww/en/ps/3RW5246-6TC15/char

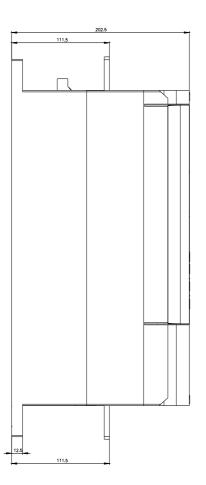
Characteristic: Installation altitude

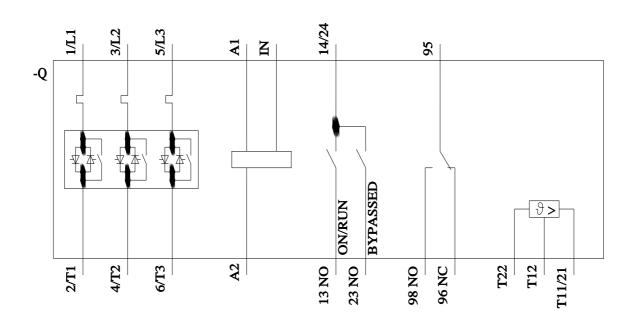
http://www.automation.siemens.com/bilddb/index.aspx?view=Search&mlfb=3RW5246-6TC15&objecttype=14&gridview=view1

Simulation Tool for Soft Starters (STS)

https://support.industry.siemens.com/cs/ww/en/view/101494917







last modified: 4/10/2022 🖸