SIEMENS

Data sheet

3SU1100-7AD10-1NA0



Coordinate switch, 22 mm, round, plastic, black, 2 switch positions, vertical, momentary contact type, without mechanical interlocking in O position, with holder, 1 NO, 1 NO, screw terminal

•			
product brand name	SIRIUS ACT		
product designation	Coordinate switches		
design of the product	Complete unit		
product type designation	3SU1		
product line	Plastic, black, 22 mm		
manufacturer's article number			
 of supplied contact module at position 2 	<u>3SU1400-1AA10-1BA0</u>		
 of supplied contact module at position 4 	<u>3SU1400-1AA10-1BA0</u>		
 of the supplied holder 	<u>3SU1550-0BA10-0AA0</u>		
 of the supplied actuator 	<u>3SU1000-7AD10-0AA0</u>		
Enclosure			
shape of the enclosure front	round		
Actuator			
design of the actuating element	without mechanical interlock		
principle of operation of the actuating element	momentary contact type		
direction of actuation	vertical		
product extension optional light source	No		
color of the actuating element	black		
material of the actuating element	plastic		
shape of the actuating element	Extended handle		
outer diameter of the actuating element	30.5 mm		
number of contact modules	2		
number of switching positions	2		
Maximum deflection angle [°]	30°		
Front ring			
product component front ring	Yes		
design of the front ring	high		
material of the front ring	plastic		
color of the front ring	black		
Holder			
material of the holder	Plastic		
General technical data			
product function positive opening	No		
insulation voltage rated value	500 V		
degree of pollution	3		
type of voltage of the operating voltage	AC/DC		
surge voltage resistance rated value	6 kV		
protection class IP	IP65, IP67		
of the terminal	IP20		
shock resistance			

a according to IEC 60069 2 27	cipucoidal balf ways 15g / 11 mg
according to IEC 60068-2-27	sinusoidal half-wave 15g / 11 ms
vibration resistance • according to IEC 60068-2-6	10 500 Hz: 5g
	2 400 1/h
operating frequency maximum	2 400 1/11
mechanical service life (operating cycles)	500.000
as operating period per direction of actuation typical	500 000
electrical endurance (operating cycles) typical	10 000 000 10 000 000
electrical endurance (operating cycles) with contactors 3RT1015 to 3RT1026 typical	
thermal current	10 A
reference code according to IEC 81346-2	S
continuous current of the C characteristic MCB	10 A; for a short-circuit current smaller than 400 A
continuous current of the quick DIAZED fuse link	10 A
continuous current of the DIAZED fuse link gG	10 A
Substance Prohibitance (Date)	10/01/2014
operating voltage	
• at AC	
— at 50 Hz rated value	5 500 V
— at 60 Hz rated value	5 500 V
• at DC rated value	5 500 V
Power Electronics	
contact reliability	One maloperation per 100 million (17 V, 5 mA), one maloperation per 10 million
-	(5 V, 1 mA)
Auxiliary circuit	
design of the contact of auxiliary contacts	Silver alloy
number of NC contacts for auxiliary contacts	0
number of NO contacts for auxiliary contacts	2
Connections/ Terminals	
type of electrical connection of modules and accessories	Screw-type terminal
type of connectable conductor cross-sections	
 solid with core end processing 	2x (0.5 0.75 mm²)
 solid without core end processing 	2x (1.0 1.5 mm²)
 finely stranded with core end processing 	2x (0.5 1.5 mm²)
 finely stranded without core end processing 	2x (1,0 1,5 mm²)
 for AWG cables 	2x (18 14)
tightening torque of the screws in the bracket	1 1.2 N·m
tightening torque for auxiliary contacts with screw-type terminals	0.8 1 N·m
Safety related data	
B10 value with high demand rate according to SN 31920	250 000
proportion of dangerous failures	
 with low demand rate according to SN 31920 	20 %
 with high demand rate according to SN 31920 	20 %
failure rate [FIT] with low demand rate according to SN 31920	100 FIT
Ambient conditions	
ambient temperature	
during operation	-25 +70 °C
during storage	-40 +80 °C
environmental category during operation according to IEC 60721	3M6, 3S2, 3B2, 3C3, 3K6 (with relative air humidity of 10 95%, no condensation in operation permitted for all devices behind front panel)
Installation/ mounting/ dimensions	
fastening method	front plate mounting
 of modules and accessories 	Front plate mounting
height	40 mm
width	40 mm
shape of the installation opening	round
mounting diameter	22.3 mm
positive tolerance of installation diameter	0.4 mm
mounting height	71.3 mm
installation width	30.5 mm
installation depth	53.7 mm
Certificates/ approvals	

General Product App	roval				Declaration of Con- formity
	<u>Confirmation</u>		(UL) III	EAC	UK CA
Declaration of Con- formity	Test Certificates		Marine / Shipping		
CE EG-Konf.	Type Test Certific- ates/Test Report	Special Test Certific- ate	ABS	Hoyd's Register uis	PRS
Marine / Shipping	other	Environment			
RINA	<u>Confirmation</u>	Environmental Con- firmations			

Further information

Siemens has decided to exit the Russian market (see here).

https://press.siemens.com/global/en/pressrelease/siemens-wind-down-russian-business

Siemens is working on the renewal of the current EAC certificates.

Please contact your local Siemens office on the status of validity of the EAC certification if you intend to import or offer to supply these products to an EAC relevant market (other than the sanctioned EAEU member states Russia or Belarus).

Information on the packaging

https://support.industry.siemens.com/cs/ww/en/view/109813875

Information- and Downloadcenter (Catalogs, Brochures,...)

https://www.siemens.com/ic10

Industry Mall (Online ordering system)

https://mall.industry.siemens.com/mall/en/en/Catalog/product?mlfb=3SU1100-7AD10-1NA0

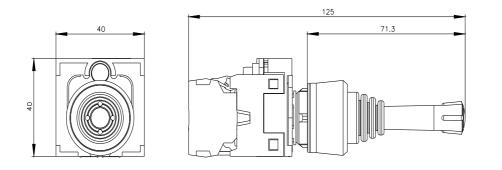
Cax online generator

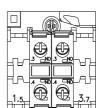
http://support.automation.siemens.com/WW/CAXorder/default.aspx?lang=en&mlfb=3SU1100-7AD10-1NA0

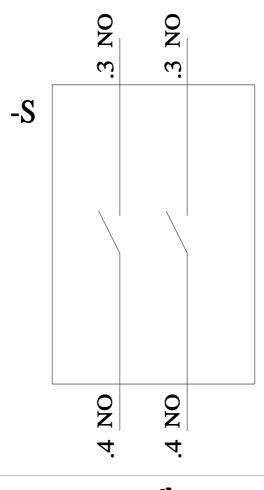
Service&Support (Manuals, Certificates, Characteristics, FAQs,...)

https://support.industry.siemens.com/cs/ww/en/ps/3SU1100-7AD10-1NA0

Image database (product images, 2D dimension drawings, 3D models, device circuit diagrams, EPLAN macros, ...) http://www.automation.siemens.com/bilddb/cax_de.aspx?mlfb=3SU1100-7AD10-1NA0&lang=en







last modified:

1/27/2022 🖸