SIEMENS

Data sheet

product brand name

product designation

product type designation

3SU1400-1AA10-1EA0



Contact module with 2 contact elements, 2 NC, screw terminal, for front plate mounting $\,$

Contact block/ lampholder	
socket design	other
General technical data	
product function positive opening	Yes
insulation voltage rated value	500 V
degree of pollution	3
type of voltage	
 of the operating voltage 	AC/DC
 of the input voltage 	AC/DC
surge voltage resistance rated value	6 kV
protection class IP	
 of the enclosure 	IP40
 of the terminal 	IP20, clamping screw tightened
shock resistance	
according to IEC 60068-2-27	sinusoidal half-wave 15g / 11 ms
 for railway applications according to EN 61373 	Category 1, Class B
vibration resistance	
according to IEC 60068-2-6	10 500 Hz: 5g
 for railway applications according to EN 61373 	Category 1, Class B
operating frequency maximum	3 600 1/h
mechanical service life (switching cycles) typical	10 000 000
electrical endurance (switching cycles) typical	10 000 000
thermal current	10 A
reference code according to IEC 81346-2	S
continuous current of the C characteristic MCB	10 A
Substance Prohibitance (Date)	10/01/2014
operating voltage	
• at AC	
— at 50 Hz rated value	5 500 V
— at 60 Hz rated value	5 500 V
 at DC rated value 	5 500 V

SIRIUS ACT

3SU1

Contact module

· lagging switching

Power Electronics

Auxiliary circuit

contact reliability

design of the contact of auxiliary contacts

number of NC contacts for auxiliary contacts

One maloperation per 100 million (17 V, 5 mA), one maloperation per 10 million (5 V, 1 mA)

Silver alloy

2

0

number of NO contacts for auxiliary contacts	0
 leading contact 	0
operational current at AC-12	
 at 24 V rated value 	10 A
 at 48 V rated value 	10 A
 at 110 V rated value 	10 A
 at 230 V rated value 	8 A
 at 400 V rated value 	8 A
operational current at AC-15	
 at 24 V rated value 	6 A
 at 48 V rated value 	6 A
● at 110 V rated value	6 A
at 230 V rated value	6 A
● at 400 V rated value	3 A
at 500 V rated value	1.4 A
operational current at DC-12	
at 24 V rated value at 24 V rated value	10 A
at 48 V rated value	5 A
at 110 V rated value	2.5 A
at 230 V rated value	1 A
at 400 V rated value	0.3 A
at 500 V rated value	0.3 A
operational current at DC-13	
at 24 V rated value	3 A
at 48 V rated value	1.5 A
• at 110 V rated value	0.7 A
at 230 V rated value	0.3 A
at 400 V rated value	0.1 A
at 500 V rated value	0.1 A
Connections/ Terminals	
type of electrical connection	screw-type terminals
type of electrical conflection	sciew-type terminals
	2v (0 E 0.75 mm²)
solid with core end processing	2x (0.5 0.75 mm²)
solid without core end processing	2x (1.0 1.5 mm²)
finely stranded with core end processing	2x (0.5 1.5 mm²)
finely stranded without core end processing	2x (1,0 1,5 mm²)
at AWG cables	2x (18 14)
tightening torque with screw-type terminals	0.8 0.9 N·m
Ambient conditions	
ambient temperature	
 during operation 	-25 +70 °C
during storage	-40 +80 °C
environmental category during operation according to IEC	3M6, 3S2, 3B2, 3C3 (without salt spray), 3K6 (with relative humidity of
60721	10 95%, no condensation in operation permitted)
Installation/ mounting/ dimensions	
fastening method	front plate mounting
 of modules and accessories 	Front plate mounting
height	34 mm
width	9.8 mm
depth	49.7 mm
suitability for integration	
plastic enclosure	No
metal enclosure	No
Certificates/ approvals	

Certificates/ approvais

General Product Approval





Confirmation





<u>KC</u>







Type Test Certificates/Test Report

Special Test Certificate



Marine / Shipping

other









Confirmation

Environmental Confirmations

Further information

Information- and Downloadcenter (Catalogs, Brochures,...)

https://www.siemens.com/ic10

Industry Mall (Online ordering system)

https://mall.industry.siemens.com/mall/en/en/Catalog/product?mlfb=3SU1400-1AA10-1EA0

Cax online generator

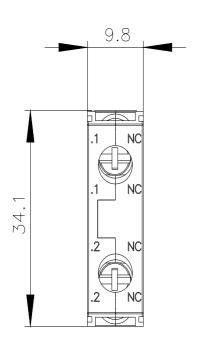
http://support.automation.siemens.com/WW/CAXorder/default.aspx?lang=en&mlfb=3SU1400-1AA10-1EA0

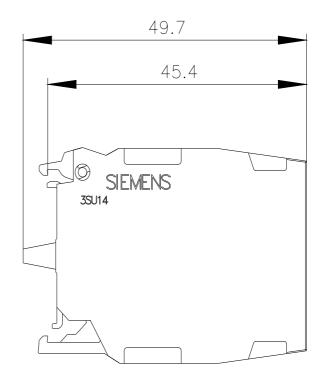
Service&Support (Manuals, Certificates, Characteristics, FAQs,...)

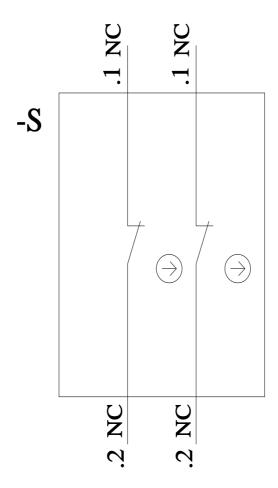
https://support.industry.siemens.com/cs/ww/en/ps/3SU1400-1AA10-1EA0

Image database (product images, 2D dimension drawings, 3D models, device circuit diagrams, EPLAN macros, ...)

http://www.automation.siemens.com/bilddb/cax_de.aspx?mlfb=3SU1400-1AA10-1EA0&lang=en







last modified: 3/9/2022 🖸