## SIEMENS

## Data sheet

## 3SU1400-2AA10-1BA0



Contact module with 1 contact element, 1 NO, screw-type terminal, for floor mounting, Minimum order quantity 5 or a multiple thereof

| product brand name   | SIRIUS ACT   |
|--|--|
| product designation  | Contact module   |
| product type designation   | 3SU1   |
| Contact block/ lampholder  |  |
| socket design  | other  |
| General technical data   |  |
| product function positive opening                                  | No   |
| insulation voltage rated value                                     | 500 V  |
| degree of pollution  | 3  |
| type of voltage  |  |
| <ul> <li>of the operating voltage</li> </ul>                       | AC/DC  |
| <ul> <li>of the input voltage</li> </ul>                           | AC/DC  |
| surge voltage resistance rated value                               | 6 kV   |
| protection class IP  |  |
| <ul> <li>of the enclosure</li> </ul>                               | IP40   |
| <ul> <li>of the terminal</li> </ul>                                | IP20   |
| shock resistance   |  |
| <ul> <li>according to IEC 60068-2-27</li> </ul>                    | sinusoidal half-wave 15g / 11 ms   |
| <ul> <li>for railway applications according to EN 61373</li> </ul> | Category 1, Class B  |
| vibration resistance   |  |
| <ul> <li>according to IEC 60068-2-6</li> </ul>                     | 10 500 Hz: 5g  |
| <ul> <li>for railway applications according to EN 61373</li> </ul> | Category 1, Class B  |
| operating frequency maximum  | 3 600 1/h  |
| mechanical service life (switching cycles) typical                 | 10 000 000   |
| electrical endurance (switching cycles) typical                    | 10 000 000   |
| thermal current  | 10 A   |
| reference code according to IEC 81346-2                            | S  |
| continuous current of the C characteristic MCB                     | 10 A   |
| Substance Prohibitance (Date)                                      | 10/01/2014   |
| operating voltage  |  |
| • at AC  |  |
| — at 50 Hz rated value   | 5 500 V  |
| — at 60 Hz rated value   | 5 500 V  |
| <ul> <li>at DC rated value</li> </ul>                              | 5 500 V  |
| Power Electronics  |  |
| contact reliability  | One maloperation per 100 million (17 V, 5 mA), one maloperation per 10 million (5 V, 1 mA) |
| Auxiliary circuit  |  |
| design of the contact of auxiliary contacts                        | Silver alloy   |
| number of NC contacts for auxiliary contacts                       | 0  |
| <ul> <li>lagging switching</li> </ul>                              | 0  |
|  |  |

| number of NO contacts for auxiliary contacts  | 1   |
|---|---|
| <ul> <li>leading contact</li> </ul>   | 0   |
| operational current at AC-12  |   |
| <ul> <li>at 24 V rated value</li> </ul>   | 10 A  |
| <ul> <li>at 48 V rated value</li> </ul>   | 10 A  |
| <ul> <li>at 110 V rated value</li> </ul>  | 10 A  |
| <ul> <li>at 230 V rated value</li> </ul>  | 8 A   |
| <ul> <li>at 400 V rated value</li> </ul>  | 8 A   |
| operational current at AC-15  |   |
| <ul> <li>at 24 V rated value</li> </ul>   | 6 A   |
| <ul> <li>at 48 V rated value</li> </ul>   | 6 A   |
| <ul> <li>at 110 V rated value</li> </ul>  | 6 A   |
| <ul> <li>at 230 V rated value</li> </ul>  | 6 A   |
| <ul> <li>at 400 V rated value</li> </ul>  | 3 A   |
| <ul> <li>at 500 V rated value</li> </ul>  | 1.4 A   |
| operational current at DC-12  |   |
| <ul> <li>at 24 V rated value</li> </ul>   | 10 A  |
| <ul> <li>at 48 V rated value</li> </ul>   | 5 A   |
| • at 110 V rated value  | 2.5 A   |
| • at 230 V rated value  | 1 A   |
| • at 400 V rated value  | 0.3 A   |
| • at 500 V rated value  | 0.3 A   |
| operational current at DC-13  |   |
| at 24 V rated value   | 3 A   |
| <ul> <li>at 48 V rated value</li> </ul>   | 1.5 A   |
| <ul> <li>at 110 V rated value</li> </ul>  | 0.7 A   |
| <ul> <li>at 230 V rated value</li> </ul>  | 0.3 A   |
| <ul> <li>at 400 V rated value</li> </ul>  | 0.1 A   |
| at 500 V rated value  | 0.1 A   |
| Connections/ Terminals  |   |
|   | screw type terminals  |
| type of electrical connection<br>type of connectable conductor cross-sections                                     | screw-type terminals  |
|   | $2x (0.5 - 0.75 \text{ mm}^2)$  |
| <ul> <li>solid with core end processing</li> <li>solid without core end processing</li> </ul>                     | 2x (0.5 0.75 mm²)<br>2x (1.0 1.5 mm²)                                   |
|   |   |
| <ul> <li>finely stranded with core end processing</li> <li>finely stranded without core and processing</li> </ul> | 2x (0.5 1.5 mm <sup>2</sup> )   |
| <ul> <li>finely stranded without core end processing</li> <li>at AWC applies</li> </ul>                           | 2x (1,0 1,5 mm <sup>2</sup> )   |
| • at AWG cables   | 2x (18 14)  |
| tightening torque with screw-type terminals   | 0.8 0.9 N·m   |
| Ambient conditions  |   |
| ambient temperature   |   |
| <ul> <li>during operation</li> </ul>  | -25 +70 °C  |
| <ul> <li>during storage</li> </ul>  | -40 +80 °C  |
| environmental category during operation according to IEC  | 3M6, 3S2, 3B2, 3C3 (without salt spray), 3K6 (with relative humidity of |
| 60721   | 10 95%, no condensation in operation permitted)                         |
| Installation/ mounting/ dimensions  |   |
| fastening method  | floor mounting  |
| <ul> <li>of modules and accessories</li> </ul>  | Floor mounting  |
| height  | 33.2 mm   |
| width   | 9.8 mm  |
| depth   | 27.7 mm   |
| suitability for integration   |   |
| plastic enclosure   | Yes   |
| metal enclosure   | Yes   |
| Certificates/ approvals   |   |
|   |   |
| General Product Approval  |   |
| Confirmation  |   |
|   |   |
|   |   |
|   |   |



## **Further information**

Information- and Downloadcenter (Catalogs, Brochures,...) <a href="https://www.siemens.com/ic10">https://www.siemens.com/ic10</a>

Industry Mall (Online ordering system)

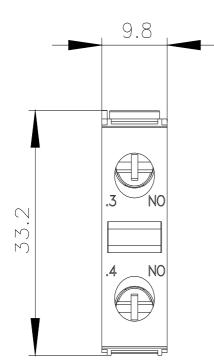
https://mall.industry.siemens.com/mall/en/en/Catalog/product?mlfb=3SU1400-2AA10-1BA0

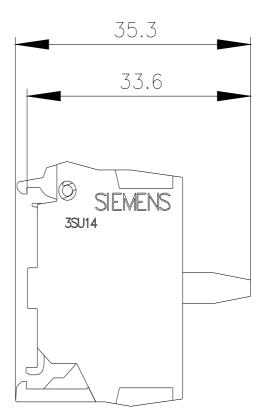
Cax online generator

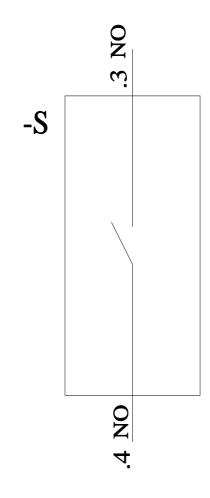
http://support.automation.siemens.com/WW/CAXorder/default.aspx?lang=en&mlfb=3SU1400-2AA10-1BA0

Service&Support (Manuals, Certificates, Characteristics, FAQs,...) https://support.industry.siemens.com/cs/ww/en/ps/3SU1400-2AA10-1BA0

Image database (product images, 2D dimension drawings, 3D models, device circuit diagrams, EPLAN macros, ...) http://www.automation.siemens.com/bilddb/cax\_de.aspx?mlfb=3SU1400-2AA10-1BA0&lang=en







last modified:

3/9/2022 🖸