# **SIEMENS**

### **Data sheet**

## 3SU1400-2AA10-3CA0



Contact module with 1 contact element, 1 NC, spring-type terminal, for floor mounting, Minimum order quantity 5 or a multiple thereof

product brand name	SIRIUS ACT	
product designation	Contact module	
product type designation	3SU1	
Contact block/ lampholder		
socket design	other	
General technical data		
product function positive opening	Yes	
insulation voltage rated value	500 V	
degree of pollution	3	
type of voltage		
<ul> <li>of the operating voltage</li> </ul>	AC/DC	
<ul> <li>of the input voltage</li> </ul>	AC/DC	
surge voltage resistance rated value	6 kV	
protection class IP		
<ul> <li>of the enclosure</li> </ul>	IP40	
<ul> <li>of the terminal</li> </ul>	IP20	
shock resistance		
<ul><li>according to IEC 60068-2-27</li></ul>	sinusoidal half-wave 15g / 11 ms	
<ul> <li>for railway applications according to EN 61373</li> </ul>	Category 1, Class B	
vibration resistance		
<ul><li>according to IEC 60068-2-6</li></ul>	10 500 Hz: 5g	
<ul> <li>for railway applications according to EN 61373</li> </ul>	Category 1, Class B	
operating frequency maximum	3 600 1/h	
mechanical service life (switching cycles) typical	10 000 000	
electrical endurance (switching cycles) typical	10 000 000	
thermal current	10 A	
reference code according to IEC 81346-2	S	
continuous current of the C characteristic MCB	10 A	
Substance Prohibitance (Date)	10/01/2014	
operating voltage		
• at AC		
— at 50 Hz rated value	5 500 V	
— at 60 Hz rated value	5 500 V	
at DC rated value	5 500 V	
Power Electronics		
contact reliability	One maloperation per 100 million (17 V, 5 mA), one maloperation per 10 million (5 V, 1 mA)	
Auxiliary circuit		
design of the contact of auxiliary contacts	Silver alloy	
number of NC contacts for auxiliary contacts	1	
<ul> <li>lagging switching</li> </ul>	0	

number of NO contacts for auxilians contacts	0
number of NO contacts for auxiliary contacts	0
• leading contact	0
operational current at AC-12	40.4
• at 24 V rated value	10 A
• at 48 V rated value	10 A
<ul> <li>at 110 V rated value</li> </ul>	10 A
<ul> <li>at 230 V rated value</li> </ul>	8 A
<ul> <li>at 400 V rated value</li> </ul>	8 A
operational current at AC-15	
<ul> <li>at 24 V rated value</li> </ul>	6 A
<ul> <li>at 48 V rated value</li> </ul>	6 A
<ul> <li>at 110 V rated value</li> </ul>	6 A
<ul> <li>at 230 V rated value</li> </ul>	6 A
<ul><li>at 400 V rated value</li></ul>	3 A
<ul> <li>at 500 V rated value</li> </ul>	1.4 A
operational current at DC-12	
at 24 V rated value	10 A
at 48 V rated value	5 A
at 110 V rated value	2.5 A
at 230 V rated value	1 A
at 400 V rated value	0.3 A
at 500 V rated value	0.3 A
operational current at DC-13	0,071
at 24 V rated value	3 A
• at 48 V rated value	1.5 A
at 10 V rated value     at 110 V rated value	0.7 A
at 110 V rated value     at 230 V rated value	0.7 A
• at 400 V rated value	0.1 A
at 500 V rated value	0.1 A
Connections/ Terminals	
type of electrical connection	spring-loaded terminals
type of connectable conductor cross-sections	
<ul> <li>solid without core end processing</li> </ul>	2x (0.25 1.5 mm²)
<ul> <li>finely stranded with core end processing</li> </ul>	2x (0.25 0.75 mm²)
<ul> <li>finely stranded without core end processing</li> </ul>	2x (0.25 1.5 mm²)
<ul> <li>at AWG cables</li> </ul>	2x (24 16)
Ambient conditions	
ambient temperature	
during operation	-25 +70 °C
during storage	-40 +80 °C
environmental category during operation according to IEC	3M6, 3S2, 3B2, 3C3 (without salt spray), 3K6 (with relative humidity of
60721	10 95%, no condensation in operation permitted)
Installation/ mounting/ dimensions	
fastening method	floor mounting
of modules and accessories	Floor mounting
height	36 mm
width	9.8 mm
depth	27.7 mm
	21.1 11111
suitability for integration  • plastic enclosure	Yes
metal enclosure	Yes
	1 00
Certificates/ approvals	
General Product Approval	

## General Product Approval



Confirmation







<u>KC</u>







Type Test Certificates/Test Report





Marine / Shipping

other









Confirmation

Environmental Confirmations

#### **Further information**

Information- and Downloadcenter (Catalogs, Brochures,...)

https://www.siemens.com/ic10

Industry Mall (Online ordering system)

https://mall.industry.siemens.com/mall/en/en/Catalog/product?mlfb=3SU1400-2AA10-3CA0

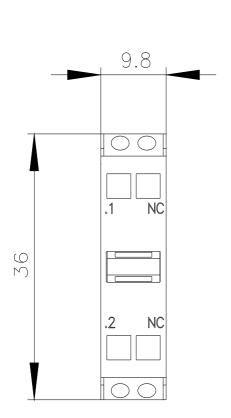
Cax online generator

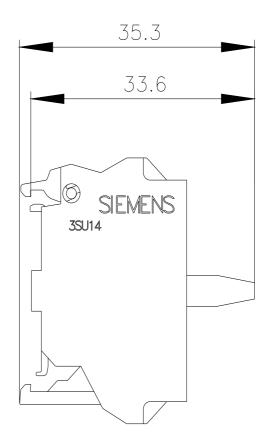
http://support.automation.siemens.com/WW/CAXorder/default.aspx?lang=en&mlfb=3SU1400-2AA10-3CA0

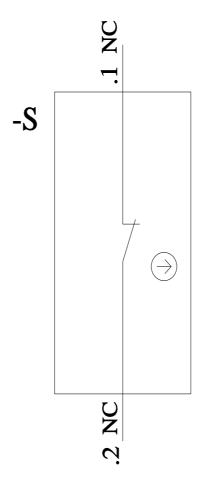
Service&Support (Manuals, Certificates, Characteristics, FAQs,...)

https://support.industry.siemens.com/cs/ww/en/ps/3SU1400-2AA10-3CA0

Image database (product images, 2D dimension drawings, 3D models, device circuit diagrams, EPLAN macros, ...) <a href="http://www.automation.siemens.com/bilddb/cax">http://www.automation.siemens.com/bilddb/cax</a> de.aspx?mlfb=3SU1400-2AA10-3CA0&lang=en







last modified: 3/9/2022 🖸