SIEMENS

Data sheet 3TK2810-1BA42



SIRIUS safety relay Safety-oriented Speed monitoring 24 V DC, 45 mm overall width Spring-type terminal EC instantaneous: 2 NO EC delayed: 0 SC: 2 electrical Auto-start/manual start Basic device Maximum achievable PL according to EN 13849-1: e Maximum achievable SIL according to IEC 61508: 3

product brand name product designation design of the product SIRIUS Speed monitor

standstill and speed monitoring

General technical data

protection class IP of the enclosure touch protection against electrical shock insulation voltage rated value ambient temperature

- during storage
- during operation

air pressure according to SN 31205 relative humidity during operation installation altitude at height above sea level maximum

vibration resistance according to IEC 60068-2-6 shock resistance

surge voltage resistance rated value EMC emitted interference

installation environment regarding EMC

reference code according to DIN 40719 extended according to IEC 204-2 according to IEC 750 reference code according to EN 61346-2 number of sensor inputs

- 2-channel
- 1-channel or 2-channel

design of the cascading

type of the safety-related wiring of the inputs product feature cross-circuit-proof Safety Integrity Level (SIL)

- according to IEC 61508
- according to IEC 62061
- for delayed release circuit according to IEC 61508

SIL Claim Limit (subsystem) according to EN 62061 performance level (PL)

- according to ISO 13849-1
- for delayed release circuit according to EN ISO 13849-1

category according to EN ISO 13849-1 hardware fault tolerance according to IEC 61508 safety device type according to IEC 61508-2 PFHD with high demand rate according to EN 62061 IP20 finger-safe 300 V

-20 ... +70 °C 0 ... 60 °C 90 ... 106 kPa 10 ... 95 % 2 000 m

10 ... 55 Hz: 0.35 mm

8g / 10 ms 4 000 V EN 60947-5-1

This product is suitable for Class A environments only. In household environments, this device can cause unwanted radio interference. The user is required to implement appropriate measures in this case.

KT

F

3 0 none

single-channel or two-channel

Yes

e e

> 4 1 Type B

0.0000000034 1/h

T1 value for proof test interval or service life	20 y		
according to IEC 61508			
number of outputs as contact-affected switching element			
as NC contact			
 for signaling function instantaneous contact 	0		
 for signaling function delayed switching 	0		
 — safety-related instantaneous contact 	0		
 — safety-related delayed switching 	0		
as NO contact	2		
— for signaling function instantaneous contact	0		
 for signaling function delayed switching safety-related instantaneous contact 	0		
— safety-related instantaneous contact — safety-related delayed switching	1		
number of outputs as contact-less semiconductor	'		
switching element			
safety-related			
— delayed switching	0		
— instantaneous contact	0		
for signaling function			
— delayed switching	1		
— instantaneous contact	1 0		
stop category according to EN 60204-1 Inputs	C		
design of input ■ cascading input/functional switching	No		
feedback input	Yes		
• start input	Yes		
Encoder			
encoder signal evaluation	two signal tracks each with inverted signals		
type of signal level of the encoder	optionally TTL, HTL or sin/cos (Ua = 1Vss)		
type of failure response of the encoder	high-resistance		
Proximity switch			
	DC		
Proximity switch type of voltage of the supply voltage of proximity switches	DC 24 V; provided by the device		
Proximity switch type of voltage of the supply voltage of proximity			
Proximity switch type of voltage of the supply voltage of proximity switches supply voltage of proximity switches current consumption of proximity switches maximum type of switching output	24 V; provided by the device		
Proximity switch type of voltage of the supply voltage of proximity switches supply voltage of proximity switches current consumption of proximity switches maximum type of switching output input voltage for proximity switch minimum	24 V; provided by the device 30 mA		
Proximity switch type of voltage of the supply voltage of proximity switches supply voltage of proximity switches current consumption of proximity switches maximum type of switching output input voltage for proximity switch minimum pulse duration of proximity switches minimum	24 V; provided by the device 30 mA optionally PNP or NPN 10 V 75 μs		
type of voltage of the supply voltage of proximity switches supply voltage of proximity switches current consumption of proximity switches maximum type of switching output input voltage for proximity switch minimum pulse duration of proximity switches minimum interpulse period of proximity switches minimum	24 V; provided by the device 30 mA optionally PNP or NPN 10 V 75 μs 75 μs		
type of voltage of the supply voltage of proximity switches supply voltage of proximity switches current consumption of proximity switches maximum type of switching output input voltage for proximity switch minimum pulse duration of proximity switches minimum interpulse period of proximity switches minimum adjustment range of signal frequency of proximity	24 V; provided by the device 30 mA optionally PNP or NPN 10 V 75 μs		
type of voltage of the supply voltage of proximity switches supply voltage of proximity switches current consumption of proximity switches maximum type of switching output input voltage for proximity switch minimum pulse duration of proximity switches minimum interpulse period of proximity switches minimum adjustment range of signal frequency of proximity switches	24 V; provided by the device 30 mA optionally PNP or NPN 10 V 75 μs 75 μs		
type of voltage of the supply voltage of proximity switches supply voltage of proximity switches current consumption of proximity switches maximum type of switching output input voltage for proximity switch minimum pulse duration of proximity switches minimum interpulse period of proximity switches minimum adjustment range of signal frequency of proximity	24 V; provided by the device 30 mA optionally PNP or NPN 10 V 75 μs 75 μs 1 Hz 2 kHz		
type of voltage of the supply voltage of proximity switches supply voltage of proximity switches current consumption of proximity switches maximum type of switching output input voltage for proximity switch minimum pulse duration of proximity switches minimum interpulse period of proximity switches minimum adjustment range of signal frequency of proximity switches measuring precision	24 V; provided by the device 30 mA optionally PNP or NPN 10 V 75 μs 75 μs 1 Hz 2 kHz +-2 %		
type of voltage of the supply voltage of proximity switches supply voltage of proximity switches current consumption of proximity switches maximum type of switching output input voltage for proximity switch minimum pulse duration of proximity switches minimum interpulse period of proximity switches minimum adjustment range of signal frequency of proximity switches measuring precision switching hysteresis	24 V; provided by the device 30 mA optionally PNP or NPN 10 V 75 μs 75 μs 1 Hz 2 kHz +-2 %		
type of voltage of the supply voltage of proximity switches supply voltage of proximity switches current consumption of proximity switches maximum type of switching output input voltage for proximity switch minimum pulse duration of proximity switches minimum interpulse period of proximity switches minimum adjustment range of signal frequency of proximity switches measuring precision switching hysteresis Outputs switching capacity current of semiconductor outputs	24 V; provided by the device 30 mA optionally PNP or NPN 10 V 75 μs 75 μs 1 Hz 2 kHz +-2 %		
type of voltage of the supply voltage of proximity switches supply voltage of proximity switches current consumption of proximity switches maximum type of switching output input voltage for proximity switch minimum pulse duration of proximity switches minimum interpulse period of proximity switches minimum adjustment range of signal frequency of proximity switches measuring precision switching hysteresis Outputs switching capacity current of semiconductor outputs — for signaling function at DC-13 at 24 V	24 V; provided by the device 30 mA optionally PNP or NPN 10 V 75 μs 75 μs 1 Hz 2 kHz +-2 %		
type of voltage of the supply voltage of proximity switches supply voltage of proximity switches current consumption of proximity switches maximum type of switching output input voltage for proximity switch minimum pulse duration of proximity switches minimum interpulse period of proximity switches minimum adjustment range of signal frequency of proximity switches measuring precision switching hysteresis Outputs switching capacity current of semiconductor outputs — for signaling function at DC-13 at 24 V of the NO contacts of the relay outputs at DC-13	24 V; provided by the device 30 mA optionally PNP or NPN 10 V 75 μs 75 μs 1 Hz 2 kHz +-2 % 6.25 %		
type of voltage of the supply voltage of proximity switches supply voltage of proximity switches current consumption of proximity switches maximum type of switching output input voltage for proximity switch minimum pulse duration of proximity switches minimum interpulse period of proximity switches minimum adjustment range of signal frequency of proximity switches measuring precision switching hysteresis Outputs switching capacity current of semiconductor outputs — for signaling function at DC-13 at 24 V of the NO contacts of the relay outputs at DC-13 — at 24 V	24 V; provided by the device 30 mA optionally PNP or NPN 10 V 75 μs 75 μs 1 Hz 2 kHz +-2 % 6.25 %		
type of voltage of the supply voltage of proximity switches supply voltage of proximity switches current consumption of proximity switches maximum type of switching output input voltage for proximity switch minimum pulse duration of proximity switches minimum interpulse period of proximity switches minimum adjustment range of signal frequency of proximity switches measuring precision switching hysteresis Outputs switching capacity current of semiconductor outputs — for signaling function at DC-13 at 24 V of the NO contacts of the relay outputs at DC-13 — at 24 V — at 115 V	24 V; provided by the device 30 mA optionally PNP or NPN 10 V 75 μs 75 μs 1 Hz 2 kHz +-2 % 6.25 %		
type of voltage of the supply voltage of proximity switches supply voltage of proximity switches current consumption of proximity switches maximum type of switching output input voltage for proximity switch minimum pulse duration of proximity switches minimum interpulse period of proximity switches minimum adjustment range of signal frequency of proximity switches measuring precision switching hysteresis Outputs switching capacity current of semiconductor outputs for signaling function at DC-13 at 24 V of the NO contacts of the relay outputs at DC-13 at 24 V at 115 V of the NO contacts of the relay outputs at AC-15	24 V; provided by the device 30 mA optionally PNP or NPN 10 V 75 µs 75 µs 1 Hz 2 kHz +-2 % 6.25 %		
type of voltage of the supply voltage of proximity switches supply voltage of proximity switches current consumption of proximity switches maximum type of switching output input voltage for proximity switch minimum pulse duration of proximity switches minimum interpulse period of proximity switches minimum adjustment range of signal frequency of proximity switches measuring precision switching hysteresis Outputs switching capacity current of semiconductor outputs — for signaling function at DC-13 at 24 V of the NO contacts of the relay outputs at DC-13 — at 24 V — at 115 V	24 V; provided by the device 30 mA optionally PNP or NPN 10 V 75 μs 75 μs 1 Hz 2 kHz +-2 % 6.25 %		
type of voltage of the supply voltage of proximity switches supply voltage of proximity switches current consumption of proximity switches maximum type of switching output input voltage for proximity switch minimum pulse duration of proximity switches minimum interpulse period of proximity switches minimum adjustment range of signal frequency of proximity switches measuring precision switching hysteresis Outputs switching capacity current of semiconductor outputs for signaling function at DC-13 at 24 V of the NO contacts of the relay outputs at DC-13 at 24 V at 115 V of the NO contacts of the relay outputs at AC-15 at 24 V	24 V; provided by the device 30 mA optionally PNP or NPN 10 V 75 µs 75 µs 1 Hz 2 kHz +-2 % 6.25 % 0.02 A 2 A 2 A 3 A		
type of voltage of the supply voltage of proximity switches supply voltage of proximity switches current consumption of proximity switches maximum type of switching output input voltage for proximity switch minimum pulse duration of proximity switches minimum interpulse period of proximity switches minimum adjustment range of signal frequency of proximity switches measuring precision switching hysteresis Outputs switching capacity current of semiconductor outputs — for signaling function at DC-13 at 24 V of the NO contacts of the relay outputs at DC-13 — at 24 V — at 115 V of the NO contacts of the relay outputs at AC-15 — at 24 V — at 230 V	24 V; provided by the device 30 mA optionally PNP or NPN 10 V 75 µs 75 µs 1 Hz 2 kHz +-2 % 6.25 % 0.02 A 2 A 2 A 3 A		
type of voltage of the supply voltage of proximity switches supply voltage of proximity switches current consumption of proximity switches maximum type of switching output input voltage for proximity switch minimum pulse duration of proximity switches minimum interpulse period of proximity switches minimum adjustment range of signal frequency of proximity switches measuring precision switching hysteresis Outputs Switching capacity current of semiconductor outputs — for signaling function at DC-13 at 24 V of the NO contacts of the relay outputs at DC-13 — at 24 V — at 115 V of the NO contacts of the relay outputs at AC-15 — at 24 V — at 230 V of the NC contacts of the relay outputs at AC-15	24 V; provided by the device 30 mA optionally PNP or NPN 10 V 75 µs 75 µs 1 Hz 2 kHz +-2 % 6.25 % 0.02 A 2 A 2 A 3 A 3 A		
type of voltage of the supply voltage of proximity switches supply voltage of proximity switches current consumption of proximity switches maximum type of switching output input voltage for proximity switch minimum pulse duration of proximity switches minimum interpulse period of proximity switches minimum adjustment range of signal frequency of proximity switches measuring precision switching hysteresis Outputs switching capacity current of semiconductor outputs — for signaling function at DC-13 at 24 V of the NO contacts of the relay outputs at DC-13 — at 24 V — at 115 V of the NO contacts of the relay outputs at AC-15 — at 24 V — at 230 V of the NC contacts of the relay outputs at AC-15 — at 24 V — at 115 V — at 230 V of the NC contacts of the relay outputs at AC-15 — at 24 V — at 115 V — at 230 V	24 V; provided by the device 30 mA optionally PNP or NPN 10 V 75 µs 75 µs 1 Hz 2 kHz +-2 % 6.25 % 0.02 A 2 A 2 A 3 A 3 A 3 A 3 A 3 A		
type of voltage of the supply voltage of proximity switches supply voltage of proximity switches current consumption of proximity switches maximum type of switching output input voltage for proximity switch minimum pulse duration of proximity switches minimum interpulse period of proximity switches minimum adjustment range of signal frequency of proximity switches measuring precision switching hysteresis Outputs switching capacity current of semiconductor outputs for signaling function at DC-13 at 24 V of the NO contacts of the relay outputs at DC-13 at 24 V at 115 V of the NO contacts of the relay outputs at AC-15 at 24 V at 230 V of the NC contacts of the relay outputs at AC-15 at 24 V at 115 V at 230 V thermal current of the switching element with	24 V; provided by the device 30 mA optionally PNP or NPN 10 V 75 µs 75 µs 1 Hz 2 kHz +-2 % 6.25 % 0.02 A 2 A 2 A 3 A 3 A 3 A		
type of voltage of the supply voltage of proximity switches supply voltage of proximity switches current consumption of proximity switches maximum type of switching output input voltage for proximity switch minimum pulse duration of proximity switches minimum interpulse period of proximity switches minimum adjustment range of signal frequency of proximity switches measuring precision switching hysteresis Outputs switching capacity current of semiconductor outputs for signaling function at DC-13 at 24 V of the NO contacts of the relay outputs at DC-13 at 24 V at 115 V of the NO contacts of the relay outputs at AC-15 at 24 V at 230 V of the NC contacts of the relay outputs at AC-15 at 24 V at 115 V at 230 V thermal current of the switching element with contacts maximum	24 V; provided by the device 30 mA optionally PNP or NPN 10 V 75 µs 75 µs 1 Hz 2 kHz +-2 % 6.25 % 0.02 A 2 A 2 A 3 A 3 A 3 A 3 A 3 A 3 A 3 A 3 A		
type of voltage of the supply voltage of proximity switches supply voltage of proximity switches current consumption of proximity switches maximum type of switching output input voltage for proximity switch minimum pulse duration of proximity switches minimum interpulse period of proximity switches minimum adjustment range of signal frequency of proximity switches measuring precision switching hysteresis Outputs switching capacity current of semiconductor outputs — for signaling function at DC-13 at 24 V of the NO contacts of the relay outputs at DC-13 — at 24 V — at 115 V of the NO contacts of the relay outputs at AC-15 — at 24 V — at 230 V of the NC contacts of the relay outputs at AC-15 — at 24 V — at 115 V — at 230 V thermal current of the switching element with contacts maximum electrical endurance (operating cycles) typical	24 V; provided by the device 30 mA optionally PNP or NPN 10 V 75 µs 75 µs 1 Hz 2 kHz +-2 % 6.25 % 0.02 A 2 A 2 A 3 A 3 A 3 A 3 A 3 A 3 A 3 A 3 A 100 000		
type of voltage of the supply voltage of proximity switches supply voltage of proximity switches current consumption of proximity switches maximum type of switching output input voltage for proximity switch minimum pulse duration of proximity switches minimum interpulse period of proximity switches minimum adjustment range of signal frequency of proximity switches measuring precision switching hysteresis Outputs switching capacity current of semiconductor outputs for signaling function at DC-13 at 24 V of the NO contacts of the relay outputs at DC-13 at 24 V at 115 V of the NO contacts of the relay outputs at AC-15 at 24 V at 230 V of the NC contacts of the relay outputs at AC-15 at 24 V at 115 V at 230 V thermal current of the switching element with contacts maximum	24 V; provided by the device 30 mA optionally PNP or NPN 10 V 75 µs 75 µs 1 Hz 2 kHz +-2 % 6.25 % 0.02 A 2 A 2 A 3 A 3 A 3 A 3 A 3 A 3 A 3 A 3 A		

the NO contacts of the relay outputs required				
Control circuit/ Control				
type of voltage of the control supply voltage	DC			
control supply voltage 1				
at DC rated value	24 V			
operating range factor control supply voltage rated				
value of magnet coil				
• at DC	0.9 1.1			
Installation/ mounting/ dimensions				
mounting position	any			
fastening method	screw and snap-on mounting	9		
width	45 mm			
height	107.7 mm			
depth	124.3 mm			
Connections/ Terminals				
type of electrical connection	spring-loaded terminals			
type of connectable conductor cross-sections				
• solid	0.5 4 mm²			
finely stranded				
 — with core end processing 	2 x (0.25 1.5 mm²)			
 — without core end processing 	2x (0.25 1.5 mm²)			
type of connectable conductor cross-sections at AWG				
cables	0 (04 40)			
• solid	2x (24 16)			
stranded	2x (20 16)			
Product Function				
product function				
 light barrier monitoring 	No			
standstill monitoring	Yes			
 protective door monitoring 	Yes			
automatic start	Yes			
magnetically operated switch monitoring NC-NO	No			
rotation speed monitoring	Yes			
laser scanner monitoring	No			
monitored start-up	Yes			
light array monitoring	No			
magnetically operated switch monitoring NC-NC	No			
EMERGENCY OFF function	Yes			
pressure-sensitive mat monitoring	No			
suitability for interaction press control	No			
suitability for use	V			
monitoring of floating sensors	Yes			
monitoring of non-floating sensors	No			
safety switch sasition switch requires	Yes			
position switch monitoring FMEDCENCY OFF circuit requires.	Yes			
EMERGENCY-OFF circuit monitoring	No			
valve monitoring	No			
tactile sensor monitoring	No			
magnetically operated switch monitoring	No			
safety-related circuits	Yes			
Certificates/ approvals	=			
certificate of suitability	EN ISO 13849, EN 62061, II	=C 61508		
TÜV (German technical inspectorate) certificate	Yes			
UL approval	Yes			
BG BIA approval	No			
General Product Approval		Declaration of	Test Certificates	
		Conformity		











Special Test Certificate

Confirmation

Confirmation

Further information

Information- and Downloadcenter (Catalogs, Brochures,...)

https://www.siemens.com/ic10

Industry Mall (Online ordering system)

https://mall.industry.siemens.com/mall/en/en/Catalog/product?mlfb=3TK2810-1BA42

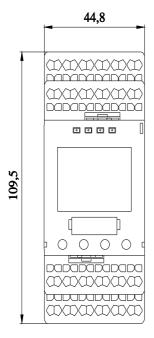
Cax online generator

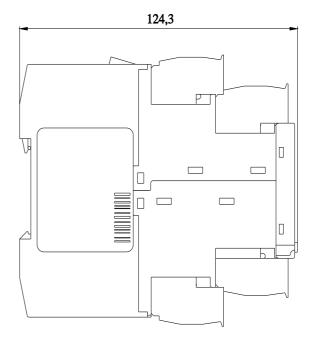
 $\underline{\text{http://support.automation.siemens.com/WW/CAXorder/default.aspx?lang=en\&mlfb=3TK2810-1BA42}$


 ${\bf Service \& Support \ (Manuals, \ Certificates, \ Characteristics, \ FAQs, ...)}$

https://support.industry.siemens.com/cs/ww/en/ps/3TK2810-1BA42

Image database (product images, 2D dimension drawings, 3D models, device circuit diagrams, EPLAN macros, ...) http://www.automation.siemens.com/bilddb/cax de.aspx?mlfb=3TK2810-1BA42&lang=en







last modified: 4/11/2022 🖸