SIEMENS

Data sheet 5SJ4335-7HG41



Miniature circuit breaker 240 V 14kA, 3-pole, C, 35 A, D=70 mm according to UL 489 $\,$

Model	
product brand name	SENTRON
product designation	Miniature circuit breakers
design of the product	Miniature circuit-breaker 5SJ4
General technical data	
number of poles	3
design of pole	3P
tripping characteristic class	С
mechanical service life (switching cycles) typical	10 000
installation environment regarding EMC	Suitable for environment B (immunity to interference not applicable)
reference code according to DIN 40719 extended according to IEC 204-2 according to IEC 750	F
overvoltage category	3
degree of pollution	3
Voltage	
type of voltage of the operating voltage	AC/DC
insulation voltage (Ui) at AC rated value	440 V
Supply voltage	
supply voltage at AC rated value	400 V
value range of the supply voltage frequency	50/60 Hz
operating voltage	
 at AC according to UL 489 and CSA C22.2 No. 5-02 maximum 	240 V
 at DC rated value maximum 	60 V
 at DC single channel according to UL 489 and CSA C22.2 No. 5-02 maximum 	60 V
 at DC 2-channel according to UL 489 and CSA C22.2 No. 5-02 maximum 	125 V
supply voltage frequency rated value	50 Hz
Protection class	
protection class IP	IP20, with connected conductors, IP 40 in the handle range
Switching capacity	
switching capacity current	
 according to EN 60898 rated value 	10 kA
 according to IEC 60947-2 rated value 	15 kA
Dissipation	
power loss [W] for rated value of the current at AC in hot operating state per pole	3.7 W
Current	
operational current	
 at 30 °C rated value 	35 A

 at 40 °C rated value 	35 A
 at 45 °C rated value 	34 A
 at 50 °C rated value 	33.3 A
 at 55 °C rated value 	32.4 A
 at 60 °C rated value 	31.5 A
at AC rated value	35 A
Main circuit	
type of voltage supply at AC according to UL 489 and CSA C22.2 No. 5-02	240
suitability for operation	Mechanical engineering / industry
Product details	
product component	
tunnel terminals top	No
tunnel terminals bottom	No
 combined terminal top 	Yes
combined terminal bottom	Yes
 neutral conductor switching 	No
product feature	
halogen-free	Yes
sealable	Yes
• silicon-free	Yes
product extension installable supplementary devices	Yes
Product function	
product function note	Terminal tightening torque for Cu, 60/75°C; 3.5Nm/31lb.in
Short circuit	
breaking capacity short-circuit current (Icn) at AC	14 kA
according to UL 1077 and CSA C22.2 No.235	14 KA
Connections	
connectable conductor cross-section finely stranded with core end processing	
• minimum	0.75 mm ²
• maximum	25 mm²
tightening torque with screw-type terminals maximum	3.5 N·m
position of power supply cord	Any
Mechanical Design	
height	110 mm
width	54 mm
depth	70 mm
installation depth	70 mm
number of modular width units	3
fastening method	on standard mounting rail
mounting position	any
net weight	490 g
Environmental conditions	
vibration resistance	50 m/s² at 25 to 150Hz and 60m/s² at 35Hz (4sec)
vibration resistance according to IEC 60068-2-6	±1 mm at 5 to 25 Hz; 50 m/s² at 25 to 150 Hz
ambient temperature during operation	
• minimum	55 °C
• maximum	-25 °C
ambient temperature during operation	max. 95% humidity
ambient temperature during storage	
• minimum	-40 °C
• maximum	75 °C
Certificates	
reference code	
according to EN 61346-2	F
according to IEC 81346-2	F
General Product Approval	Declaration of Conformity



Confirmation









Test Certificates

other

Miscellaneous

Special Test Certificate Miscellaneous

Environmental Confirmations

Further information

Information- and Downloadcenter (Catalogs, Brochures,...)

http://www.siemens.com/lowvoltage/catalogs

Industry Mall (Online ordering system)

https://mall.industry.siemens.com/mall/en/en/Catalog/product?mlfb=5SJ4335-7HG41

Service&Support (Manuals, Certificates, Characteristics, FAQs,...)

https://support.industry.siemens.com/cs/ww/en/ps/5SJ4335-7HG41

Image database (product images, 2D dimension drawings, 3D models, device circuit diagrams, ...)

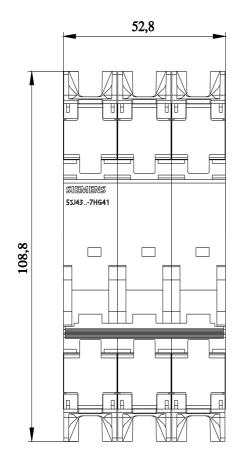
http://www.automation.siemens.com/bilddb/cax_en.aspx?mlfb=5SJ4335-7HG41

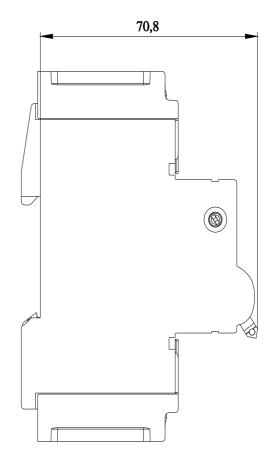
CAx-Online-Generator

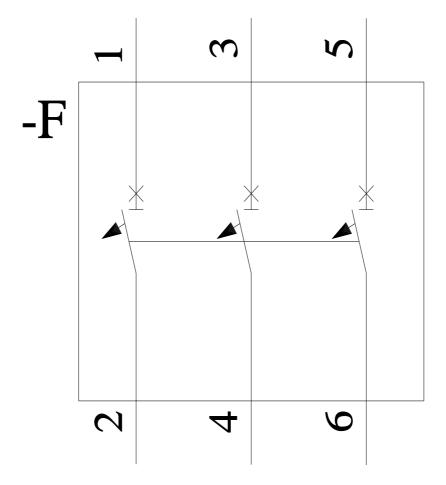
http://www.siemens.com/cax

Tender specifications

http://www.siemens.com/specifications







♂