## **SIEMENS**

Data sheet 5SY5225-6



Circuit breaker Universal current 440 V DC 400 V AC 10kA, 2-pole, B, 25A

Model			
product brand name	SENTRON		
product designation	Miniature circuit breaker		
General technical data			
number of poles	2		
design of pole	2P		
tripping characteristic class	В		
mechanical service life (operating cycles) typical	10 000		
overvoltage category	III		
degree of pollution	3		
Voltage			
type of voltage of the operating voltage	AC/DC		
insulation voltage (Ui)			
<ul> <li>at DC rated value</li> </ul>	250 V		
<ul> <li>with single-phase operation at AC rated value</li> </ul>	440 V		
with multi-phase operation at AC rated value	440 V		
Supply voltage			
supply voltage			
at AC rated value	400 V		
at DC rated value	440 V		
value range of the supply voltage frequency	50/60 Hz		
operating voltage at DC rated value maximum	500 V		
Protection class			
protection class IP	IP20, with connected conductors		
Switching capacity			
switching capacity current			
<ul> <li>at DC according to IEC 60947-2 rated value</li> </ul>	15 kA		
<ul> <li>according to EN 60898 rated value</li> </ul>	10 kA		
energy limitation class	3		
Dissipation			
power loss [W] for rated value of the current at AC in hot operating state per pole	2.4 W		
suitability for operation	universal current		
Product details			
product component			
<ul> <li>combined terminal top</li> </ul>	Yes		
<ul> <li>combined terminal bottom</li> </ul>	Yes		
neutral conductor switching	No		
product feature			
<ul> <li>properties for main switches in accordance with EN</li> </ul>	Yes		

60204-1	
• halogen-free	Yes
• sealable	Yes
• silicon-free	Yes
product extension installable supplementary devices	Yes
Short circuit	
short-circuit current breaking capacity (Icn)	
at DC according to EN 60898-2	10 kA
Connections	
connectable conductor cross-section solid	
minimum	0.75 mm²
maximum	35 mm²
connectable conductor cross-section stranded	33 11111
minimum	0.75 mm²
• maximum	35 mm²
connectable conductor cross-section finely stranded with core	33 11111
end processing  • minimum	0.75 mm²
MWC number as coded connectable conductor cross section.	25 mm²
AWG number as coded connectable conductor cross section	40
• minimum	18
• maximum	4
tightening torque [lbf-in] with screw-type terminals  • minimum	22 lbf·in
maximum	31 lbf·in
tightening torque with screw-type terminals	31 IDI III
minimum	2.5 N·m
maximum	3.5 N·m
position of power supply cord	AC as required, observe DC polarity
Mechanical Design	No as required, observe Bo polarity
height	90 mm
width	36 mm
depth	76 mm
installation depth	70 mm
number of modular width units	2
fastening method	Quick assembly system
mounting position	any
net weight	330 g
Environmental conditions	
influence of the surrounding temperature	max. 95% to 55°C, max. 55% to 70°C, max. 35% to 75°C
standard	IEC / EN 60898-2, UL1077
vibration resistance according to IEC 60068-2-6	±1mm at 5 to 25Hz; 50m/s² at 25 to 150Hz
ambient temperature during operation	
• minimum	-40 °C
• maximum	70 °C
ambient temperature during storage	
• minimum	-40 °C
• maximum	75 °C
number of test cycles for environmental testing according to IEC 60068-2-30	6
General Product Approval	

Confirmation







Miscellaneous



General Product Approval

Declaration of Conformity

Test Certificates

Marine / Shipping





Special Test Certificate





other		Railway		Dangerous Good	Environment
Confirmation	Miscellaneous	Vibration and Shock	Confirmation	Transport Information	Environmental Confirmations

## Further information

Siemens has decided to exit the Russian market (see here).

https://press.siemens.com/global/en/pressrelease/siemens-wind-down-russian-business

## Siemens is working on the renewal of the current EAC certificates.

Please contact your local Siemens office on the status of validity of the EAC certification if you intend to import or offer to supply these products to an EAC relevant market (other than the sanctioned EAEU member states Russia or Belarus).

## Information on the packaging

https://support.industry.siemens.com/cs/ww/en/view/109813875

Information- and Downloadcenter (Catalogs, Brochures,...)

http://www.siemens.com/lowvoltage/catalogs

Industry Mall (Online ordering system)

https://mall.industry.siemens.com/mall/en/en/Catalog/product?mlfb=5SY5225-6

Service&Support (Manuals, Certificates, Characteristics, FAQs,...)

https://support.industry.siemens.com/cs/ww/en/ps/5SY5225-6

https://support.industry.sichichs.com/cs/ww/ch/ps/50-1-5225-0

Image database (product images, 2D dimension drawings, 3D models, device circuit diagrams, ...)

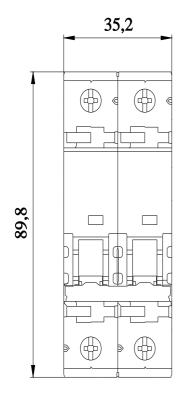
http://www.automation.siemens.com/bilddb/cax\_en.aspx?mlfb=5SY5225-6

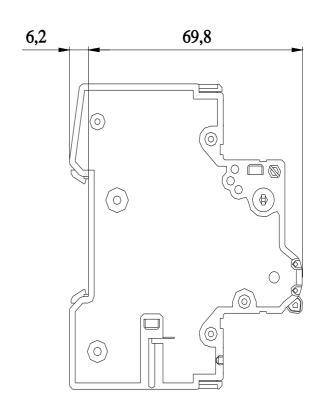
CAx-Online-Generator

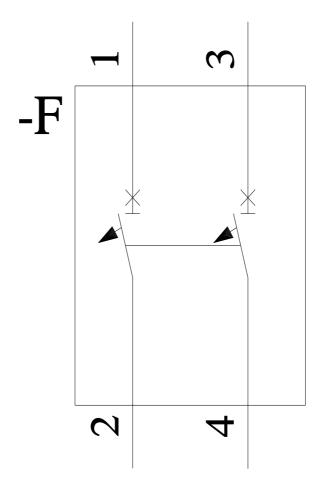
http://www.siemens.com/cax

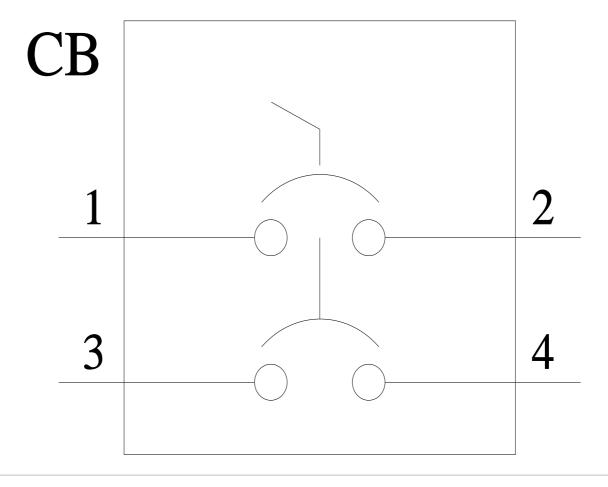
**Tender specifications** 

http://www.siemens.com/specifications









last modified: