## SIEMENS

## Data sheet

## 5SY6408-7



Miniature circuit breaker 400 V 6kA, 4-pole, C, 8A, D=70 mm

Model	
product brand name	SENTRON
product designation	Miniature circuit breaker
General technical data	
number of poles	4
design of pole	4P
tripping characteristic class	С
mechanical service life (operating cycles) typical	10 000
overvoltage category	Ш
degree of pollution	3
Voltage	
type of voltage of the operating voltage	AC
insulation voltage (Ui)	
<ul> <li>with single-phase operation at AC rated value</li> </ul>	440 V
<ul> <li>with multi-phase operation at AC rated value</li> </ul>	440 V
supply voltage with single-phase operation at AC rated value	230 V
Supply voltage	
supply voltage	
at AC rated value	400 V
• at DC rated value	60 V
value range of the supply voltage frequency	50/60 Hz
operating voltage at DC rated value maximum	72 V
Protection class	
protection class IP	IP20, with connected conductors
Switching capacity	
switching capacity current	
<ul> <li>at DC according to IEC 60947-2 rated value</li> </ul>	15 kA
<ul> <li>according to EN 60898 rated value</li> </ul>	6 kA
<ul> <li>according to IEC 60947-2 rated value</li> </ul>	15 kA
energy limitation class	3
Dissipation	
power loss [W] for rated value of the current at AC in hot operating state per pole	0.9 W
suitability for operation	Mechanical engineering / industry
Product details	
product component	
<ul> <li>combined terminal top</li> </ul>	Yes
<ul> <li>combined terminal bottom</li> </ul>	Yes
<ul> <li>neutral conductor switching</li> </ul>	No
product feature	

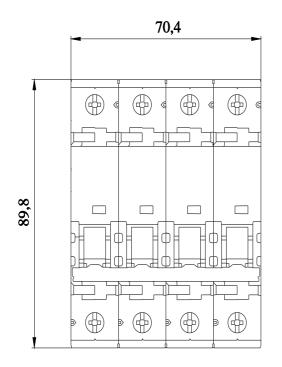
<ul> <li>properties for main switches in accordance with EN 60204-1</li> </ul>	Yes
halogen-free	Yes
• sealable	Yes
• silicon-free	Yes
product extension installable supplementary devices	Yes
Short circuit	
<ul> <li>short-circuit current breaking capacity (Icn)</li> <li>at AC according to UL 1077 and CSA C22.2 No.235</li> </ul>	5 kA
Connections	
connectable conductor cross-section solid	
minimum	0.75 mm <sup>2</sup>
• maximum	35 mm <sup>2</sup>
connectable conductor cross-section stranded	
	0.75 mm²
• minimum	0.75 mm² 35 mm²
maximum	
connectable conductor cross-section finely stranded with core end processing	
• minimum	0.75 mm <sup>2</sup>
• maximum	25 mm²
AWG number as coded connectable conductor cross section	
• minimum	18
• maximum	4
tightening torque [lbf·in] with screw-type terminals	
• minimum	22 lbf·in
• maximum	31 lbf·in
tightening torque with screw-type terminals	
• minimum	2.5 N·m
• maximum	3.5 N·m
position of power supply cord	Any
Mechanical Design	
height	90 mm
width	72 mm
depth	76 mm
installation depth	70 mm
number of modular width units	4
fastening method	Quick assembly system
mounting position	any
net weight	608 g
Environmental conditions	
influence of the surrounding temperature	max. 95% to 55°C, max. 55% to 70°C, max. 35% to 75°C
standard	IEC / EN 60898-1, IEC / EN 60947-2 / UL1077
vibration resistance according to IEC 60068-2-6	±1mm at 5 to 25Hz; 50m/s <sup>2</sup> at 25 to 150Hz
ambient temperature during operation	
• minimum	-25 °C
• maximum	55 °C
ambient temperature during storage	
• minimum	-40 °C
• maximum	75 °C
number of test cycles for environmental testing according to IEC 60068-2-30	6
General Product Approval	

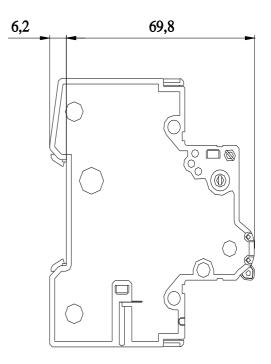
**General Product Approval** 

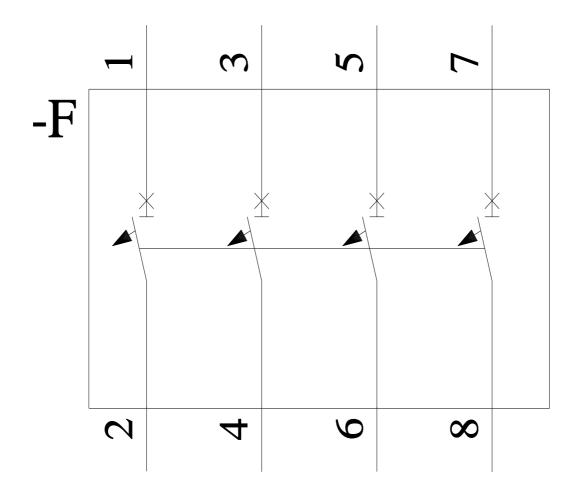
EMC

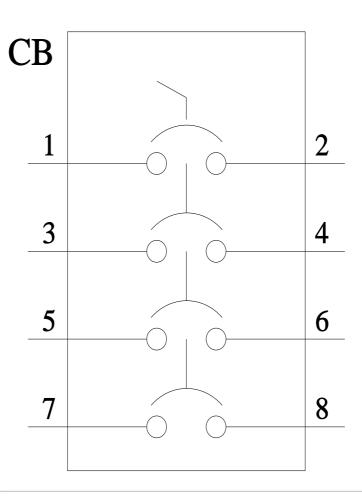
**Declaration of Conformity** 

	EHC	<u>Miscellaneous</u>	RCM	CE EG-Konf.	UK CA
Test Certificates	Marine / Shipping				
<u>Miscellaneous</u>	ABS	BUREAU VERITAS	Hoyd's Register urs	RINA	DNV-GL CHASLCORE
other		Environment			
<u>Miscellaneous</u>	<u>Confirmation</u>	Environmental Con- firmations			
urther information	I to exit the Russian ma				









last modified:

2/7/2023 🖸