## **SIEMENS**

Data sheet 5SY6640-7



Miniature circuit breaker 400 V 6kA, 3+N-pole C, 40A, D=70 mm

Model		
product brand name	SENTRON	
product designation	Miniature circuit breaker	
General technical data		
number of poles	4	
design of pole	3P+N	
tripping characteristic class	C	
mechanical service life (operating cycles) typical	10 000	
overvoltage category	III	
degree of pollution	3	
Voltage		
type of voltage of the operating voltage	AC	
insulation voltage (Ui)		
<ul> <li>with single-phase operation at AC rated value</li> </ul>	440 V	
with multi-phase operation at AC rated value	440 V	
Supply voltage		
supply voltage		
at AC rated value	400 V	
at DC rated value	60 V	
value range of the supply voltage frequency	50/60 Hz	
operating voltage at DC rated value maximum	72 V	
Protection class		
protection class IP	IP20, with connected conductors	
Switching capacity		
switching capacity current		
<ul> <li>at DC according to IEC 60947-2 rated value</li> </ul>	15 kA	
<ul> <li>according to EN 60898 rated value</li> </ul>	6 kA	
according to IEC 60947-2 rated value	10 kA	
energy limitation class	3	
Dissipation		
power loss [W] for rated value of the current at AC in hot operating state per pole	3.5 W	
suitability for operation	Mechanical engineering / industry	
Product details		
product component		
<ul> <li>combined terminal top</li> </ul>	Yes	
<ul> <li>combined terminal bottom</li> </ul>	Yes	
neutral conductor switching	Yes	
product feature		
<ul> <li>properties for main switches in accordance with EN</li> </ul>	Yes	

60204-1	
• halogen-free	Yes
• sealable	Yes
• silicon-free	Yes
product extension installable supplementary devices	Yes
Short circuit	
short-circuit current breaking capacity (Icn)	
at AC according to UL 1077 and CSA C22.2 No.235	5 kA
Connections	
connectable conductor cross-section solid	
minimum	0.75 mm²
maximum	35 mm <sup>2</sup>
connectable conductor cross-section stranded	33 111111
minimum	0.75 mm²
• maximum	35 mm <sup>2</sup>
connectable conductor cross-section finely stranded with core	33 11111
end processing	0.752
• minimum	0.75 mm²
• maximum	25 mm²
AWG number as coded connectable conductor cross section	40
• minimum	18
• maximum	4
tightening torque [lbf·in] with screw-type terminals	00    ( )
• minimum	22 lbf-in
• maximum	31 lbf-in
tightening torque with screw-type terminals	2.5 N·m
• minimum	
maximum  position of power supply cord	3.5 N·m
position of power supply cord  Mechanical Design	Any
	90 mm
height width	72 mm
	76 mm
depth installation depth	70 mm
number of modular width units	4
fastening method	
mounting position	Quick assembly system
net weight	any 625 g
Environmental conditions	020 9
influence of the surrounding temperature	max. 95% to 55°C, max. 55% to 70°C, max. 35% to 75°C
standard	IEC / EN 60898-1, IEC / EN 60947-2 / UL1077
vibration resistance according to IEC 60068-2-6	±1mm at 5 to 25Hz; 50m/s² at 25 to 150Hz
ambient temperature during operation	2111111 at 0 to 20112, 0011110 at 20 to 100112
minimum	-25 °C
• maximum	55 °C
ambient temperature during storage	
minimum	-40 °C
• maximum	75 °C
number of test cycles for environmental testing according to IEC 60068-2-30	6
General Product Approval	
General Froduct Approval	

Confirmation









Miscellaneous

General Product Approval	EMC	Declaration of Conformity	Test Certificates
--------------------------	-----	---------------------------	-------------------











**Miscellaneous** 

Marine / Shipping

other











**Miscellaneous** 

other

Environment

Confirmation

Environmental Confirmations

## Further information

Siemens has decided to exit the Russian market (see here).

https://press.siemens.com/global/en/pressrelease/siemens-wind-down-russian-business

Siemens is working on the renewal of the current EAC certificates.

Please contact your local Siemens office on the status of validity of the EAC certification if you intend to import or offer to supply these products to an EAC relevant market (other than the sanctioned EAEU member states Russia or Belarus).

Information on the packaging

https://support.industry.siemens.com/cs/ww/en/view/109813875

Information- and Downloadcenter (Catalogs, Brochures,...)

http://www.siemens.com/lowvoltage/catalogs

Industry Mall (Online ordering system)

https://mall.industry.siemens.com/mall/en/en/Catalog/product?mlfb=5SY6640-7

Service&Support (Manuals, Certificates, Characteristics, FAQs,...)

https://support.industry.siemens.com/cs/ww/en/ps/5SY6640-7

Image database (product images, 2D dimension drawings, 3D models, device circuit diagrams, ...)

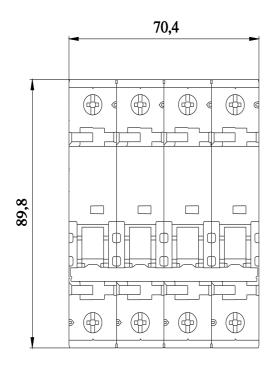
http://www.automation.siemens.com/bilddb/cax\_en.aspx?mlfb=5SY6640-7

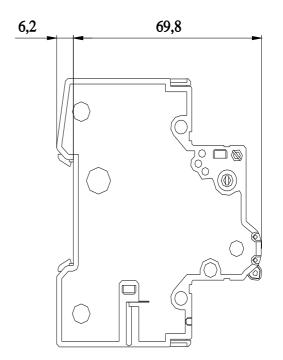
**CAx-Online-Generator** 

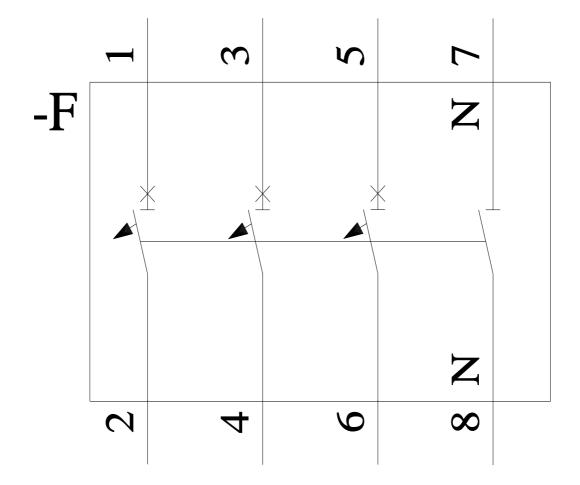
http://www.siemens.com/cax

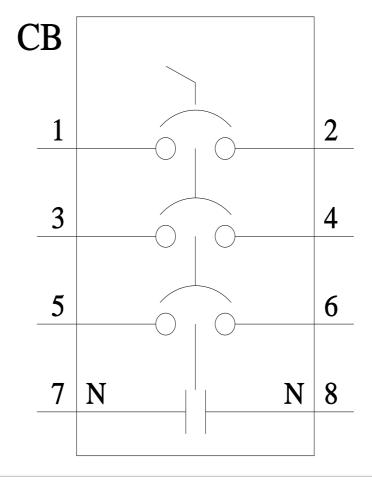
**Tender specifications** 

http://www.siemens.com/specifications









last modified: 2/7/2023 🖸