## SIEMENS

## Data sheet

## 5SY8208-7



Miniature circuit breaker 400 V D=70 mm 25 kA according to EN 60947-2, 2P, C8

Model		
product brand name	SENTRON	
product designation	Miniature circuit breaker	
General technical data		
number of poles	2	
design of pole	2P	
tripping characteristic class	C	
mechanical service life (operating cycles) typical	10 000	
overvoltage category	Ш	
degree of pollution	3	
Voltage		
type of voltage of the operating voltage	AC	
insulation voltage (Ui)		
<ul> <li>with single-phase operation at AC rated value</li> </ul>	440 V	
<ul> <li>with multi-phase operation at AC rated value</li> </ul>	440 V	
supply voltage with single-phase operation at AC rated value	230 V	
Supply voltage		
supply voltage		
<ul> <li>at AC rated value</li> </ul>	400 V	
at DC rated value	60 V	
value range of the supply voltage frequency	50/60 Hz	
operating voltage at DC rated value maximum	72 V	
Protection class		
protection class IP	IP20, with connected conductors	
Switching capacity		
switching capacity current		
<ul> <li>at DC according to IEC 60947-2 rated value</li> </ul>	15 kA	
<ul> <li>according to IEC 60947-2 rated value</li> </ul>	40 kA	
Dissipation		
power loss [W] for rated value of the current at AC in hot operating state per pole	0.9 W	
suitability for operation	Mechanical engineering / industry	
Product details		
product component		
<ul> <li>combined terminal top</li> </ul>	Yes	
<ul> <li>combined terminal bottom</li> </ul>	Yes	
<ul> <li>neutral conductor switching</li> </ul>	No	
product feature		
<ul> <li>properties for main switches in accordance with EN 60204-1</li> </ul>	Yes	

halogen-free	Yes
• sealable	Yes
silicon-free	Yes
product extension installable supplementary devices	Yes
Short circuit	
short-circuit current breaking capacity (lcn)	
• at AC according to UL 1077 and CSA C22.2 No.235	5 kA
Connections	
connectable conductor cross-section solid	
• minimum	0.75 mm²
• maximum	35 mm <sup>2</sup>
connectable conductor cross-section stranded	
• minimum	0.75 mm²
• maximum	35 mm <sup>2</sup>
connectable conductor cross-section finely stranded with core end processing	
• minimum	0.75 mm²
• maximum	25 mm <sup>2</sup>
AWG number as coded connectable conductor cross section	
• minimum	18
• maximum	4
tightening torque [lbf-in] with screw-type terminals	
• minimum	22 lbf·in
• maximum	31 lbf-in
tightening torque with screw-type terminals	
• minimum	2.5 N·m
• maximum	3.5 N·m
position of power supply cord	Any
Mechanical Design	, u.y
height	90 mm
width	
depth	76 mm
installation depth	70 mm
number of modular width units	2
fastening method	Quick assembly system
mounting position	any
net weight	 307 g
Environmental conditions	507 g
influence of the surrounding temperature	max. 95% to 55°C, max. 55% to 70°C, max. 35% to 75°C
· · ·	IEC / EN 60947-2 / UL1077
standard	
vibration resistance according to IEC 60068-2-6	±1mm at 5 to 25Hz; 50m/s <sup>2</sup> at 25 to 150Hz
ambient temperature during operation	25.00
• minimum	-25 °C
• maximum	55 °C
ambient temperature during storage	
• minimum	-40 °C
maximum number of test cycles for environmental testing according to IEC	75 °C 6
60068-2-30	
General Product Approval	Declaration of Conformity
Confirmation Miscellaneo	
other Environment	
Miscellaneous Confirmation Environmental	

## Further information

Siemens has decided to exit the Russian market (see here).

https://press.siemens.com/global/en/pressrelease/siemens-wind-down-russian-business

Siemens is working on the renewal of the current EAC certificates.

Please contact your local Siemens office on the status of validity of the EAC certification if you intend to import or offer to supply these products to an EAC relevant market (other than the sanctioned EAEU member states Russia or Belarus).

Information on the packaging

https://support.industry.siemens.com/cs/ww/en/view/109813875

Information- and Downloadcenter (Catalogs, Brochures,...)

http://www.siemens.com/lowvoltage/catalogs

Industry Mall (Online ordering system)

https://mall.industry.siemens.com/mall/en/en/Catalog/product?mlfb=5SY8208-7

Service&Support (Manuals, Certificates, Characteristics, FAQs,...)

https://support.industry.siemens.com/cs/ww/en/ps/5SY8208-7

Image database (product images, 2D dimension drawings, 3D models, device circuit diagrams, ...)

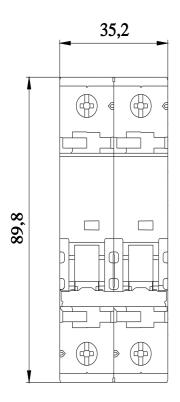
http://www.automation.siemens.com/bilddb/cax\_en.aspx?mlfb=5SY8208-7

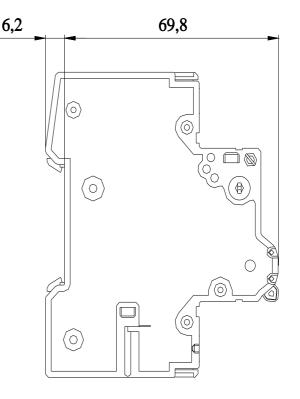
CAx-Online-Generator

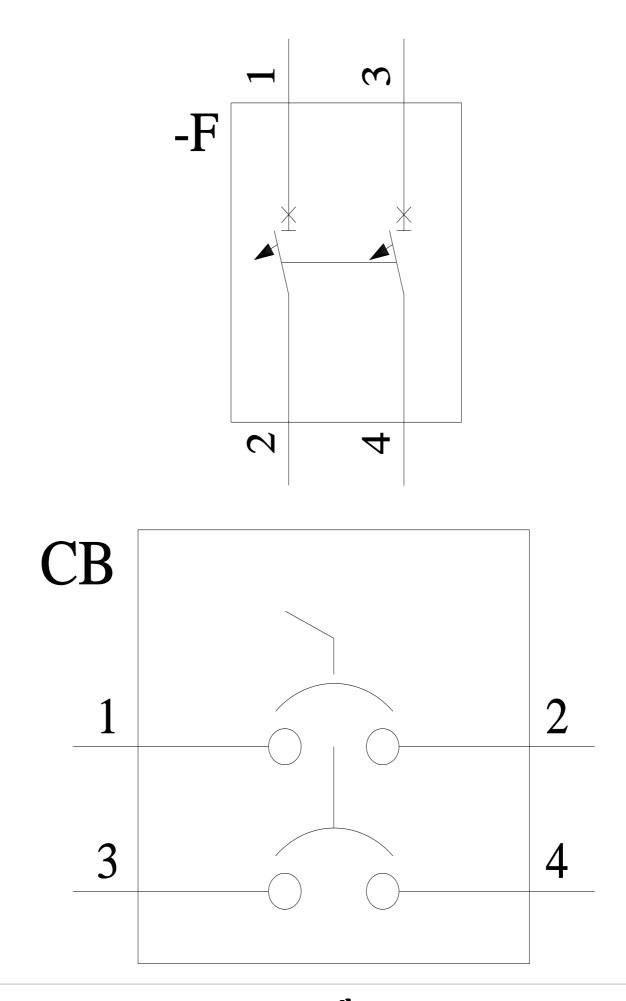
http://www.siemens.com/cax

**Tender specifications** 

http://www.siemens.com/specifications







2/7/2023 🖸

6/20/2023