SIEMENS

Data sheet 5SY8214-7



Miniature circuit breaker 400 V D=70 mm 25 kA according to EN 60947-2, 2P, C0.3

Model		
product brand name	SENTRON	
product designation	Miniature circuit breaker	
General technical data		
number of poles	2	
design of pole	2P	
tripping characteristic class	C	
mechanical service life (operating cycles) typical	10 000	
overvoltage category	III	
degree of pollution	3	
/oltage		
type of voltage of the operating voltage	AC	
insulation voltage (Ui)		
 with single-phase operation at AC rated value 	440 V	
 with multi-phase operation at AC rated value 	440 V	
supply voltage with single-phase operation at AC rated value	230 V	
Supply voltage		
supply voltage		
at AC rated value	400 V	
value range of the supply voltage frequency	50/60 Hz	
Protection class		
protection class IP	IP20, with connected conductors	
Switching capacity		
switching capacity current		
 at DC according to IEC 60947-2 rated value 	15 kA	
according to IEC 60947-2 rated value	70 kA	
Dissipation		
power loss [W] for rated value of the current at AC in hot operating state per pole	0.9 W	
suitability for operation	Mechanical engineering / industry	
Product details		
product component		
 combined terminal top 	Yes	
 combined terminal bottom 	Yes	
neutral conductor switching	No	
product feature		
 properties for main switches in accordance with EN 60204-1 	Yes	
• halogen-free	Yes	
• sealable	Yes	

• silicon-free	Yes		
product extension installable supplementary devices	Yes		
Short circuit			
short-circuit current breaking capacity (Icn)			
at AC according to UL 1077 and CSA C22.2 No.235	5 kA		
Connections			
connectable conductor cross-section solid			
• minimum	0.75 mm²		
maximum	35 mm²		
connectable conductor cross-section stranded			
• minimum	0.75 mm²		
maximum	35 mm²		
connectable conductor cross-section finely stranded with core end processing			
• minimum	0.75 mm²		
maximum	25 mm²		
AWG number as coded connectable conductor cross section			
• minimum	18		
• maximum	4		
tightening torque [lbf-in] with screw-type terminals			
• minimum	22 lbf·in		
maximum	31 lbf-in		
tightening torque with screw-type terminals			
• minimum	2.5 N·m		
• maximum	3.5 N·m		
position of power supply cord	Any		
Mechanical Design	,		
height	90 mm		
width	36 mm		
depth	76 mm		
installation depth	70 mm		
number of modular width units	2		
fastening method	Quick assembly system		
mounting position	any		
net weight	330 g		
Environmental conditions	3		
influence of the surrounding temperature	max. 95% to 55°C, max. 55% to 70°C, max. 35% to 75°C		
standard	IEC / EN 60947-2 / UL1077		
vibration resistance according to IEC 60068-2-6	±1mm at 5 to 25Hz; 50m/s² at 25 to 150Hz		
ambient temperature during operation	,,		
minimum	-25 °C		
maximum	55 °C		
ambient temperature during storage			
• minimum	-40 °C		
maximum	75 °C		
number of test cycles for environmental testing according to IEC 60068-2-30	6		
General Product Approval		Declaration of Conformity	
		•	

Confirmation



Miscellaneous







other Environment

<u>Confirmation</u> <u>Miscellaneous</u>

Environmental Confirmations

Further information

Siemens has decided to exit the Russian market (see here).

https://press.siemens.com/global/en/pressrelease/siemens-wind-down-russian-business

Siemens is working on the renewal of the current EAC certificates.

Please contact your local Siemens office on the status of validity of the EAC certification if you intend to import or offer to supply these products to an EAC relevant market (other than the sanctioned EAEU member states Russia or Belarus).

Information on the packaging

https://support.industry.siemens.com/cs/ww/en/view/109813875

Information- and Downloadcenter (Catalogs, Brochures,...)

http://www.siemens.com/lowvoltage/catalogs

Industry Mall (Online ordering system)

https://mall.industry.siemens.com/mall/en/en/Catalog/product?mlfb=5SY8214-7

Service&Support (Manuals, Certificates, Characteristics, FAQs,...)

https://support.industry.siemens.com/cs/ww/en/ps/5SY8214-7

Image database (product images, 2D dimension drawings, 3D models, device circuit diagrams, ...)

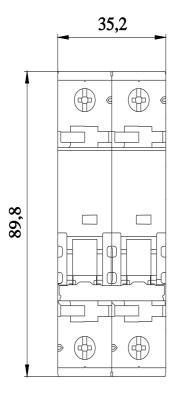
http://www.automation.siemens.com/bilddb/cax_en.aspx?mlfb=5SY8214-7

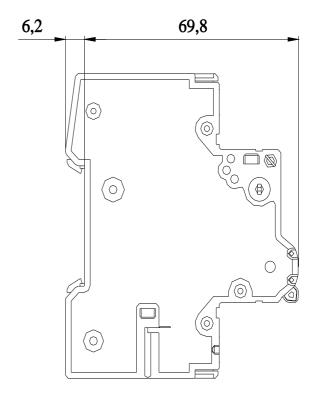
CAx-Online-Generator

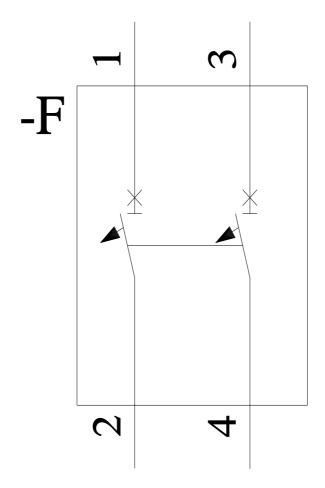
http://www.siemens.com/cax

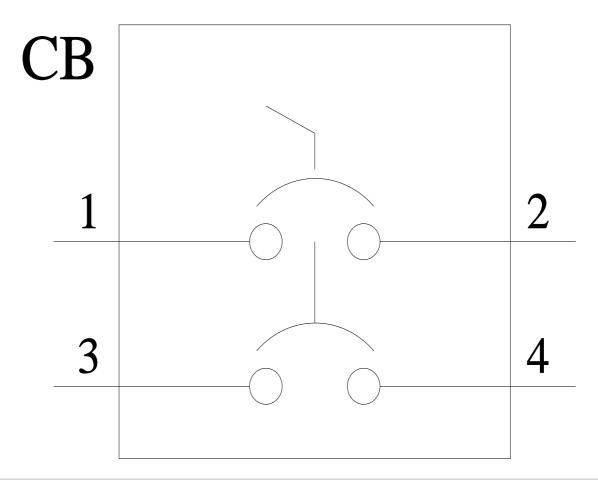
Tender specifications

http://www.siemens.com/specifications









last modified: 2/7/2023 🖸