## **SIEMENS**

Data sheet 5SY8505-8



Miniature circuit breaker 230 V D=70 mm 25 kA according to EN 60947-2, 1P+N, D0.5  $\,$ 

Model		
product brand name	SENTRON	
product designation	Miniature circuit breaker	
General technical data		
number of poles	2	
design of pole	1P+N	
tripping characteristic class	D	
mechanical service life (operating cycles) typical	10 000	
overvoltage category	III	
degree of pollution	3	
Voltage		
type of voltage of the operating voltage	AC	
insulation voltage (Ui)		
<ul> <li>with single-phase operation at AC rated value</li> </ul>	250 V	
supply voltage with single-phase operation at AC rated value	230 V	
Supply voltage		
supply voltage		
at AC rated value	230 V	
value range of the supply voltage frequency	50/60 Hz	
Protection class		
protection class IP	IP20, with connected conductors	
Switching capacity		
switching capacity current		
<ul> <li>at DC according to IEC 60947-2 rated value</li> </ul>	15 kA	
<ul> <li>according to IEC 60947-2 rated value</li> </ul>	70 kA	
Dissipation		
power loss [W] for rated value of the current at AC in hot operating state per pole	0.8 W	
suitability for operation	Mechanical engineering / industry	
Product details		
product component		
<ul> <li>combined terminal top</li> </ul>	Yes	
<ul> <li>combined terminal bottom</li> </ul>	Yes	
<ul> <li>neutral conductor switching</li> </ul>	Yes	
product feature		
	Yes	
product feature  • properties for main switches in accordance with EN	Yes	
product feature  • properties for main switches in accordance with EN 60204-1		

product extension installable supplementary devices	Yes			
Short circuit	100			
short-circuit current breaking capacity (Icn)				
at AC according to UL 1077 and CSA C22.2 No.235	5 kA			
Connections	0.10.1			
connectable conductor cross-section solid				
minimum	0.75 mm²			
maximum	35 mm <sup>2</sup>			
connectable conductor cross-section stranded	00 111111			
minimum	0.75 mm <sup>2</sup>			
maximum	35 mm²			
connectable conductor cross-section finely stranded with core end processing				
• minimum	0.75 mm <sup>2</sup>			
• maximum	25 mm²			
AWG number as coded connectable conductor cross section				
• minimum	18	18		
• maximum	4			
tightening torque [lbf·in] with screw-type terminals				
• minimum	22 lbf·in			
maximum	31 lbf·in			
tightening torque with screw-type terminals				
• minimum	2.5 N·m			
maximum	3.5 N·m			
position of power supply cord	Any			
Mechanical Design				
height	90 mm			
width	36 mm			
depth	76 mm			
installation depth	70 mm			
number of modular width units	2			
fastening method	Quick assembly system			
mounting position	any			
net weight	323 g			
Environmental conditions	0.50/ 4. 5500			
influence of the surrounding temperature	max. 95% to 55°C, max. 55% to 70°C, max. 35% to 75°C			
standard	IEC / EN 60947-2 / UL1077			
vibration resistance according to IEC 60068-2-6	±1mm at 5 to 25Hz; 50m/s² at 25 to 150Hz			
ambient temperature during operation	25 °C			
• minimum	-25 °C 55 °C			
maximum  ambient temperature during storage	55 C			
ambient temperature during storage	-40 °C			
maximum	-40 °C 75 °C			
number of test cycles for environmental testing according to IEC 60068-2-30	6			
General Product Approval		Declaration of Conformity		

Confirmation



Miscellaneous







other Environment

<u>Miscellaneous</u> <u>Confirmation</u> <u>Environmental Confirmations</u>

Further information

Siemens has decided to exit the Russian market (see here).

https://press.siemens.com/global/en/pressrelease/siemens-wind-down-russian-business

Siemens is working on the renewal of the current EAC certificates.

Please contact your local Siemens office on the status of validity of the EAC certification if you intend to import or offer to supply these products to an EAC relevant market (other than the sanctioned EAEU member states Russia or Belarus).

Information on the packaging

https://support.industry.siemens.com/cs/ww/en/view/109813875

Information- and Downloadcenter (Catalogs, Brochures,...)

http://www.siemens.com/lowvoltage/catalogs

Industry Mall (Online ordering system)

https://mall.industry.siemens.com/mall/en/en/Catalog/product?mlfb=5SY8505-8

Service&Support (Manuals, Certificates, Characteristics, FAQs,...)

https://support.industry.siemens.com/cs/ww/en/ps/5SY8505-8

Image database (product images, 2D dimension drawings, 3D models, device circuit diagrams, ...)

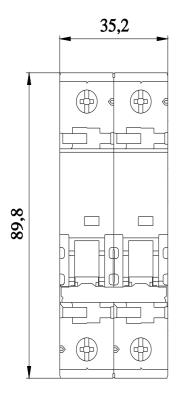
http://www.automation.siemens.com/bilddb/cax\_en.aspx?mlfb=5SY8505-8

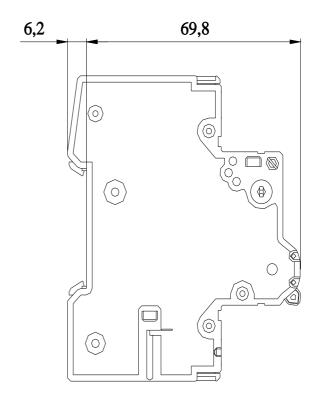
**CAx-Online-Generator** 

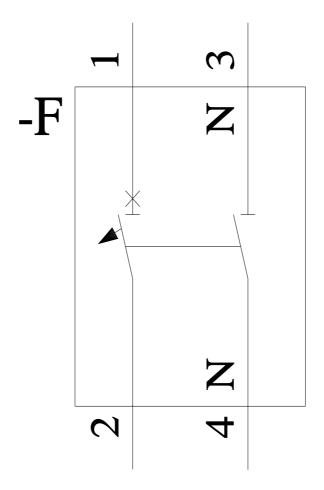
http://www.siemens.com/cax

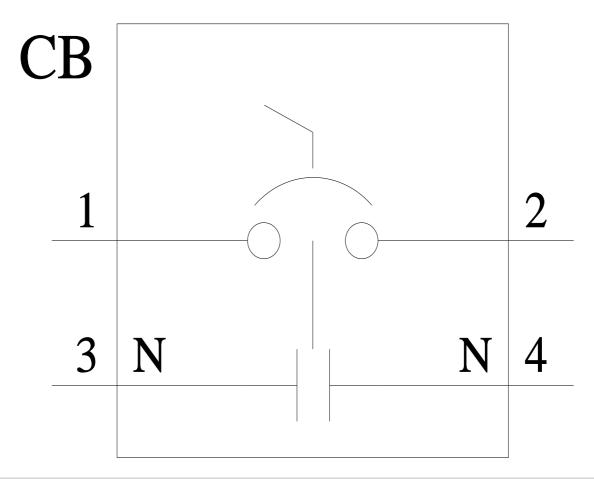
**Tender specifications** 

http://www.siemens.com/specifications









last modified: 2/7/2023 🖸