## **SIEMENS**

Data sheet 5SY8514-7



Miniature circuit breaker 230 V D=70 mm 25 kA according to EN 60947-2, 1P+N,  $\rm C0.3$ 

Model		
product brand name	SENTRON	
product designation	Miniature circuit breaker	
General technical data		
number of poles	2	
design of pole	1P+N	
tripping characteristic class	С	
mechanical service life (operating cycles) typical	10 000	
overvoltage category	III	
degree of pollution	3	
Voltage		
type of voltage of the operating voltage	AC	
insulation voltage (Ui)		
<ul> <li>with single-phase operation at AC rated value</li> </ul>	250 V	
supply voltage with single-phase operation at AC rated value	230 V	
Supply voltage		
supply voltage		
at AC rated value	230 V	
value range of the supply voltage frequency	50/60 Hz	
Protection class		
protection class IP	IP20, with connected conductors	
Switching capacity		
switching capacity current		
<ul> <li>at DC according to IEC 60947-2 rated value</li> </ul>	15 kA	
<ul> <li>according to IEC 60947-2 rated value</li> </ul>	70 kA	
Dissipation		
power loss [W] for rated value of the current at AC in hot operating state per pole	0.9 W	
suitability for operation	Mechanical engineering / industry	
Product details		
product component		
	Yes	
<ul> <li>combined terminal top</li> </ul>	res	
<ul><li>combined terminal top</li><li>combined terminal bottom</li></ul>	Yes	
·		
• combined terminal bottom	Yes	
combined terminal bottom     neutral conductor switching	Yes	
combined terminal bottom     neutral conductor switching  product feature     properties for main switches in accordance with EN	Yes Yes	
combined terminal bottom     neutral conductor switching  product feature     properties for main switches in accordance with EN 60204-1	Yes Yes	

product extension installable supplementary devices	Yes		
Short circuit	100		
short-circuit current breaking capacity (Icn)			
at AC according to UL 1077 and CSA C22.2 No.235	5 kA		
Connections	O NO C		
connectable conductor cross-section solid			
minimum	0.75 mm <sup>2</sup>		
maximum	35 mm²		
connectable conductor cross-section stranded	00 111111		
minimum	0.75 mm²		
maximum	35 mm²		
connectable conductor cross-section finely stranded with core end processing			
• minimum	0.75 mm <sup>2</sup>		
• maximum	25 mm²		
AWG number as coded connectable conductor cross section			
• minimum	18		
• maximum	4		
tightening torque [lbf-in] with screw-type terminals			
• minimum	22 lbf·in		
• maximum	31 lbf·in		
tightening torque with screw-type terminals			
• minimum	2.5 N·m		
maximum	3.5 N·m		
position of power supply cord	Any		
Mechanical Design			
height	90 mm		
width	36 mm		
depth	76 mm		
installation depth	70 mm		
number of modular width units	2		
fastening method	Quick assembly system		
mounting position	any		
net weight	326 g		
Environmental conditions	050/ to 5500	7000 050/ 4- 7500	
influence of the surrounding temperature	max. 95% to 55°C, max. 55% to 70°C, max. 35% to 75°C		
standard	IEC / EN 60947-2 / UL1077		
vibration resistance according to IEC 60068-2-6	±1mm at 5 to 25Hz; 50m/s² at 25 to 150Hz		
ambient temperature during operation	25 °C		
• minimum	-25 °C		
maximum  ambient temperature during storage	55 °C		
ambient temperature during storage	-40 °C		
maximum	-40 °C 75 °C		
number of test cycles for environmental testing according to IEC 60068-2-30	6		
General Product Approval		Declaration of Conformity	

Confirmation



Miscellaneous







other Environment

<u>Miscellaneous</u> <u>Confirmation</u> <u>Environmental Confirmations</u>

Siemens has decided to exit the Russian market (see here).

https://press.siemens.com/global/en/pressrelease/siemens-wind-down-russian-business

Siemens is working on the renewal of the current EAC certificates.

Please contact your local Siemens office on the status of validity of the EAC certification if you intend to import or offer to supply these products to an EAC relevant market (other than the sanctioned EAEU member states Russia or Belarus).

Information on the packaging

https://support.industry.siemens.com/cs/ww/en/view/109813875

Information- and Downloadcenter (Catalogs, Brochures,...)

http://www.siemens.com/lowvoltage/catalogs

Industry Mall (Online ordering system)

https://mall.industry.siemens.com/mall/en/en/Catalog/product?mlfb=5SY8514-7

Service&Support (Manuals, Certificates, Characteristics, FAQs,...)

https://support.industry.siemens.com/cs/ww/en/ps/5SY8514-7

 $Image\ database\ (product\ images,\ 2D\ dimension\ drawings,\ 3D\ models,\ device\ circuit\ diagrams,\ ...)$ 

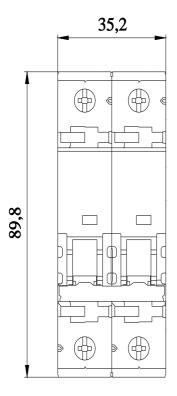
http://www.automation.siemens.com/bilddb/cax\_en.aspx?mlfb=5SY8514-7

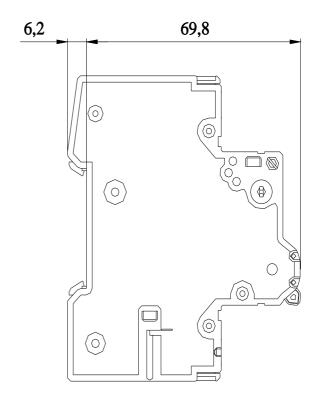
**CAx-Online-Generator** 

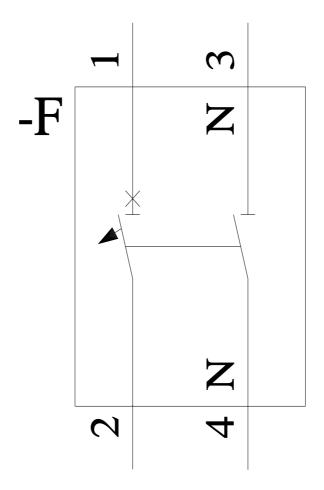
http://www.siemens.com/cax

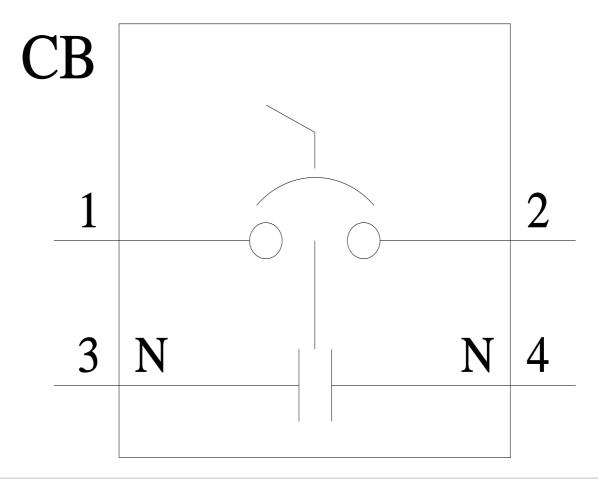
**Tender specifications** 

http://www.siemens.com/specifications









5SY85147 Page 4/5

last modified:

2/7/2023