

Cree® XLamp® CXA2011 LED



PRODUCT DESCRIPTION

The Cree XLamp CXA2011 LED lighting-class reliability brings and performance to easy-to-use LED arrays. The XLamp CXA2011 expands Cree's lighting-class leadership to multi-die, high-flux arrays. With XLamp lighting-class reliability, a wide viewing angle, uniform light output, and industryleading chromaticity binning in a 16-mm diameter optical source, the XLamp CXA2011 LED continues Cree's history of segment-focused product innovation in LEDs for lighting applications.

The XLamp CXA2011 LED brings high performance and a smooth look to a wide range of lighting applications, including downlighting, recessed fixtures, can lights and retrofit bulbs.

FEATURES

- Available in ANSI white bins as well as 4-step and 2-step EasyWhite bins at 2,700K, 3,000K, 3,500K, 4,000K and 5000K CCT
- 90 minimum CRI available in 2700K and 3000K CCT
- Forward Voltage: 40 V
- 85 °C binning and characterization
- NEMA SSL-3 2011 standard flux bins
- Max drive current: 1000 mA
- 120° viewing angle, uniform chromaticity profile
- Top-side solder connections
- Thermocouple attach point
- Screw down attachment
- RoHS and REACH-compliant
- Unlimited shelf life at
 ≤ 30°C/85% RH

TABLE OF CONTENTS

Characteristics 2
Flux Characteristics, Standard Order
Codes and Bins 2
Flux Characteristics, Standard Order
Codes and Bins, 90 CRI 3
Relative Spectral Power
Distribution 4
Relative Luminous Flux vs. Junction
Temperature 4
Electrical Characteristics5
Relative Luminous Flux vs. Current 5
Relative Chromaticity vs. Current and
Temperature 6
Typical Spatial Distribution 7
Performance Groups -
Brightness 7
Performance Groups -
Chromaticity 8
Cree EasyWhite Bins Plotted on the
1931 CIE Color Space 9
Bin and Order Code Formats10
Cree ANSI White Bins Plotted on the
1931 CIE Color Space10
Notes11
Mechanical Dimensions11
Packaging12



CHARACTERISTICS

Characteristics	Unit	Minimum	Typical	Maximum
Effective thermal resistance, junction to case	°C/W		0.4	
Viewing angle (FWHM)	degrees		120	
ESD classification (HBM per Mil-Std-883D)			Class 2	
DC forward current	mA			1,000
Reverse current	mA			0.1
Forward voltage (@ 270 mA, 85 °C)	V		40	48
LED junction temperature	°C			150
Temperature coefficient of voltage	mV/°C		-35	

FLUX CHARACTERISTICS, STANDARD ORDER CODES AND BINS (I_F=270 MA, T₁=85 °C)

The following tables provide order codes for XLamp CXA2011 LEDs. For a complete description of the order code nomenclature, please reference Bin and Order Code Formats (p. 10).

Color CCT			er Codes ous Flux @ , 85 ° C	2.	2-Step Order Code		4-Step Order Code	
	Range	Group	Flux (lm)	Chromaticity Region		Chromaticity Region		
	5000K	H0	900	50H	CXA2011-0000-000P00H050H	50F	CXA2011-0000-000P00H050F	
	SUUUK	J0	1040	SUH	CXA2011-0000-000P00J050H	SUF	CXA2011-0000-000P00J050F	
	4000K	G0 780	40H	CXA2011-0000-000P00G040H	40F	CXA2011-0000-000P00G040F		
	4000K	H0	900	4011	CXA2011-0000-000P00H040H	701	CXA2011-0000-000P00H040F	
EasyWhite	3500K	G0	780	35H	CXA2011-0000-000P00G035H	35F	CXA2011-0000-000P00G035F	
Lasywille	3500K	H0	900	3311	CXA2011-0000-000P00H035H	331	CXA2011-0000-000P00H035F	
	3000K	G0	780	30H	CXA2011-0000-000P00G030H	30F	CXA2011-0000-000P00G030F	
3000K	Н0	900	3011	CXA2011-0000-000P00H030H	301	CXA2011-0000-000P00H030F		
	2700K	F0	680	27H	CXA2011-0000-000P00F027H	27F	CXA2011-0000-000P00F027F	
	2700K	G0	780	2/11	CXA2011-0000-000P00G027H	2/Г	CXA2011-0000-000P00G027F	

Notes:

- Cree maintains a tolerance of $\pm 7\%$ on flux and power measurements, ± 0.005 on chromaticity (CCx, CCy) measurements and a tolerance of ± 2 on CRI measurements.
- Minimum CRI for chromaticity kits 27F, 27H, 30F, 30H, 0E8, 0E7 is 80.
- Minimum CRI for chromaticity kit 35F, 35H, 0E6 is 77 and typical CRI is 80.
- Minimum CRI for chromaticity kits 40F, 40H, 50F, 50H, 0E5, 0E3 is 70 and typical CRI is 75.



Color	CCT Range	(0.7/0 m/s)		Chromaticity Regions	Order Code	
		Group	Flux (lm)			
	5000K	H0	900	240 280 200 200	CXA2011-0000-000P00H00E3	
	3000K	J0	1040	3A0, 3B0, 3C0, 3D0	CXA2011-0000-000P00J00E3	
	4000K	G0	780	EAO EBO ECO EDO	CXA2011-0000-000P00G00E5	
	4000K	H0	900	5A0, 5B0, 5C0, 5D0	CXA2011-0000-000P00H00E5	
ANSI White	SI White 3500K	G0	780	6A0, 6B0, 6C0, 6D0	CXA2011-0000-000P00G00E6	
ANSI WIIILE	3500K	H0	900	6AU, 6BU, 6CU, 6DU	CXA2011-0000-000P00H00E6	
	3000K	G0	780	740 780 700 700	CXA2011-0000-000P00G00E7	
	3000K	H0	900	7A0, 7B0, 7C0, 7D0	CXA2011-0000-000P00H00E7	
	27001/	F0	680	040 000 000 000	CXA2011-0000-000P00F00E8	
	2700K	G0	780	8A0, 8B0, 8C0, 8D0	CXA2011-0000-000P00G00E8	

Notes:

- Cree maintains a tolerance of $\pm 7\%$ on flux and power measurements, ± 0.005 on chromaticity (CCx, CCy) measurements and a tolerance of ± 2 on CRI measurements.
- Minimum CRI for chromaticity kits 27F, 27H, 30F, 30H, 0E8, 0E7 is 80.
- Minimum CRI for chromaticity kit 35F, 35H, 0E6 is 77 and typical CRI is 80.
- Minimum CRI for chromaticity kits 40F, 40H, 50F, 50H, 0E5, 0E3 is 70 and typical CRI is 75.

FLUX CHARACTERISTICS, STANDARD ORDER CODES AND BINS, 90 CRI (I_F=270 MA, T_J=85 °C)

The following tables provide order codes for XLamp CXA2011 90 CRI minimum LEDs. For a complete description of the order code nomenclature, please reference Bin and Order Code Formats (p. 10).

Color	CCT Range	Base Order Codes Min Luminous Flux @ 270 mA, 85 ° C		2.	-Step Order Code	4.	-Step Order Code
	Kange	Group	Flux (lm)	Chromaticity Region		Chromaticity Region	
	7/hite F0 G0	F0	680	2011	CXA2011-0000-000P0UF030H	30F	CXA2011-0000-000P0UF030F
EasyWhite		780	30H	CXA2011-0000-000P0UG030H	301	CXA2011-0000-000P0UG030F	
	2700K	F0	680	27H	CXA2011-0000-000P0UF027H	27F	CXA2011-0000-000P0U0F027F

Color CCT Range		Base Order Codes Min Luminous Flux @ 270 mA, 85 °C		Chromaticity Regions	Order Code	
			Flux (lm)			
	200014	F0 680	7A0, 7B0, 7C0, 7D0	CXA2011-0000-000P0UF00E7		
ANSI White	3000K	G0	780	7AU, 7BU, 7CU, 7DU	CXA2011-0000-000P0UG00E7	
	2700K	F0	680	8A0, 8B0, 8C0, 8D0	CXA2011-0000-000P0UF00E8	

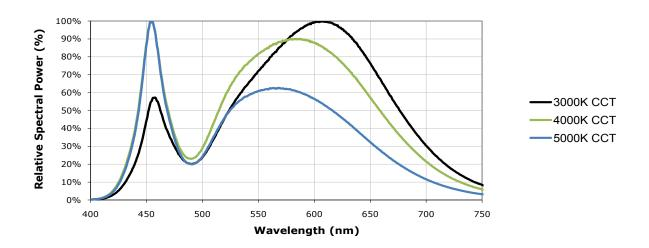
Notes:

- Cree maintains a tolerance of $\pm 7\%$ on flux and power measurements, ± 0.005 on chromaticity (CCx, CCy) measurements and a tolerance of ± 2 on CRI measurements.
- Minimum CRI for chromaticity kits 30H, 30F, 27H, 27F, 0E7, 0E8 is 90.



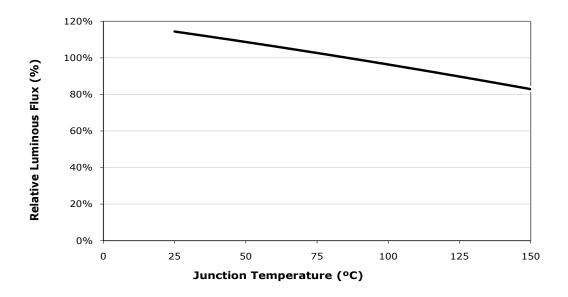
RELATIVE SPECTRAL POWER DISTRIBUTION (I_F=270 MA, T₁=85 °C)

The following graph represents typical spectral emission of standard CRI XLamp CXA2011 LEDs.



RELATIVE LUMINOUS FLUX VS. JUNCTION TEMPERATURE (I_F=270 MA)

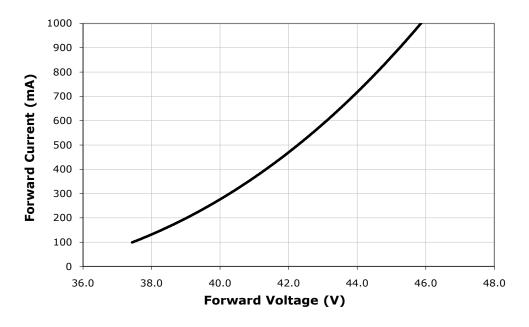
The following graph represents typical performance of the XLamp CXA2011 LED.





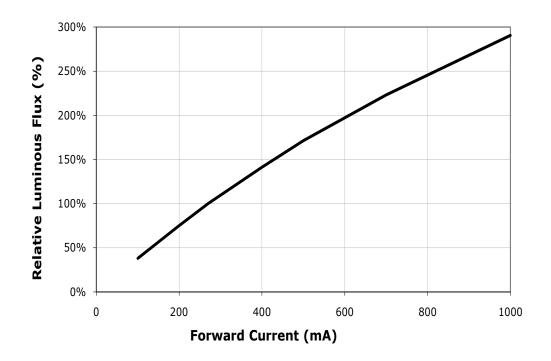
ELECTRICAL CHARACTERISTICS (T,=85 °C)

The following graph represents typical electrical characteristics of the XLamp CXA2011 LED.



RELATIVE LUMINOUS FLUX VS. CURRENT (T,=85 °C)

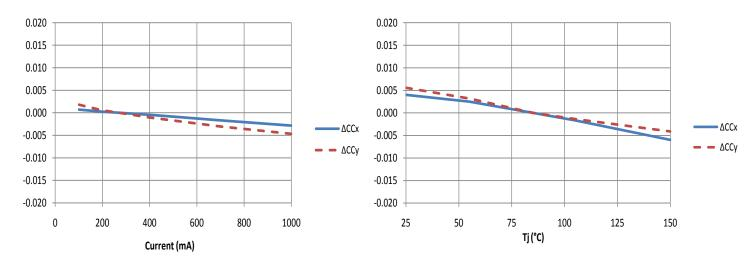
The following graph represents typical performance of the XLamp CXA2011 LED.



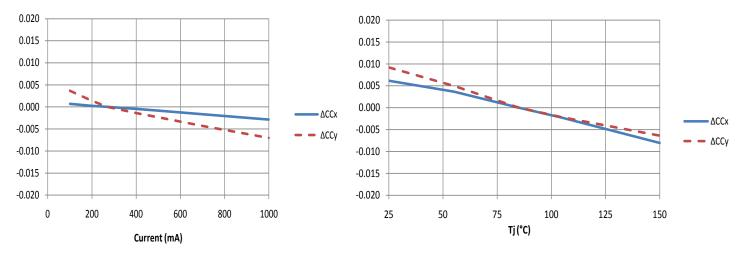


RELATIVE CHROMATICITY VS. CURRENT AND TEMPERATURE

The following graphs represent typical chromaticity vs current and temperature for the standard CRI version of the XLamp CXA2011 at **3000K** CCT.



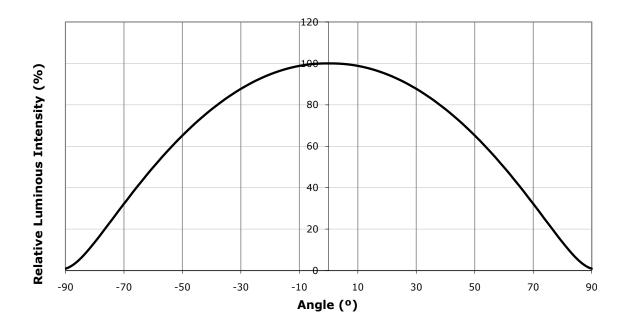
The following graphs represent typical chromaticity vs current and temperature for the XLamp CXA2011 at **5000K** CCT.





TYPICAL SPATIAL DISTRIBUTION

The following graph represents the typical spatial distribution of the XLamp CXA2011 LED.



PERFORMANCE GROUPS - BRIGHTNESS (I_F=270 MA, T₁=85 °C)

XLamp CXA2011 LEDs are tested for luminous flux and placed into one of the following bins.

Group Code	Min. Luminous Flux @ 270 mA, T _j =85 °C	Max. Luminous Flux @ 270 mA, T _j =85 °C
E0	590	680
F0	680	780
G0	780	900
Н0	900	1040
30	1040	1200
K0	1200	1380



PERFORMANCE GROUPS - CHROMATICITY (T₁=85 °C)

XLamp CXA2011 LEDs are tested for chromaticity and placed into one of the regions defined by the following bounding coordinates.

EasyWhite Color Temperatures – 4-Step					
Code	ССТ	х	У		
		0.3407	0.3459		
50F	5000K	0.3415	0.3586		
50F	5000K	0.3499	0.3654		
		0.3484	0.3521		
		0.3744	0.3685		
40F	4000K	0.3782	0.3837		
401	4000K	0.3912	0.3917		
		0.3863	0.3758		
		0.3981	0.3800		
35F	3500K	0.4040	0.3966		
331	3300K	0.4186	0.4037		
		0.4116	0.3865		
		0.4242	0.3919		
30F	3000K	0.4322	0.4096		
301	3000K	0.4449	0.4141		
		0.4359	0.3960		
		0.4475	0.3994		
27F	2700K	0.4573	0.4178		
2/Γ	2700K	0.4695	0.4207		
		0.4586	0.4060		

EasyWhite Color Temperatures – 2-Step					
Code	ССТ	х	У		
		0.3429	0.3507		
50H	5000K	0.3434	0.3571		
300	SUUUK	0.3475	0.3604		
		0.3469	0.3539		
		0.3784	0.3741		
40H	4000K	0.3804	0.3818		
400	4000K	0.3867	0.3857		
		0.3844	0.3778		
	3500K	0.4030	0.3857		
35H		0.4061	0.3941		
3311		0.4132	0.3976		
		0.4099	0.3890		
		0.4291	0.3973		
30H	3000K	0.4333	0.4062		
3011	3000K	0.4395	0.4084		
		0.4351	0.3994		
		0.4528	0.4046		
27H	2700K	0.4578	0.4138		
2/11	2700K	0.4638	0.4152		
		0.4586	0.4060		

ANSI White Bins					
Code	ССТ	Bin Code	x	У	
			.3371	.3490	
		3A0	.3451	.3554	
		SAU	.3440	.3427	
			.3366	.3369	
			.3376	.3616	
	5000K	3B0	.3463	.3687	
			.3451	.3554	
0E3			.3371	.3490	
UE3			.3463	.3687	
			.3551	.3760	
		300	.3533	.3620	
			.3451	.3554	
			.3451	.3554	
		3D0	.3533	.3620	
		300	.3515	.3487	
			.3440	.3427	

	ANSI White Bins						
Code	сст	Bin Code	x	У			
			.3670	.3578			
		5A0	.3702	.3722			
		SAU	.3825	.3798			
			.3783	.3646			
			.3702	.3722			
	400014	5B0	.3736	.3874			
			.3869	.3958			
055			.3825	.3798			
0E5	4000K		.3825	.3798			
		5C0	.3869	.3958			
		300	.4006	.4044			
			.3950	.3875			
			.3783	.3646			
		ED0	.3825	.3798			
		5D0	.3950	.3875			
			.3898	.3716			

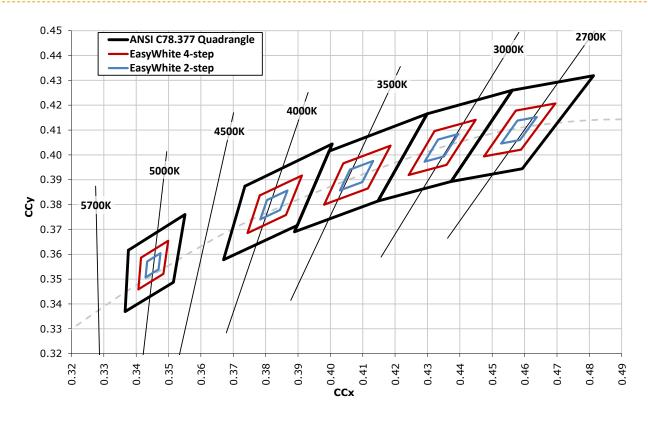
	ANSI White Bins						
Code	ССТ	Bin Code	x	У			
			.3889	.3690			
		6A0	.3941	.3848			
		OAU	.4080	.3916			
			.4017	.3751			
			.3941	.3848			
	3500K	6B0	.3996	.4015			
		6C0	.4146	.4089			
0E6			.4080	.3916			
UEG			.4080	.3916			
			.4146	.4089			
			.4299	.4165			
			.4221	.3984			
			.4017	.3751			
		600	.4080	.3916			
		6D0	.4221	.3984			
			.4147	.3814			



ANSI White Bins							
Code	сст	Bin Code	x	У			
0E7	3000K	7A0	.4147	.3814			
			.4221	.3984			
			.4342	.4028			
			.4259	.3853			
		7B0	.4221	.3984			
			.4299	.4165			
			.4430	.4212			
			.4342	.4028			
		7C0	.4342	.4028			
			.4430	.4212			
			.4562	.4260			
			.4465	.4071			
		7D0	.4259	.3853			
			.4342	.4028			
			.4465	.4071			
			.4373	.3893			

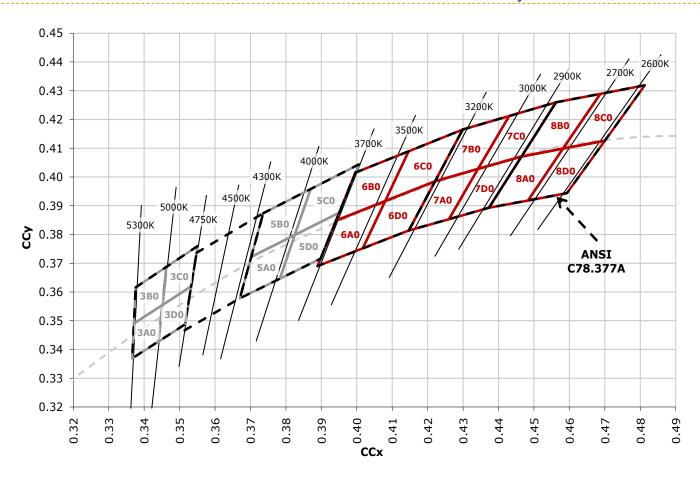
ANSI White Bins						
Code	ССТ	Bin Code	x	У		
0E8	2700K	8A0	.4373	.3893		
			.4465	.4071		
			.4582	.4099		
			.4483	.3919		
		8B0	.4465	.4071		
			.4562	.4260		
			.4687	.4289		
			.4582	.4099		
		8C0	.4582	.4099		
			.4687	.4289		
			.4813	.4319		
			.4700	.4126		
		8D0	.4483	.3919		
			.4582	.4099		
			.4700	.4126		
			.4593	.3944		

CREE EASYWHITE BINS PLOTTED ON THE 1931 CIE COLOR SPACE (T₁=85 °C)



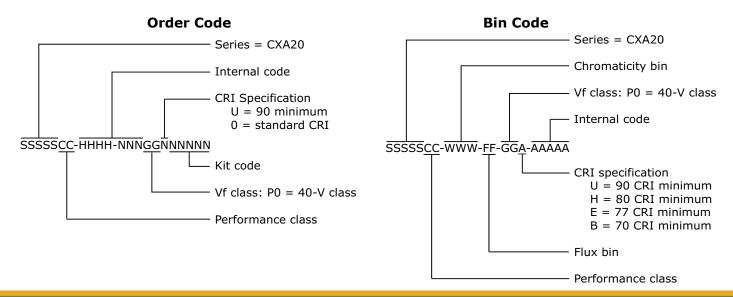


CREE ANSI WHITE BINS PLOTTED ON THE 1931 CIE COLOR SPACE (T,=85 °C)



BIN AND ORDER CODE FORMATS

Bin codes and order codes are configured as follows:





NOTES

Lumen Maintenance Projections

Cree now uses standardized IES LM-80-08 and TM-21-11 methods for collecting long-term data and extrapolating LED lumen maintenance. For information on the specific LM-80 data sets available for this LED, refer to the public LM-80 results document at www.cree.com/products/pdf/LM-80_Results.pdf.

Please read the XLamp Long-Term Lumen Maintenance application note for more details on Cree's lumen maintenance testing and forecasting. Please read the XLamp Thermal Management application note for details on how thermal design, ambient temperature, and drive current affect the LED junction temperature.

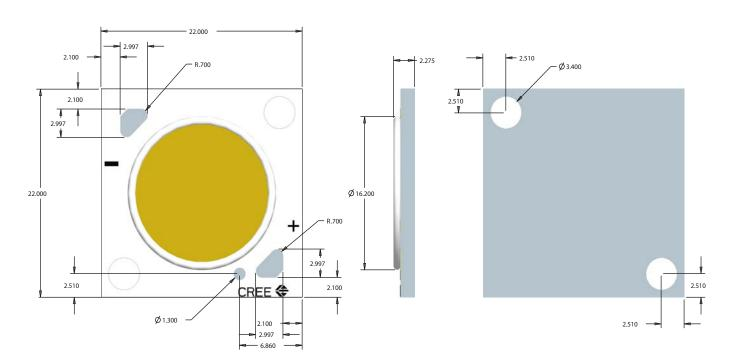
RoHS Compliance

The levels of environmentally sensitive, persistent biologically toxic (PBT), persistent organic pollutants (POP), or otherwise restricted materials in this product are below the maximum concentration values (also referred to as the threshold limits) permitted for such substances, or are used in an exempted application, in accordance with EU Directive 2002/95/EC on the restriction of the use of certain hazardous substances in electrical and electronic equipment (RoHS), as amended through April 21, 2006.

Vision Advisory Claim

Users should be cautioned not to stare at the light of this LED product. The bright light can damage the eye.

MECHANICAL DIMENSIONS



All measurements are $\pm .13$ mm unless otherwise indicated.



PACKAGING

Cree CXA2011 LEDs are packaged in tubes of 20, which are then combined in boxes of 5 tubes, or 100 LEDs. Boxes of 100 LEDs are of the same performance bin.

