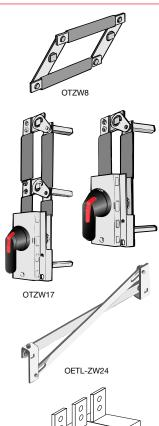
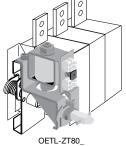
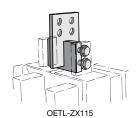


Standard non-fusible accessoriesBase and DIN rail mounted switches











Conversion Mechanisms

Mechanism Type	For use on	Weight	UL/Nema Type	Catalog number	List price
6 or 8 pole mechanisms	OT16-100 OT160 OT200 OT400 – OETL-NF1200	0.33 1.52 1.52 2.42	- - -	OTZW8 OETL-ZK19 OESA-ZW2 OETL-ZW9	
Double throw mechanisms	OT16 - 160	2.20	1, 3R, 12 1, 3R, 12, 4, 4X	OESA-ZW1 OESA-ZW1X	
	OT200	2.20	1, 3R, 12 1, 3R, 12, 4, 4X	OTZW25 OTZW25X	
	OT400 - OETL-NF1200	10.10	1, 3R, 12, 4, 4X	OETL-ZW12	
Bypass mechanisms	OT16-OT100	1.54	1, 3R, 12 1, 3R, 12, 4, 4X	OTZW17 OTZW17X	
	OT200	7.28	1, 3R, 12	OTZW26	
	OT400 - OETL-NF1200	8.81	1, 3R, 12, 4, 4X	OETL-ZW13	
Mechanical interlock mechanisms	OT16-OT100 OT160-200 OT400 – OETL-NF800 OETL-NF1200 – OETL-NF3150	0.33 0.55 1.26 2.64	- - -	OETL-ZW24 OTZW10 OETL-ZW3 OETL-ZW15	

Miscellaneous Accessories & Replacement Parts

Shaft Accessories

Accessory Type	Description	For Use On	Weight	Catalog number	List price
Shaft Adapter	Adapts one end of a 6mm shaft to 12mm (use with shaft extension coupler)	6mm shafts	0.20	OETL-ZK19	
Shaft Extension Coupler	Joins two shafts together for applications where extended length is required	6mm shafts 12mm shafts	0.26 0.26	OESA-ZX167 OETL-ZX95	
Shaft Guide	Fits all pistol grip handles, mounts on the inside of the enclosure door with provided hardware	pistol handles	-	OHZX10	

Busbar Connections

Accessory Type	Description	For Use On	Weight	Catalog number	List price
Busbar Connections	Vertical, back or edgewise mounting ①	OETL-NF1600 - 3150	46.2 31.0	OETL-ZX115 OETL-ZX114	

Locking Accessories

Accessory Type	Description	For Use On	Weight	Catalog number	List price
Cam Attachment	For Kirk Key, Castell, Low & Fletcher and Ronis interlock. For adapting to the interlock system. The interlock is not included.	12mm shafts	0.29	OETL-ZW5	
Electrical Interlock	Closed circuit principle for interlocking the switch movement. When the coil circuit is dead, A-types cannot be operated to O-position and L-types cannot be operated to ON- or OFF-position. Coil voltages 110VAC, 220 VAC, 24VDC, 48VDC, 60VDC, 110VDC, 220VDC, P - 15W U = 0.7 - 1.1 Un (U = coil voltage, Un = nominal voltage)	OETL-NF800 – 3150A	2.42	OETL-ZT80ΑΔ OETL-ZT80LΔ	

 Δ = Coil Voltage

Replacement Parts

Accessory Type	Description	For Use On	Catalog number	List price
Metal collar	Replaces original black knob for locking shaft in place	OT16-200	OTZS2	
Set Screw	Set screw for use with knob or collar	OT16-100	FLSWM5X8AX	
	Set screw for use with knob or collar	OT200	FLSWM5X6X	

 $^{\, \}oplus \,$ Vertical busbar is provided as standard on OETL-NF1600 through OETL-NF3150 switches.