



# integrated drive ILS with stepper motor - 24..48 V - DeviceNet - 5 A

ILS2D852PB1A0

- ! Discontinued on: 15 Jun 2023
- ! To be end-of-service on: 31 Dec 2026

### Main

Range of product	Lexium integrated drive	
Product or component type	Motion integrated drive	
Device short name	ILS	
Motor type	3-phase stepper motor	
Number of motor poles	6	
Network number of phases	Single phase	
[Us] rated supply voltage	24 V 48 V	
network type	DC	
Communication interface	DeviceNet, integrated	
Length	170.6 mm	
Winding type	Medium speed of rotation and medium torque	
Electrical connection	Printed circuit board connector	
Holding brake	Without	
Gear box type	Without	
Nominal speed	180 rpm at 24 V 360 rpm at 48 V	
Nominal torque	4 N.m	
Holding torque	4 N.m	

## Complementary

Transmission rate	125, 250, 500 kbauds	
mounting support	Flange	
Motor flange size	85 mm	
Number of motor stacks	2	
Centring collar diameter	60 mm	
Centring collar depth	2 mm	
Number of mounting holes	4	
Mounting holes diameter	6.5 mm	
Circle diameter of the mounting holes	99 mm	
Feedback type	Index pulse	

Shaft end	Untapped	
Second shaft	Without second shaft end	
Shaft diameter	12 mm	
Shaft length	30 mm	
Supply voltage limits	1855 V	
Current consumption	5000 mA maximum continuous	
Associated fuse rating	16 A	
Commissioning interface	RS485 Modbus TCP (9.6, 19.2 and 38.4 kbauds)	
Input/output type	4 signals (each be used as input or output)	
Voltage state 0 guaranteed	-34.5 V	
Voltage state 1 guaranteed	1530 V	
Discrete input current	10 mA at 24 V for safety input 2 mA at 24 V for 24 V signal interface	
Discrete output voltage	2325 V	
Maximum switching current	100 mA per output 200 mA total	
Protection type	Short circuit of the output voltage Safe torque off Overload of output voltage	
Peak stall torque	4 N.m	
Continuous stall torque	4 N.m	
Speed feedback resolution	20000 points/turn	
Accuracy error	+/- 6 arc min	
Rotor inertia	2.2 kg.cm²	
Maximum mechanical speed	3000 rpm	
Maximum radial force Fr	100 N	
Maximum axial force Fa	170 N (tensile force) 30 N (force pressure)	
Service life in hours	20000 h bearing	
marking	CE	
Type of cooling	Natural convection	
Net weight	3.6 kg	

### **Environment**

Standards	IEC 61800-3, Ed 2	
	EN 50347	
	EN 61800-3:2001, second environment	
	IEC 60072-1	
	EN/IEC 50178	
	EN/IEC 61800-3	
	EN 61800-3 : 2001-02	
Product certifications	UL	
	TÜV	
	cUL	
Ambient air temperature for	4055 °C (with power derating of 2 % per °C)	
operation	040 °C (without derating)	
Permissible ambient air	105 °C power amplifier	
temperature around the device	110 °C motor	

Ambient air temperature for storage	-2570 °C	
Operating altitude	<= 1000 m without derating	
Relative humidity	1585 % without condensation	
Vibration resistance	20 m/s² (f= 10500 Hz) 10 cycles conforming to EN/IEC 60068-2-6	
Shock resistance	150 m/s² 1000 shocks conforming to EN/IEC 60068-2-29	
IP degree of protection	IP41 shaft bushing: conforming to EN/IEC 60034-5	

# **Packing Units**

Unit Type of Package 1	PCE
Number of Units in Package 1	1
Package 1 Height	10.5 cm
Package 1 Width	19.0 cm
Package 1 Length	39.0 cm
Package 1 Weight	4.0 kg

# **Contractual warranty**

Warranty 18 months

# Sustainability Screen Premium\*

**Green Premium**<sup>TM</sup> **label** is Schneider Electric's commitment to delivering products with best-inclass environmental performance. Green Premium promises compliance with the latest regulations, transparency on environmental impacts, as well as circular and low-CO<sub>2</sub> products.

**Guide to assessing product sustainability** is a white paper that clarifies global eco-label standards and how to interpret environmental declarations.

Learn more about Green Premium >

Guide to assess a product's sustainability >





Transparency RoHS/REACh

### Well-being performance



Mercury Free



Rohs Exemption Information

Yes

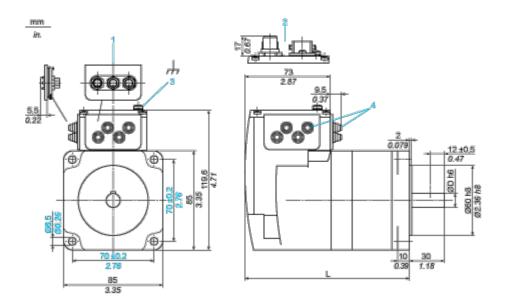
#### **Certifications & Standards**

Reach Regulation	REACh Declaration
Eu Rohs Directive	Pro-active compliance (Product out of EU RoHS legal scope)
China Rohs Regulation	China RoHS declaration
Environmental Disclosure	Product Environmental Profile
Weee	The product must be disposed on European Union markets following specific waste collection and never end up in rubbish bins
Circularity Profile	End of Life Information

#### **Dimensions Drawings**

#### **Integrated Drive without Holding Brake**

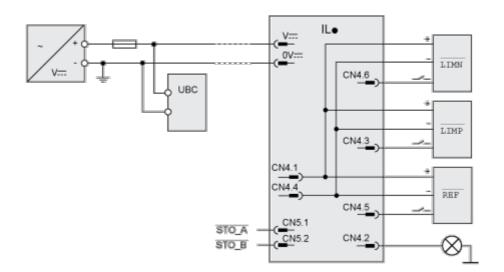
#### **Dimensions**



- 1 Accessories: I/O signal insert with industrial connectors
- 2 Option: industrial connectors
- 3 Earth (ground) terminal
- 4 Accessories: cable entries  $\emptyset = 3 \dots 9 \text{ mm}/0.12 \dots 0.35 \text{ in.}$
- L 170.6 mm/6.72 in.
- D 12 mm/0.47 in.

Connections and Schema

### Connection Example with 4 I/O Signals

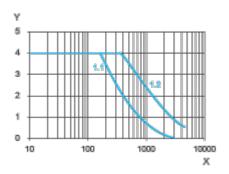


### **Product datasheet**

### ILS2D852PB1A0

#### Performance Curves

### **Torque Characteristics**



- X Speed of rotation in rpm
- Y Torque in Nm
- 1.1 Max. torque at 24 V
- 1.2 Max. torque at 48 V