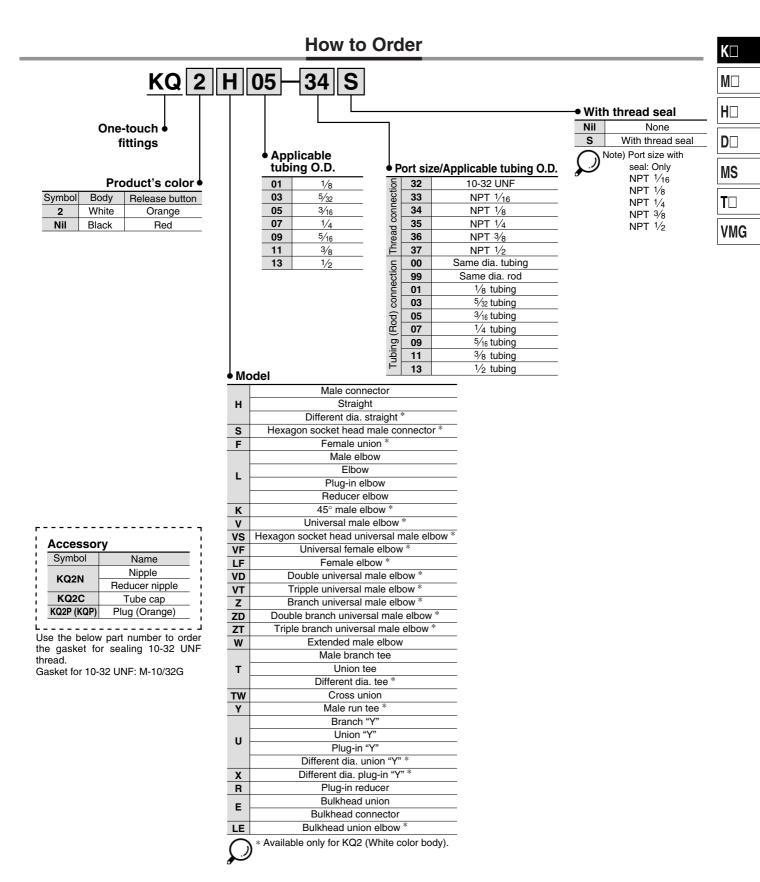
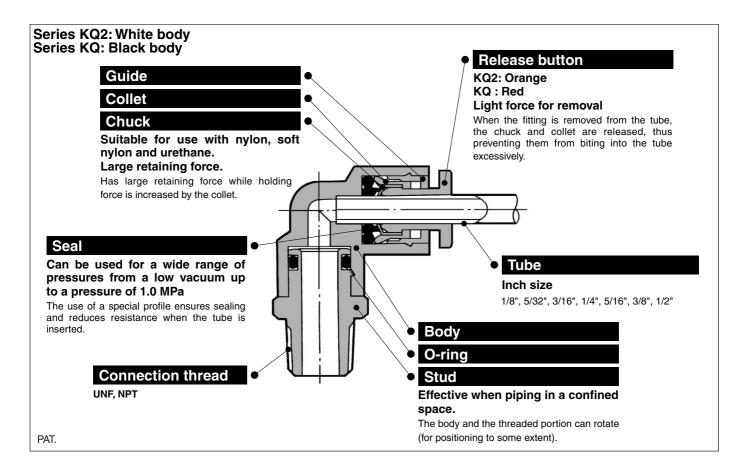
Inch-size One-touch Fittings Series KQ2 Applicable Tubing: Inch Size Connection Thread: UNF, NPT







Product's Color

Series	Body	Release button
Series KQ2	White	Orange
Series KQ	Black	Red

Applicable Tubing

Tubing material	Nylon, Soft nylon, Polyurethane
Tubing O.D. (inch)	ø1/8, ø5/32, ø3/16, ø1/4, ø5/16, ø3/8, ø1/2

Specifications

Fluid		Air/Water Note)			
Maximum operating p	oressure	1.0 MPa			
Operating vacuum pr	essure	–100 kPa			
Proof pressure		3.0 MPa			
Ambient and fluid ter	nperature	-5 to 60°C, Water: 0 to 40°C (No freezing)			
Thread	Mounting section	ANSI/ASMEB1.20.1-1983 (NTP thread) JIS B 0212 2A, Class 2B (UNF thread)			
	Nut section	JIS B 0212 2A, Class 2B (UNF thread)			
Seal (Thread portion)		With thread seal			
Note) Applicable for	apporal industrial wate	r Please consult with SMC if using for other kinds			

Note) Applicable for general industrial water. Please consult with SMC if using for other kinds of fluid.

Also, the surge pressure must be under the maximum operatin g pressure.

Principal Parts Material

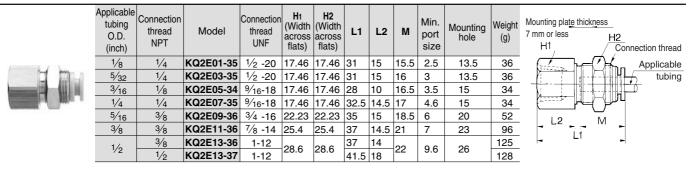
Body	C3604BD, PBT, PP
Stud	C3604BD (Thread portion)
Chuck	Stainless steel 304
Guide	Stainless steel 304, C3604BD, POM
Collet	POM
Release button	POM
Seal, O-ring	NBR
Gasket	Stainless steel 304, NBR

Series KQ2

Reducer elbow KQ2L P. 18 Use to chan 90° in tube f direction from touch fittings size down.	m One-	Use to branch line in the same direction from female thread and in 90° direction.	Different diameter plug-in "Y" KQ2X P. 22 P. 22 Use to four-branch line from One-touch fitting with size down.
Male branch tee	Branch "Y"		Plug-in reducer
KQ2T Use to brand from female both 90° dire	thread in	Use to branch line in the same direction from female thread.	KQ2R P. 22 Use to change size of One-touch fittings.
Union tee	Union "Y"		Bulkhead male elbow
KQ2T Use to conne in both 90° d P. 19	The second se	Use to branch line in the same direction.	KQ2LE P. 22 Ose to connect tubes through a panel, changing by 90° in a tube fetching direction.
Different diameter tee	Different dia. union "	Y"	Tube cap
KQ2T Use to conn with size dou both 90° dire	wn in	Use to branch line with size down in the same direction.	KQ2C P. 23 Use to plug unused tube.
Cross	Plug-in "Y"		Plug /
KQ2TW Use to four-t line.	KQ2U P. 21	Use to branch line in the same direction from One-touch fittings.	KQ2P, KQP P. 23 Use to plug unused One-touch fittings. KQP (Orange) KQ2P (Orange)
_	U		Gasket/10-32 UNF seal on thread
			Part no.: M-10/32G

Material: Stainless steel 304, NBR

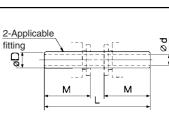
Bulkhead Connector: KQ2E



Nipple: KQ2N

and the second second

	Applicable fitting øD	Model	L	м	ød	Weight (g)
	1⁄8	KQ2N01-99	36	15.5	2.2	0.2
	3⁄16	KQ2N05-99	38	16.5	3.5	0.4
-	1/4	KQ2N07-99	39	17	4.6	1
	3⁄8	KQ2N11-99	49	21	7.5	10
	1/2	KQ2N13-99	51	22	10	15



KΠ

MΠ

ΗD

D

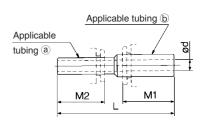
MS

TΠ

VMG

Reducer Nipple: KQ2N

Applicable (in	tubing O.D. ch) b	Model	L	M1	M2	ød	Weight (g)
	5/32	KQ2N01-03	36.5	16	15.5	0.0	0.2
1⁄8	³ ⁄16	KQ2N01-05	37	16.5	15.5	2.2	0.4
5/32	³ ⁄16	KQ2N03-05	37.5	16.5	16	2.5	0.4
9/32	1/4	KQ2N03-07	38	17	10		0.6
3/	1/4	KQ2N05-07	38.5	17	16.5	3.5	0.6
3⁄16	^{5/} 16	KQ2N05-09	41	18.5	10.5	3.5	1
1/4	^{5/} 16	KQ2N07-09	41.5	18.5	17	4.6	1
'/4	3⁄8	KQ2N07-11	45	21	17	4.0	1
5/16	3⁄8	KQ2N09-11	46.5	21	18.5	6	11
916	1/2	KQ2N09-13	47.5	22	10.5	0	22
3⁄8	1/2	KQ2N11-13	50	22	21	7	24

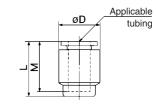


Tube Cap: KQ2C

-

s		ľ	1	
I			1	
٦	e	t	r	

Applicable tubing O.D. (inch)	Model	øD1	L	м	Weight (g)
5/ ₃₂	KQ2C03-00	10.4	17	16	1
1/4	KQ2C07-00	13.2	18	17	2
^{5/} 16	KQ2C09-00	15.2	20.5	18.5	3
3⁄8	KQ2C11-00	17.9	22.5	21	6



Plug: KQ2P, KQP

and the second second

	Applicable fitting size ød (inch)	Model Note)		øD	L	А	Weight (g)
	1/8	KQ2P-01	KQP-01	5	31.5	16	1
1 million	5/ ₃₂	KQ2P-03	KQP-03	6	32	16	1
100	3⁄16	KQ2P-05	KQP-05	6.8	34	17.5	1
	1/4	KQ2P-07	KQP-07	8.5	35	18	1
	5⁄ ₁₆	KQ2P-09	KQP-09	10	39	20.5	2
	3⁄8	KQ2P-11	KQP-11	11.5	43	22	3.5
	1/2	KQ2P-13	KQP-13	15	46	24	5

