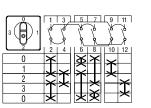
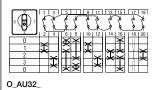


## CamLine Rotary cam switches Ordering details







0\_VA21\_

off		8 10 12	14 16 18 20
1			
2	$\uparrow \uparrow \Box$		$\times$
3	XX		





Black handle and front plate with position indication are included.

Function	Rated current [A]	Catalogue number	List price
For 3 current transfo	ormer circuits, with 0-position, step a	ngle 90°	
Door mounted			
Single pole			
0 - 1 - 2 - 3	10	OMAU31PB	
	25	ONAU31PB	
	40	OL40AU31PB	
2 note or direct meas	surement in 3 phases		
	burement in o phases		
0 - 1 - 2 - 3	25	ONAU32PB	
	40	OL40AU32PB	

DIN-rail mounted		
Single pole		
0 - 1 - 2 - 3	25	ONAU31M

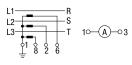
## **Volt-ammeter switches**

Black handle and frontplate with position indication are included.

Function	Rated	Catalogue	List
	current [A]	number	price

Measuring between phases and 3 current transformers with common pole, step angle 90  $^{\circ}$ 

Door mounted		
OFF - 1 - 2 - 3	25	ONVA21PB
	25	ONAV12PB




120-A-010

13

- 5

- 1

- 7



O\_AU31\_

R L1-

T L3-

O\_VA12

S L2------











O\_AV21