# Product data sheet

Specification





socket, Harmony Electromechanical Relays, for RUMF2 RUMF3 relays, 12A, screw connec to rs, separate contact

RUZSF3M

Product availability: Stock - Normally stocked in distribution facility

Price\*: 5.60 USD

#### Main

Range of Product	Harmony Electromechanical Relays
Device short name	RUZ
Product or Component Type	Socket
Product compatibility	Plug-in relay RUM 2 C/O Plug-in relay RUM 3 C/O
Contacts type and composition	3 C/O
[Ith] conventional free air thermal current	16 A
[Ue] rated operational voltage	< 250 V

# Complementary

Shape of pin	Flat
Contact terminal arrangement	Separate
Connections - terminals	Connector, 1 x 0.251 x 2.5 mm² AWG 22AWG 14) flexible with cable end Connector, 2 x 0.252 x 1 mm² AWG 22AWG 17) flexible with cable end Connector, 1 x 0.51 x 2.5 mm² AWG 20AWG 14) solid without cable end Connector, 2 x 0.52 x 1.5 mm² AWG 20AWG 16) solid without cable end
Tightening torque	< 1 N.m M3.5
Fixing mode	By screw (panel) Clip-on (35 mm symmetrical DIN rail)
[Uimp] rated impulse withstand voltage	4 kV
Overvoltage category	III
Pollution degree	3
Sale per indivisible quantity	10
Width	1.4 in (36 mm)
Net Weight	0.209 lb(US) (0.095 kg)

#### **Environment**

IP degree of protection	IP20 conforming to IEC 60529
Standards	IEC 61984
Product Certifications	CSA UL

Price is "List Price" and may be subject to a trade discount – check with your local distributor or retailer for actual price.

marking	CE
Ambient Air Temperature for Storage	-40.0000000000185.00000000000 °F (-4085 °C)
Ambient Air Temperature for Operation	-40.0000000000131.0000000000 °F (-4055 °C)

# Ordering and shipping details

Category	US10CP221128
Discount Schedule	0CP2
GTIN	3389119403252
Returnability	Yes
Country of origin	CN

# **Packing Units**

_	
Unit Type of Package 1	PCE
Number of Units in Package 1	1
Package 1 Height	1.4 in (3.5 cm)
Package 1 Width	3.6 in (9.2 cm)
Package 1 Length	2.5 in (6.3 cm)
Package 1 Weight	3.6 oz (103.0 g)
Unit Type of Package 2	BB1
Number of Units in Package 2	10
Package 2 Height	4.09 in (10.4 cm)
Package 2 Width	4.4 in (11.2 cm)
Package 2 Length	7.4 in (18.7 cm)
Package 2 Weight	2.31 lb(US) (1.05 kg)
Unit Type of Package 3	CAR
Number of Units in Package 3	80
Package 3 Height	11.2 in (28.5 cm)
Package 3 Width	11.8 in (29.9 cm)
Package 3 Length	15.7 in (39.8 cm)
Package 3 Weight	18.5 lb(US) (8.4 kg)

# **Contractual warranty**

Warranty 18 months



**Green Premium**<sup>TM</sup> **label** is Schneider Electric's commitment to delivering products with best-inclass environmental performance. Green Premium promises compliance with the latest regulations, transparency on environmental impacts, as well as circular and low-CO<sub>2</sub> products.

**Guide to assessing product sustainability** is a white paper that clarifies global eco-label standards and how to interpret environmental declarations.

Learn more about Green Premium >

Guide to assess a product's sustainability >





Transparency RoHS/REACh

# Well-being performance



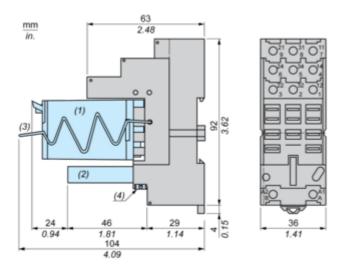
### **Certifications & Standards**

Reach Regulation	REACh Declaration
Eu Rohs Directive	Pro-active compliance (Product out of EU RoHS legal scope) EU RoHS Declaration
China Rohs Regulation	China RoHS declaration
Environmental Disclosure	Product Environmental Profile
Weee	The product must be disposed on European Union markets following specific waste collection and never end up in rubbish bins.
Circularity Profile	No need of specific recycling operations
California Proposition 65	WARNING: This product can expose you to chemicals including: Nickel compounds, which is known to the State of California to cause cancer, and Di-isodecyl phthalate (DIDP), which is known to the State of California to cause birth defects or other reproductive harm. For more information go to www.P65Warnings.ca.gov

## **RUZSF3M**

### **Dimensions Drawings**

#### **Dimensions**



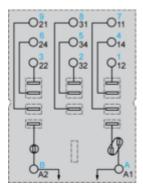
- (1) Relays(2) Protection module
- (3) Maintaining clamp
- (4) 2 bus jumpers

# Product data sheet

## **RUZSF3M**

Connections and Schema

### Wiring Diagram

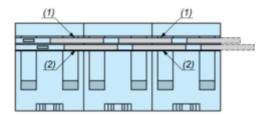


Symbols shown in blue correspond to Nema marking.

### **RUZSF3M**

#### **Bus Jumpers Mounting on Sockets with Separate Contacts**

Example of RUZS2 bus jumper mounting on sockets (view from below)



- (1) 2 bus jumpers (polarity A2)(2) 2 bus jumpers (polarity A1)